
Magisterarbeit

Strategies to Automatically Test Eiffel Programs

Andreas Leitner

Institut für Softwaretechnologie Technische Universität Graz Vorstand: Vertragsprof. Dipl.-Ing. Dr.techn. Franz Wotawa



Begutachter: Vertragsprof. Dipl.-Ing. Dr.techn. Franz Wotawa Betreuer: Roderick Bloem, PhD

Graz, im Dezember 2004

Ich versichere, diese Arbeit selbständig verfasst, andere als die angegebenen Quellen und Hilfsmittel nicht benutzt und mich auch sonst keiner unerlaubter Hilfsmittel bedient zu haben.

Abstract

Semi-automated software testing has become an increasingly popular and effective tool for raising the quality of software. Pre-, postconditions, and invariants describe the semantics of a feature (i.e., method or data member) and can help to decide whether a given test failed or passed [ARM03, Gre04, Ciu04]. Since the decision can be made without further knowledge of the input this opens up the possibility of a fully automated *push button tester*. Implementing such a system reveals both theoretical and practical challenges.

A fully automated tester is likely to run the system under test into unrecoverable states and must at least be able to recover gracefully in order to continue testing. A master/slave mechanism has been implemented to automatically resume testing after a runtime crash.

The tester must be able to satisfy the preconditions of the features under test in order to call them. Automatically satisfying preconditions in Eiffel is a challenging problem, since the contract is in practice never complete. Even if it is, its expression language is both non-functional and undecidable. Using the very simple approach of (almost) random input data yields promising results, but features with strong preconditions are left untested. A more guided approach based on a planning system has been implemented for those cases. From Eiffel source code a planning problem is generated with the goal being the precondition of the feature under test. A planner is used to generate a plan, which is then executed by an Eiffel interpreter. If the goal can be reached, the precondition of the feature under test is satisfied and thus the feature can now be tested, otherwise information from the plan execution is used to augment the planning problem and the planner is asked for a new plan.

Zusammenfassung

Semiautomatisches Testen von Software erfreut sich zunehmender Popularität. Vorbedingungen, Nachbedingungen und Invarianten beschreiben die Semantik eines Eiffel-Features, auch method und data-member genannt, und können daher verwendet werden, um zu entscheiden, ob ein Test versagt oder bestanden hat. Diese Entscheidung kann ohne weitere Kenntnis der Eingabedaten geschehen. Daher kann der Testvorgang vollständig automatisiert werden. Die Entwicklung eines solchen Testsystems erfordert die Überwindung von sowohl theoretischen, als auch praktischen Problemen.

In der Praxis verursacht ein automatisierter Tester, durch die nahezu unkontrollierte Ausführung des zu testenden Systems, oft Abstürze die den Tester nicht vom weiteren Testen abhalten dürfen. Ein Master/Slave Mechanismus wurde entwickelt der den Testvorgang robust gegenüber Laufzeitabstürzen macht.

Um ein Feature zu testen muss zuerst seine Vorbedingung erfüllt werden. Das automatisierte Erfüllen von Vorbedingungen ist ein anspruchsvolles Problem, da in der Praxis die Spezifikation nicht vollständig ist. Die Verwendung von zufälligen Eingabedaten liefert jedoch erstaunlich gute Resultate. Features mit starken Vorbedingungen können in der Regel mit dieser Strategie nicht getestet werden. Für diese Fälle wurde eine komplexere Strategie, basierend auf einem Planungssystem, implementiert. Ausgehend vom Eiffel Quelltext wird ein Planungsproblem generiert, dessen Ziel die Erfüllung der Vorbedingung des zu testenden Features ist. Ein Planungssytem generiert dann einen Plan, der auf einem Eiffel Interpreter ausgeführt wird. Kann das Ziel erreicht werden, ist die Vorbedingung des zu testenden Features erfüllt und das Feature kann getestet werden. Andernfalls wird das Planungsproblem mit Informationen aus der Planausführung erweitert und ein neuer Plan wird erstellt.

Acknowledgements

Diese Magisterarbeit wurde im Jahr 2004 am Institut für Softwaretechnologie an der Technischen Universität Graz, in Zusammenarbeit mit dem Chair of Software Engineering der ETH Zurich, durchgeführt.

Zu allererst möchte ich mich bei meinem Betreuer Dr. Roderick Bloem bedanken, der mir in nicht endenwollender Geduld mit Rat und Tat zur Seite stand. Bei Prof. Dr. Bertrand Meyer und Prof. Dr. Franz Wotawa möchte ich mich für das Zustandekommen dieser Magisterarbeit bedanken.

Für zahlreiche Diskussionen und Vorschläge möchte ich mich bedanken bei: Dipl.-Ing. Barbara Jobstmann, Gunther Laure, Wolfgang Lazian und Prof. Dr. Wolfgang Slany von der TU Graz, bei Dr. Karine Arnout, Dipl.-Ing. Till Bay, Ilinca Ciupa und Vijay D'silva von der ETH Zuerich und bei Xavier Rousselot.

Natürlich möchte ich mich bei meiner Freundin Dott.ssa Ilaria Galli bedanken, die mir in den letzten Monaten, nicht nur mit Ihren hervoragenden Englischkenntnissen beigestanden ist. Auch möechte ich mich bei meiner Familie und meinen Freunden bedanken.

Graz, im Dezember 2004

Andreas Leitner

Contents

1	Intr	oducti	on	10
	1.1	TestSt	udio	10
	1.2	Master	$r/Slave Design \ldots \ldots$	11
	1.3	Rando	m Strategy	13
	1.4	Planni	ng Strategy	14
2	Pre	liminar	ries	16
	2.1	Eiffel .		16
		2.1.1	Eiffel Terminology	16
		2.1.2	Design By Contract	17
		2.1.3	CAT Calls	19
		2.1.4	LINKED_LIST	20
	2.2	Testing	g	21
	2.3	Planni	- ng	21
		2.3.1	Bifrost	22
3	Rel	ated W	Vork and Alternative Approaches	25
Ŭ	3.1		d Work	$\frac{-6}{25}$
	0.1	3.1.1	TestEra	$\frac{-\circ}{25}$
		3.1.2	Korat	$\frac{20}{25}$
	3.2	-	ative Strategies	$\frac{-5}{26}$
	0.2	3.2.1	Genetic Programing	$\frac{1}{26}$
4	Ма	stor /SI	ave Design	30
т	4.1	,	ave Design act Based Testing	3 0
	4.2		udio	31
	т.2	4.2.1	Random Strategy	31
		4.2.2	Limitations	31
	4.3		:/Slave	33
	-	4.3.1	Concept	33
		4.3.2	Interpreter	33
		4.3.3	Oracle	37
		4.3.4	Modification of the Random Strategy	39
	4.4	-	S	40
		4.4.1	Explanation	40
		4.4.2	Results for <i>LINKED_LIST</i>	41

		4.4.3 Results for DS_LINKED_LIST	42
5	Pla	nning Strategy 4	16
	5.1	Motivation	46
	5.2	Bifrost, A Planner	50
	5.3	Manual Problem Creation	51
		5.3.1 Eiffel Source Code	52
			53
			53
	5.4		55
			57
	5.5		59
			59
			60
		5.5.3 Routines	31
			53
		5.5.5 Expressions	53
	5.6	*	64
6	Cor	nclusion and Outlook 6	35
	6.1	Master/Slave Design	35
	6.2	Planning Strategy	35
	6.3	Future Work	66
\mathbf{A}	List	tings 6	67
	A.1	TestStudio Project File for Class LINKED_LIST	67
	A.2	Test Result Summary for Class LINKED_LIST	70
	A.3	Interface of LINKED_LIST	74
	A.4	Source Code of Class COUNTER	84
	A.5	Initial Problem for COUNTER.foo	35
	A.6		94

Bibliography

List of Figures

1.1	Master Slave Concept	12
1.2	Planning Flowchart	14
2.1	Cursor positions of LINKED_LIST	21
2.2	Planning problem and solution as state machines	24
3.1	Population of Individuals	27
3.2	Symbolic representation of an example individual	28
3.3	X-axis: iteration; Y-axis: mean and maximal energy	29
4.1	Sequence Diagrams of old and new TestStudio implementation	34
4.2	GERL UML class diagram	38
4.3	LINKED_LIST test results	41
4.4	DS_LINKED_LIST test results	42
5.1	Plan Generation	52
5.2	Object Model	61
5.3	Eiffel Type Lattice	62

List of Tables

Eiffel to C++ terminology mapping	18
Strong solution for simple extNADL example	23
Interpreter Commands	35
Detailed Test Result Entry For <i>LINKED_LIST.make</i> bug	42
Features of <i>LINKED_LIST</i> that could not be tested	
Strong solution for SIMPLE_LIST	55
Strong solution for second SIMPLE_LIST problem	55
Strong solution for third SIMPLE_LIST problem	56
Strong solution for fourth SIMPLE_LIST problem	59
Expression Conversion	64
Test Result Summary for class LINKED_LIST	70
Test Result Summary for class <i>LINKED_LIST</i>	71
Test Result Summary for class <i>LINKED_LIST</i>	72
Test Result Summary for class <i>LINKED_LIST</i>	73
	Strong solution for simple extNADL example

Listings

2.4	Simple extNADL planning problem	24
4.1	Output of original TestStudio when testing LINKED_LIST	32
4.2	Example Interpreter Session	37
4.3	Log file of Example Interpreter Session	43
4.5	Interpreter Log Entry For LINKED_LIST.make bug	44
4.6	TestStudio Log Entry For LINKED_LIST.make bug	45
5.1	Interfaces of features from $LINKED_LIST$ that have not been tested \ldots .	48
5.7	Problem for SIMPLE_LIST	54
5.8	Second SIMPLE_LIST Problem	56
5.9	Third SIMPLE_LIST Problem	57
5.10	Fourth SIMPLE_LIST Problem	58
A.1	TestStudio Project File For Class <i>LINKED_LIST</i>	67
	Interface of class LINKED_LIST	
A.3	Source code of class COUNTER	84
A.4	Initial problem for COUNTER.foo	85

Chapter 1 Introduction

This chapter presents an overview of the topics covered in this thesis. We explain the concept of contract based testing. TestStudio, an application developed at the ETH Zurich that implements contract based testing, is described. Finally extensions to TestStudio, which have been implemented as part of this thesis, are covered.

With the advent of frameworks such as JUnit [HT03] software testing has become increasingly popular. They automate the process of building and executing test cases. Software equipped with preconditions, postconditions, and invariants can in many cases be used to go one step further: test cases can be automatically derived from the contracts, eliminating the last manual step and making testing fully automatic [Aic01]. Automated test case generation supplements unit testing rather than substituting it. Counter examples found during automated testing can be added to the existing suite of unit tests.

The Eiffel language has built-in support for preconditions, postconditions and invariants, called *Design by Contract*TM. When a client calls a feature (the supplier) it must establish the precondition of the supplier. The supplier then has the duty to establish its own postcondition. The invariant needs to be established by the creation procedure and must then hold at the beginning and the end of (almost) every feature call. In the case of an abnormal feature execution the guilty party can be determined:

- 1. If the precondition is violated the client is to blame.
- 2. If the class invariant is violated before the execution of the routine body the client is to blame.
- 3. If the postcondition is violated the supplier is to blame.
- 4. If the invariant is violated after the execution of the routine body the supplier is to blame.

Steps 3 and can serve as a testing oracle, i.e., determine whether a feature test passed or failed.

1.1 TestStudio

TestStudio is a contract based testing tool developed by Greber [Gre04] and Ciupa [Ciu04] at the ETH Zurich after the proposal [ARM03]. TestStudio implements the idea of contract

based testing. The concepts discussed in this thesis have been implemented as extensions to TestStudio.

TestStudio, as implemented by Greber and Ciupa, is very fragile. Chapter 4 presents the results of testing fundamental data structure classes. Even with such closed world classes, TestStudio will abort execution before gathering any test results at all. This is because every class (automatically) depends on the kernel library, which uses the *external* "C" mechanism.

Eiffel features a foreign language interface which, for example, allows C functions to be called from Eiffel. C functions in general do not validate their arguments and thus may harm the systems state when called with invalid arguments. In some situations they can even render the Eiffel runtime unusable, in which case the only option is the termination of the system's process. Furthermore, the damage may not be immediately detectable and only trigger a fatal error in subsequent feature calls.

Features that destroy the invariant of one or several objects are another reason to quit the testing process. Objects violating their invariant must not be used for further testing, because they can confuse the oracle. Such objects may be used directly or indirectly in subsequent test cases and trigger false positives. In general it is not possible to detect all objects whose invariant is violated, nor can such objects be removed.

Routines such as *EXCEPTIONS.die*, whose purpose is to terminate the current process, obviously also terminate testing and need to be dealt with.

1.2 Master/Slave Design

Testing classes from the *EiffelBase* library revealed that the problems mentioned above can render a one process based tester dead before it produces any output at all. With a one process based tester, the execution of a whole test suite (i.e.: a sequence of individual test cases) is controlled from within the same process that executes the test cases. If for some reason a test case renders the runtime of this process unusable, test cases scheduled after the harmful test case will not be executed. Before the first feature can be tested, objects to serve as arguments need to be created. Termination of the process in this stage will yield not a single test result. To overcome this problem TestStudio has been modified so that testing is split into two processes: a *master* and a *slave*. The goal of the modification is to output results for as many test cases as possible, even in the presence of test cases that harm the runtime. The master process knows what features to test and communicates with the slave process through the standard input/output streams. The slave is a minimal Eiffel interpreter which is able to create objects, execute features and report back to the master.

The reflection facilities from ISE Eiffel are not complete enough to allow building an Eiffel interpreter. At the time of the writing, they only provide value retrieval and assignment for attributes. Routine invocation specifically is not possible. Due to this limitation we implemented a reflection library generator. The Gobo [Bez03] Eiffel parser is used to parse the system under test, then an ERL [Flu04] implementation is generated from the parsed AST.

The slave, mainly consists of the generated reflection library. It is a simple interpreter that listens on the standard input for requests, executes those requests and prints infor-

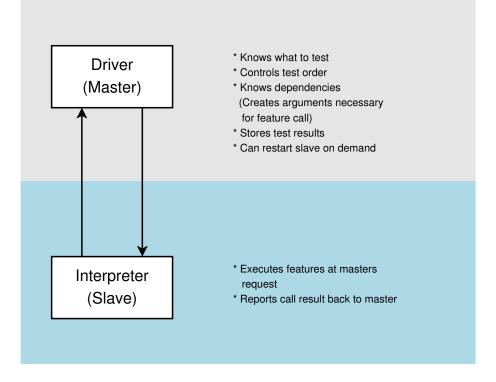


Figure 1.1: Master Slave Concept

mation about the execution to the standard output stream. Exceptions are caught and also reported to the standard output stream.

If a fatal error is detected, the slave terminates. The master starts a new client and continues testing the feature under test. If a feature under test causes a fatal error repeatedly, the master moves on to the next feature under test. The test result information is stored by the master so that a restart of the client does not cause any loss of information.

In order to test a feature, its precondition must be satisfied. In general it is not possible to automatically construct objects which deterministically satisfy a given precondition because of the following two issues:

- In practice, the assertions provided by the programmer rarely form a complete specification. Most source code is written with postconditions that only state changes, leaving the frame problem open ¹.
- Even though it is encouraged to write side effect-free functions, functions are not checked for this property by the compiler.

Nevertheless strategies can be applied to solve the problem of satisfying preconditions for many situations. This thesis discusses two strategies in detail: a random and a guided approach. A third one using genetic programming has been implemented as a proof of

 $^{^{1}}$ [BMR95] defines the frame problem as "the inability to express that a procedure changes only those things it has to, leaving everything else unmodified"

concept. The random approach, first implemented in the one process based tester by Nicole Greber [Gre04], has been re-implemented in the master/slave tester. The guided approach uses a planner.

1.3 Random Strategy

The idea of the random approach is to call the features under test with random arguments. The following steps are taken to test a given feature f of type T:

- 1. Create an object of type T. A random creation procedure of T is selected. Store created object in the object repository.
- 2. Create objects suitable as actual arguments for *f*. Again a random creation procedure is selected. Store created objects in the object repository.
- 3. Select a random object from the repository and invoke a random feature on it (this step is justified below).
- 4. Retrieve conforming objects from the object repository for the target object and all actual arguments. If several objects conform for a given argument or the target object, select one randomly.
- 5. Invoke feature with selected objects.

Several things are worth noting here:

- Steps 1, 2 and 3 are recursive and terminate only stochastically. To invoke a regular feature or creation procedure new arguments may be needed.
- Step 3 may seem superfluous, but it serves the purpose to modify the objects in the repository. This is useful if a given feature is tested repeatedly. Due to step 2 chances are that the feature will be called from different states, thus potentially changing the code path taken by the feature and in turn increasing test coverage.

A side effect of calling a certain feature under test is that other features (and creation procedures) might be called. Those might not even be selected for testing by the user. But since they are executed potential bugs might be discovered.

The above strategy is rather unguided due to the heavy use of randomness. Others, for example [MK01], have used more complex strategies. Nevertheless this strategy detected several bugs in the production quality libraries *EiffelBase* and the *Gobo Eiffel Structure Library*. Detecting bugs being the primary goal of a tester this is clear evidence of the strategy's effectiveness. Detailed results are presented in Chapter 4.

One weakness of the random strategy is that it leaves features with complex preconditions untested since all modifications made to the object state are due to random feature invocations and not influenced by the precondition of the feature under test. Thus, the more complex/stronger the precondition the less likely it gets satisfied.

1.4 Planning Strategy

A more guided strategy is needed to satisfy complex preconditions. We developed a planner based strategy, whose idea is to use the information given by the contracts. As noted above the contracts are rarely complete, but they can still serve as an indication of what features do.

The actual execution and evaluation of the feature under test is taken from the first strategy; only the creation and modification of the objects needed to execute the call to the feature under test is different. Figure 1.2 shows the concept of this strategy.

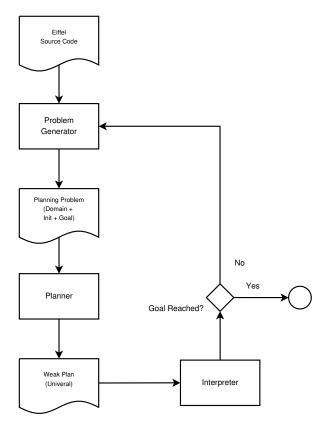


Figure 1.2: Planning Flowchart

For example the feature *LINKED_LIST.remove*, which removes the item under the current cursor position, requires the list to be *not off* (i.e.: the cursor must be positioned on a element and not *before* or *after*). For the cursor to be on an element there must at least be one element in the list so a possible plan for testing *LINKED_LIST.remove* would be to:

- 1. Create an object of type LINKED_LIST.
- 2. Insert the *Void* reference into the list.
- 3. Move the cursor to the position of the just inserted element.

CHAPTER 1. INTRODUCTION

4. Call LINKED_LIST.remove.

The planner based strategy abstracts the Eiffel source code to a planning problem. Attributes are mapped to state variables, routines to actions. The goal state is the abstracted precondition of the feature under test. The initial state is a state where no object has yet been created. Actions have a notion of precondition and effect, which are mapped from the Eiffel routines precondition and postcondition. The routine body is not taken into account at all.

We use the planning tool bifrost, described in [Jen03], to extract a universal plan from the problem. A universal plan is a state-action table that associates a set of actions to a state that can be executed in such state [CPRT03]. Due to the uncertainty of the planning problem (which is in turn caused by non-complete contracts), in general, no *strong solution* can be extracted. A strong solution is defined by [CPRT03] as follows:

Strong solutions are plans that are guaranteed to achieve the goal in spite of nondeterminism: all the sequences of states corresponding to its execution reach the goal.

A weak solution is defined by [CPRT03] as:

Weak solutions are plans that may achieve the goal, but are not guaranteed to do so: at least one of the many possible sequences of states corresponding to plan execution reaches the goal (i.e., the final state is a goal state).

A weak solution can in practice always be found. The output of the planner, the weak solution, is parsed by the tester and then used to drive the interpreter. Due to the nature of the weak solution, we need the interpreter to decide if a given plan really leads to the goal state (the satisfied precondition) or not. If we can reach the goal state the feature under test can now be tested. If the goal state has not been reached, the original planning problem is augmented with information gained during interpretation. For every feature invocation the object state before the feature invocation (state_{old}) and the state after the feature invocation (state_{new}) are recorded. The action corresponding to the feature called has its postcondition augmented with the expression state_{old} \rightarrow state_{new}. The augmented plan now has stronger postconditions and thus reduced uncertainty, which will in many cases lead to a better weak solution. This assumes that Eiffel objects will indeed act deterministically, because code that acts deterministically is much easier to understand.

Genetic Programming Strategy A third strategy has only been implemented as a proof of concept. The idea is to use genetic programming to breed test cases. The concept and the experimental results are presented in Chapter 3.

Chapter 2

Preliminaries

The content of this chapter is preliminary for the rest of this thesis. We give an overview of the implementation and target language of the tester described in this thesis. Then the chapter explains the concept of software testing in general. Finally, planning, which is the basis for the strategy described in Chapter 5 is introduced. This chapter may be skipped by readers already familiar with the topics mentioned above.

2.1 Eiffel

The automatic tester is implemented in Eiffel. The language targeted by the tester is also Eiffel. For this reason, the following gives a brief overview of the language. Eiffel is a pure object oriented programing language. The main features of the language are:

- Static type system
- Multiple inheritance
- Constrained genericity
- Design By Contract

Listing 2.1 shows the Eiffel version of the popular *Hello World* example. The only class in this example is *HELLO_WORLD*. This class has only one feature: the procedure *make*. The implementation of this procedure prints the string *Hello world!* followed by a new line character to the standard output stream. In Eiffel every class implicitly or explicitly inherits from the class *ANY*. The routine *print* is defined in this class for convenience reasons. The procedure *make* is also marked to be a creation procedure. Since it has no arguments it can serve as the programs entry point.

2.1.1 Eiffel Terminology

Eiffel has its own naming convention which often diverges from the conventions used in languages such as C++, Java or C#. Throughout this thesis the Eiffel naming convention is used. Loryn Jenkins wrote a terminology mapping from Eiffel to C++ [Jen04]. Table 2.1 is based on the mapping from Jenkins and shows the entries relevant for this thesis.

2.1.2 Design By Contract

The perhaps most distinguished feature of Eiffel is its support for Design By Contract. Design By Contract is a methodology for designing computer software. It provides benefits in the following processes:

Design – Interfaces equipped with contracts ensure that their purpose is stated clearly.

- **Documentation** Contracts make source code easier to understand. External documentation tends to get out of sync with the actual implementation. Contracts are part of the source code and thus are less likely to go out of sync.
- **Debugging** Enabling assertion checking during runtime reveals bugs earlier and closer to the source of the bug.

Design By Contract is derived from the *correctness formulas* or *Hoare triples* used in formal program verification [Mey97]:

Let A be some operation (for example an instruction or a routine body). A *correctness formula* is an expression of the form:

 $\{P\}A\{Q\}$

denoting the following property, which may or may not hold:

Meaning of a correctness formula $\{P\}A\{Q\}$

"Any execution of A, starting in a state where P holds, will terminate in a state where Q holds."

In Eiffel correctness statements are supported via the following constructs:

Precondition – Boolean expression which must hold before every feature call.

- **Postcondition** Boolean expression which must hold after every feature call.
- **Class Invariant** Boolean expression which must hold before and after every feature call.
- **Check Instruction** Boolean expression which must hold at a certain position in a statement block. The *check* instruction is similar to the *assert* instruction from Java.

Eiffel	C++				
ace file	Makefile				
	An ace file is descriptive, while a makefile is imperative				
ancestor class	x1 superclass				
attribute	data member				
CAT	Change of availability or type				
	For CAT calls see Section 2.1.3				
check	assert				
child class	derived class				
cluster	namespace				
	Clusters group classes.				
	$Two \ classes \ from \ two \ different \ cluster \ must \ not \ have \ the \ same \ name$				
command	virtual function				
	with void return type				
create x.make	x = new X				
creation feature	constructor				
deferred feature	pure virtual function				
deferred class	abstract base class				
descendent class	subclass				
feature	function				
	function = method				
feature	data member				
feature	method				
	method = function				
fully deferred class	pure virtual base class				
function	virtual function				
	with non-void return type				
generic class	class template				
manifest object	literal constant				
parent class	base class				
Precursor	$\operatorname{super}()$				
	excepting that super() is regularly used				
	to call any feature of the superclass so desired				
Result	return				

Table 2.1: Eiffel to C++ terminology mapping

Loop Invariant – Boolean expression which must hold at the beginning and the end of each loop iteration

Loop variant – Integer expression which decreases with every loop iteration.

Following defines the semantic for the most important clauses (i.e.: precondition clause, postcondition clause, and class-invariant clause) [Mey97]:

Let C be a class, INV its class invariant. For any routine r of the class,

call $\operatorname{pre}_r(x_r)$ and $\operatorname{post}_r(x_r)$ its precondition and postcondition; x_r denotes the possible arguments of r, to which both the precondition and the postcondition may refer. (If the precondition or postcondition is missing from the routine text, then pre_r or post_r is just True.) Call Body_r the body of routine r. Finally, let $\operatorname{Default}_C$ be the assertion expressing that the attributes of C have the default values of their types.

Definition: class correctness :

A class is correct with respect to its assertions if and only if:

- For any valid set of arguments x_p to a creation procedure p: {Default_C and $pre_p(x_p)$ } Body_p {post_p(x_p) and INV}
- For every exported routine r and any set of valid arguments x_r : {pre_r(x_r) and INV} Body_r {post_r(x_r) and INV}

Runtime assertion-checking can be enabled via the ace file. The *rescue* clause can catch exceptions similar to the C++/Java/C# catch clauses.

2.1.3 CAT Calls

Eiffel allows for covariant redefinitions in descendants. A covariant redefinition, is a redefinition which makes a class more restrictive than its parent. An often used example which contains a covariant redefinition is shown in Listing 2.2.

Listing 2.2: Example of covariant redefinition

```
class FOOD
  end
 3
  class GRASS
   inherit FOOD
 6 end
   class ANIMAL
 9 feature
     eat (f: FOOD) is
       do
12
        end
  end
15
   class COW
   inherit ANIMAL
redefine eat end
18
   feature
     eat (f: GRASS) is
21
       do
        \operatorname{end}
24 end
```

These redefinitions are source for an error which is hard to detect at compile time: the *CAT call* (*CAT* stands for *Changing Availability or Type*). For example the call *a.eat* (f) from Listing 2.3 is a CAT call. Per language definition CAT calls are invalid. Unfortunately checking for CAT calls statically is undecidable. Worse, most compilers do not check for CAT calls at runtime. There, a CAT call results in undefined behavior, which in practice often means that the runtime panics and terminates. Gelint, a tool from the GOBO suite [Bez03], implements the dynamic type set mechanism as described in [Mey92]. This tool checks for CAT calls statically. It is worth noting that this mechanism is pessimistic (it reports false negatives).

```
local
a: ANIMAL
3 c: COW
f: FOOD
do
6 create c
create FOOD
a := c
9 a.eat (f)
end
```

2.1.4 LINKED_LIST

Most examples presented throughout this thesis will be related to the class *LINKED_LIST* from the EiffelBase library [Mey94]. As the name of the class suggests it is a class representing lists. It is implemented via one way linked cells. The list is navigated via a cursor, which can be moved:

- before the beginning of the list
- to the first item of the list
- to the last item of the list
- after the end of the list
- forth one item
- back one item

Figure 2.1 shows a list with 6 items and the 4 fundamental cursor positions. Note that even an empty list has the concept of the before and after position. The interface of the class is shown in Section A.3. The features relevant for this thesis are:

- make Create a new list.
- *first* The first item in the list.
- item The item at the current cursor position.
- *last* The last item in the list.
- **count** The number of items in the list.
- after Is the cursor positioned after the end of the list?
- **before** Is the cursor positioned before the beginning of the list?
- *is_empty* Is the list empty?

CHAPTER 2. PRELIMINARIES

isfirst – Is the current cursor positioned on the first element of the list?

- islast Is the current cursor positioned on the last element of the list?
- off Is the cursor not on a valid position? (i.e.: Is the cursor before or after?)
- **back** Move the cursor one position back.
- **finish** Move the cursor to the last element in the list.
- forth Move the cursor one position forth.
- start Move the cursor to the first item in the list.
- force Add an item to the end of the list.

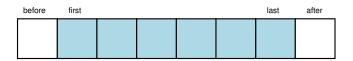


Figure 2.1: Cursor positions of LINKED_LIST

2.2 Testing

There are several kinds of testing. Throughout this thesis software testing means checking whether a given implementation conforms to its specification. In order to completely assure the quality of a software system, it needs to be tested against its complete input space. In practice even for small systems, the input space is too large for complete testing. This well known fact has been summarized by Dijksta in 1972 as "Program testing can be used to show the presence of defects, but never their absence!" [DDH74]. Therefore it is of great importance to select representative inputs for testing. The popular Extreme Programming approach [Bec00], puts testing in a central position. With Extreme Programming, before implementing the routines of a class, automatic test procedures must be written. In traditional software process models testing is often done as one of the last steps and then left out completely because of exceeded resources. By writing the test cases before the actual implementation and automating the execution of the test cases, Extreme Programming promises to avoid this problem. Since the test cases are written before the implementation, they additionally serve as a(n) (incomplete) specification. In [Aic01], Aichernig formalizes this relation and shows not only that test cases are formal specification but also that they can be derived from traditional specification.

2.3 Planning

The testing strategy described in Chapter 5 is based on a planner called Bifrost [Jen03]. For this reason the following gives a brief overview of planners in general, and Bifrost in particular.

To solve a planning problem a sequence of actions must be found. The actions are required to change the state of a given domain from an initial state to a goal state. A typical example for a planning is the *Blocks World*. The blocks world consists of a flat surface and several blocks. A robotic arm can pick up, lift and stack one block on top of another. The robots task then is to place certain blocks on other blocks. A planning problem consists of a domain theory, one or more initial states, and one or more goal states. The STRIPS language [FN71] is one of the best known languages to represent a domain theory. Classical planners can be categorized into:

State Space Planners search in the state space of the domain.

Plan Space Planers search through the plan space.

Recently research has gone into using new encodings for the planning problem algorithms. The *Model Based Planner* (MBP) [CGGT97] first encoded a planning problem as a non deterministic finite automaton (NFA). The NFA itself is represented via Binary Decision Diagrams (BDD) [Bry86]. Generating universal plans, this technique can be successfully used in non deterministic domains. The OBDD represents the transitions of the NFA. The algorithms used to verify CTL properties in model checking [CGP99] can be used to extract universal plans from the planning problem. A universal plan is a stateaction table describing in which state what actions are applicable to reach the goal. In [CPRT03], three kinds of solutions are distinguished:

- Weak solutions are plans that may achieve the goal, but are not guaranteed to do so: at least one of the many possible sequences of states corresponding to plan execution reaches the goal (i.e., the final state is a goal state).
- **Strong solutions** are plans that are guaranteed to achieve the goal in spite of nondeterminism: all the sequences of states corresponding to its execution reach the goal.
- **Strong cyclic solutions** are plans that are guaranteed to achieve the goal under a "fairness" assumption. Their execution can result in an infinite sequence of states, i.e., execution can loop forever. However, this happens only if some action is executed infinitely often in a given state and some of its outcomes (the ones leading to the goal) never occur. We say that these executions are "unfair".

2.3.1 Bifrost

The Bifrost planner, like MBP, is based on BDDs. It uses the extNADL language to describe planning problems. For this thesis, we choose Bifrost because both the precondition and effect clause support arbitrary expressions. This makes the conversion from Eiffel source easier. (As will be explained in Chapter 5, a converter from Eiffel to extNADL was implemented as part of this thesis.) The planner supports the strong, strong-cyclic, and weak solution extraction algorithms.

extNADL

The Bifrost planner uses the extNADL problem language. In Chapter 5 several planning problems formalized in extNADL will be studied. For this reason the following briefly describes this language. An extNADL problem consists of four parts:

- 1. Variables: The variables span up the state space of the NFA. A variable is declared by providing a type and name. Possible types are *bool*, which represents boolean values and *nat* (x), which represents positive numbers with a precision of x bits.
- 2. Actions: The actions represent the transitions between the states. An action consists of a name, a modifies clause, a precondition clause, and an effect clause. The modifies clause specifies which variables can be changed by the action. The precondition clause specifies the set of states from which the action can be performed. The effect clauses states how the action can change the state.
- 3. Initial States: The initial states specify the valid starting states.
- 4. Goal States: The goal states specify the set of states that are valid end states.

Note that extNADL also supports multiple agents, which can act concurrently. This feature is not explained because it is not used in this thesis. Listing 2.4 shows a simple planning problem. The two variables (x and y) represent the current position of the robot on a 4 by 4 grid. The robot has four actions (*move_up*, *move_down*, *move_left*, and *move_right*). Note that in the effect clause, a primed variable (" ℓ ") refers to the value of the variable after the execution of the action, while a variable not followed by a prime refers to the value of the variable before the execution of the action. The start states are all states in which x = 0 holds. The goal state is the state where $x = 3 \land y = 3$ holds. Figure 2.2(a) shows the state machine representing this problem. The extracted strong solution is shown in Table 2.2. Note that a solution viewed as a state machine (see Figure 2.2(b)) is a subset of the problem state machine.

x	у	
**	0*	move_down
**	10	$move_down$
0*	**	$move_right$
10	**	$move_right$

Table 2.2: Strong solution for simple extNADL example

	0	-	1	01	
VARIABLES)
2					
$nat(2) \times nat(2) y$					
5					
SYSTEM					
8 agt: robot					
move_up					
11 mod: y					
pre: $y > 0$ eff: $y' = y - 1$					
14					
move_down					
$\begin{array}{ccc} mod: y\\ 17 & pre: y < 4 \end{array}$					
eff: $y' = y + 1$					
20 move_left					
mod: x					-
23 pre: $x > 0$ eff: $x' = x - 1$					
23 eff: $x^{-} = x - 1$					
move_right					
$\begin{array}{rcl} 26 & \text{mod: } \mathbf{x} \\ & \text{pre: } \mathbf{x} < 4 \end{array}$					
eff: $\mathbf{x}' = \mathbf{x} + 1$					
29					
ENVIRONMENT					
32 INITIALLY					
x = 0					
35 GOAL					
x = 3 / y = 3					
)

Listing 2.4: Simple extNADL planning problem

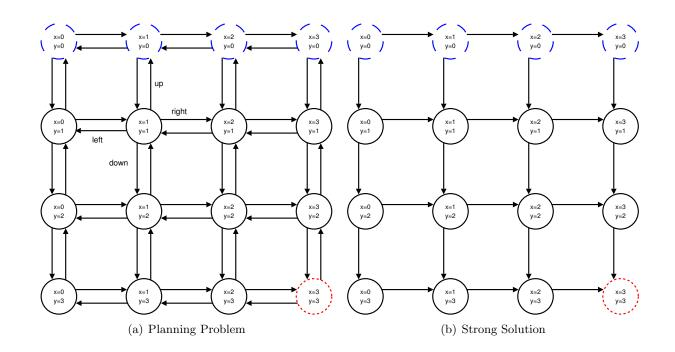


Figure 2.2: Planning problem and solution as state machines

Chapter 3

Related Work and Alternative Approaches

This chapter briefly describes two related research projects: TestEra [MK01] and Korat [BKM02]. Both try to automate test case generation and target the language Java. An alternative strategy to test Eiffel programs based on genetic programming is introduced. While we implemented a prototype tester based on genetic programming it was not the main focus of this thesis.

3.1 Related Work

3.1.1 TestEra

TestEra [MK01], is a tool for test case generation. TestEra targets software written in Java. Specification written in Alloy [Jac02] needs to be provided for the software under test. Up to a maximum number, all non-isomorphic instances that conform to the specification are built. The instances are translated to Java and the software is tested. The output produced by the tests is mapped back to Alloy and is checked against a correctness criteria also given in Alloy.

By systematically constructing input instances, TestEra is able to get good datacoverage in closed world systems. Open world systems, however are potentially problematic. A predicate, which can be made true not by construction but by execution of an external method cannot be dealt with automatically. For example, a class representing a video surface is likely to have a property that decides whether the surface has been initialized or not. Drawing routines then, will likely require an initialized surface. To initialize a surface and make the property in question true an external routine needs to be called. The automatic abstraction and concretization translations that convert between Alloy and Java cannot generate test cases for such domains.

3.1.2 Korat

Korat [BKM02] too automates test case generation. Similarly to TestEra, all non-isomorphic inputs conforming to the precondition and invariant of the method under test are generated and used for testing. Unlike TestEra, Korat lets the programmer write the specification

in any language as long the specification can be translated to Java predicates. A translator for JML [LBR00] has been implemented. Objects up to a given bound are created and checked against the precondition and invariant. The precondition and invariant as mentioned above are available as Java predicates. Each generated object is thus checked against those predicates for validity. Monitoring the read accesses during the predicate execution, fields which do not influence the predicate are detected. This information is used to prune the search space. The generated input objects are used to call the method under test. Similar to TestStudio the postcondition and invariant are used as an oracle.

Both TestEra, Korat and TestStudio try to automatically generate test cases from preconditions, postconditions and invariants. While TestEra and Korat target the language Java, TestStudio targets Eiffel systems. A more fundamental difference however is that TestEra and Korat focus on testing selected methods with as many different inputs as possible. On the other hand the focus of TestStudio was to test as many methods as possible.

3.2 Alternative Strategies

3.2.1 Genetic Programing

Genetic programing [Hol92] tries to automatically find computer programs that best perform a certain task. It uses evolutionary algorithms to optimize a population of programs. A fitness criterion is used to decide whether a program should survive an iteration or not. Genetic programming is typically used for problems where the best solution is hard to find, but a good solution is acceptable. For the purpose of testing, genetic programming could be used to search through the space of test cases.

As part of this thesis, we implemented a proof of concept program which uses genetic programing for testing. The program is based on the *Genetic Algorithm classes* by Ikram [Ikr03]. In this program a population, as can be seen in Figure 3.1, consists of many individuals. Each individual represents a sequence of instructions. The fitness criterion increases the value of those sequences whose executed features either violate a postcondition or throw no exception at all. The goal of testing is to find bugs. Via genetic programming this goal cannot be approached directly. A sequence of instructions does not trigger half a bug and can then be "optimized" to trigger a full bug. However, sequences of instructions that throw no exception are likely to create objects in "interesting" states. Such a sequence can be mutated by adding, removing, or changing an instruction, which could then trigger a bug. Thus the fitness criterion used is not only based on whether a postcondition is thrown or not. It also favors instruction sequences that do not throw exceptions at all. After execution, the energy level of an individual is determined as the sum of the energy of its instructions:

- For every type correct instruction, the energy is increased by 1.
- For every type correct instruction that did not trigger any exception, the energy is increased by 2
- For every type correct instruction that triggered a postcondition violation, the energy is increased by 3

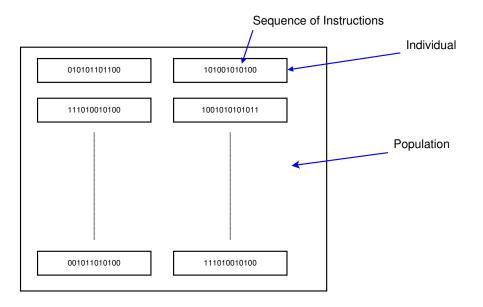


Figure 3.1: Population of Individuals

Figure 3.3 shows the mean and average energy for 2409 iterations on. The class under test was modeled after LINKED_LIST (due to technical reasons class LINKED_LIST could not be used directly). The population consisted of 300 individuals. Each bit had a probability of 0.05 to mutate. Children were only produced by mutation, not by crossover. (The genetic programming library used does not support cross-over). A bug has been implanted in the list. It was triggered when calling a certain feature on a list with more than two items. This bug has been found only in the 2409th iteration. As Figure 3.3 shows neither the mean nor the maximal energy level rise steadily. We believe that the reason for this is the way the instructions were represented and mutated. As mentioned above, an individual consists of a sequence of instruction. The i-th instruction is defined as $target_i := feature_i(arguments_i)$. Both feature invocation instructions and creation instructions can be easily mapped to this notation. The identifier feature i is a number identifying either a creation procedure or a regular feature of a certain type. Figure 3.2 shows the symbolic representation of an example individual. The individual in this figure consists of three instructions. The identifiers feature₃₅ and feature₇₀ each represent a creation procedure with no arguments. The identifier feature₂₀ could stand for a regular feature whose target object is the value returned from the first instruction execution and whose sole argument is the value returned from the second instruction execution. If feature₂₀ represents a creation procedure, both $target_1$ and $target_1$ serve as arguments because no target object is needed.

After an instruction was executed, its result (if any) is stored in target_i. The identifier arguments_i is the list of actual arguments (for a creation instruction) or the target object and the list of actual arguments (for a feature invocation instruction). If an element in the list has the value x, it refers to the value of target_x. If an argument refers to an target that has not been assigned to yet, it is assumed to be **Void**. An instruction needs to be *type-correct* to be executed. Instructions that are not type correct, are not executed

```
target_0 := feature_{35}()

target_1 := feature_{70}()

target_2 := feature_{20}(target_0, target_1)
```

Figure 3.2: Symbolic representation of an example individual

and said to be *sleeping*. An instruction can be *type-incorrect* because its arguments are of wrong number and/or type.

An individual is the concatenation of the bit representation of its instructions. An individual consists of a fixed number of bits. An instruction however varies in size depending on the number of arguments its invocation requires. Thus the number of instructions per individual varies as well. If a mutation changes the feature or creation procedure of an instruction, the number of arguments required may change as well. Thus such a mutation may have an effect not only of the local instruction but on all following instructions of the same individual. A modification of the first instruction may render all subsequent instructions type-incorrect. We believe that this drastic effect explains the problems with the mean and maximal energy mentioned above.

The genetic program based tester has been implemented as a proof of concept and is not the main topic of this thesis. The rest of this thesis concentrates on the robust random strategy and the planning based strategy.

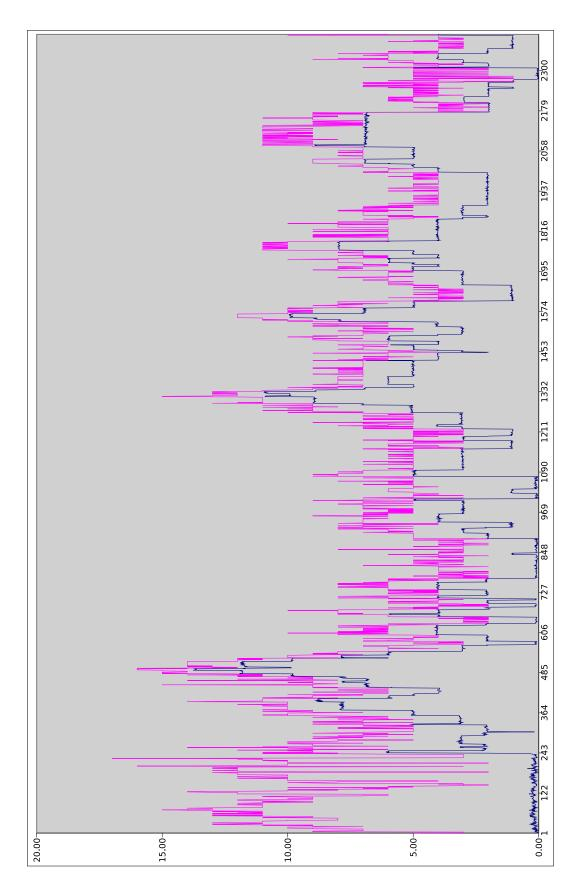


Figure 3.3: X-axis: iteration; Y-axis: mean and maximal energy

Chapter 4

Master/Slave Design

This chapter explains the idea of contract based testing and presents two usage scenarios for it. We describe TestStudio, an application implementing the idea of contract based testing. The chapter explains the main limitation of TestStudio: fragility. A solution (i.e.: the master/slave concept) implemented for TestStudio is presented.

4.1 Contract Based Testing

As mentioned in Section 2.1.2, Design By Contract provides benefits during the design, documentation and debugging processes. Furthermore, the preconditions, postconditions, and invariants can be used for automatic testing. During the debugging process the assertions help to narrow down the source of bugs. To debug a software system an entry point and input data are needed. Libraries do not provide either. Instead, test cases are often used to prevent regressions bugs. Testing frameworks such as JUnit [HT03] greatly simplify the testing process. Such frameworks automate testing, report generation and publishing. The test cases, however, need to be written and maintained manually. Software written with contracts can be used in many cases to generate test cases automatically. The test cases can be used in addition to the existing unit tests. The counter example of bugs revealed by automated testing can be added to the suite of existing unit tests. The following describes two possible usage scenarios for contract based testing:

- Push Button Testing Embedded in the developers' integrated development environment, automatic testing can be started pushing a button. Working in the absence of the developer, the results are presented on her/his return. In this scenario it is important that there is no or only minimal initial configuration that has to be done. The developer should be able to start testing without being asked many questions. Testing should possibly be breadth first. All features should be tested sequentially. Once all features have been tested, the process can start from the beginning with different input data. This makes it possible to abort testing at any time (whenever the developer returns) and still delivers testing results for many features of many classes.
- **Stand-alone Testing** The automatic tester is installed on a non-interactive computer. It is coupled with the source code version control system. Periodically, the tester

retrieves the latest version of the source code from the version control system and starts testing. Similar to auto-build servers like [Cla04], which periodically compile and test the latest version of the source code, the tester publishes its results (for example: via a web server or email). In this scenario, initial configuration is less of a problem because it is only done once during the installation.

4.2 TestStudio

TestStudio, developed by Greber [Gre04] and Ciupa [Ciu04] at the ETH Zurich, uses contracts for automated testing. The purpose of this thesis was to research and implement improvements to TestStudio. Therefore, TestStudio and its architecture are briefly explained: TestStudio is an application with a graphical user interface. Via this interface the user can create and configure a test project. A test project consists of an Eiffel system, provided via its ace file. The user can select the cluster, classes, and features to test. Several parameters such as the stress level (how often to test a feature) or the test order can be selected. The user can choose those parameters per feature, class, or cluster. After the project has been configured, TestStudio generates, compiles, and executes the test cases. After the test-case execution the tool presents the user the test result statistics. The statistics tell in which features bugs have been found and show the exception for every bug.

4.2.1 Random Strategy

The testing strategy employed by TestStudio is mainly based on randomness. A feature under test is called with random objects. The tester only ensures that the actual arguments conform to the formal ones. The execution of the test cases happens in three phases:

- **Context Pool Creation** Types that are needed as target objects and arguments for calling the features under test are instantiated. If a type exports multiple creation procedures, one is selected randomly. The context pool stores the objects that will later be used to call the features under test.
- **Context Pool Modification** To get objects in different states the objects from the pool are modified. Random commands are called on every object from the pool in the hope to change its state.

Testing – The features under test are called using the objects from the pool.

4.2.2 Limitations

The main limitation of TestStudio was its fragility during testing. For example, testing the class *LINKED_LIST* from the EiffelBase library using the TestStudio project-file shown in Section A.1 resulted in the output shown in Listing 4.1.

During testing the runtime crashed and could not recover. Specifically, it was not able to:

• Report what exception caused the crash.

Listing 4.1: Output of original TestStudio when testing *LINKED_LIST*

```
generated_test: PANIC: unexpected harmful signal ...
3 generated_test: system execution failed.
Following is the set of recorded exceptions.
NB: The raised panic may have induced completely inconsistent information:
```

- Print a stack trace of the moment the exception happened.
- Report test case results.

From the output of the tester the user can only infer that there was some fatal error that triggered a runtime panic. Closer inspection revealed that this particular crash happened during the phase in which commands were called on the previously created context-pool objects. This explains why no test results at all were generated. Several things can cause unexpected behavior of the testing process:

- Eiffel features an *external C* mechanism. Via this mechanism external C functions can be called from within Eiffel. C functions, in general, do not check for invalid function arguments. Calling a function with invalid arguments usually results in undefined behavior. In practice such calls often render the process and/or the Eiffel runtime into an unrecoverable state. This can result in the immediate termination of the process. Alternatively, the process continues but crashes during the execution of a later, potentially perfectly valid, routine call. In the latter situation it is very complicated to locate the source of the problem.
- A bug may cause an Eiffel routine not to terminate. For example the routine could be stuck in an infinite loop. For practical purposes, an infinite loop is not even required: a routine which terminates, but takes an unreasonable amount of time to complete, may give the same impression. The user will likely terminate testing by hand.
- Eiffel features that influence the running process are potentially problematic. For example, the feature *EXCEPTIONS.die* causes the current process to terminate immediately. If this command is called during the modification of the context-pool objects or during the execution of test cases the process terminates immediately. All test cases scheduled after this call will not get executed.
- As explained in Chapter 2, until recently it was not possible to check for the presence of CAT-calls statically. With many compilers CAT-calls are not even detectable at runtime. There the behavior of a CAT-call is undefined and often results in a runtime crash. The tester could check each call it makes, whether it is a CAT-call. This would however only prevent direct CAT-calls. A routine called from the tester could itself perform CAT-call. Detecting direct and indirect CAT-calls is a complex problem and is better left to specialized tools.

The problems mentioned above have been solved by separating the testing process into a master and a slave. The master/slave design is described in detail in Section 4.3. Another limitation was that test cases were generated as Eiffel source code, compiled and then executed. Compiling the test cases to C and then into executable code with ISE Eiffel takes, on modern hardware, several minutes. This makes it hard to alter the test case for a given feature depending on the information gained on previous tests of the same test run. Changing the test strategy also involves changing the code generator. To solve this inflexibility, a special purpose interpreter has been implemented. It is described in detail in Section 4.3.2.

4.3 Master/Slave

4.3.1 Concept

Figure 4.1(a) shows the sequence diagram of the original TestStudio graphical user interface process and the tester process. The user starts the TestStudio application and configures a certain Eiffel system to test. The Eiffel system is parsed, the test cases are generated and compiled. Then the GUI launches the compiled tester as a child process. During the execution of the child process the GUI and the tester do not interact. The GUI waits for the tester to finish and then closes the child process. If a fatal error happens during testing, the GUI process cannot determine during what phase or test case the error happened. The user can only restart the tester. No test after the one triggering the fatal error can be executed. If the fatal error happens during the pool creation or modification phase no test results can be obtained at all.

To eliminate the problem described above, testing is split into two processes: a master and a slave. Determining the test-strategy and the actual test-execution is separated. The master determines which features to call with which arguments in which order. The slave only executes those features. The less work and responsibility the slave has, the less dramatic the consequences of its crash. Figure 4.1(b) shows the interaction between master and slave: the server starts the client and instructs it to invoke a feature. The slave executes the feature and reports the call status back to the server. The master instructs the slave to execute another feature. During the execution of the second feature the slave process crashes. The master gets an bad response (or no response at all) from the slave process. The master times out waiting for a response and finally restarts the slave. The master can now retry or skip the problematic feature call. Note that the slave is instructed to execute feature by feature and not test case by test case. This leaves the master process full flexibility. It can change test cases without recompilation of the slave. The testing-strategy implemented is described in Section 4.3.4.

4.3.2 Interpreter

As described in the last section, the slave needs to be able to execute and create features as requested by the master. The slave will alternate between reading execution requests and executing those requests. In principle, this makes the slave a special purpose interpreter. The interpreter is implemented using a reflection library. Due to limitations in the Eiffel reflection library from ISE Eiffel a reflection library generator has been implemented. The generator is described in the next section.

Table 4.1 shows the commands understood by the interpreter. The commands that

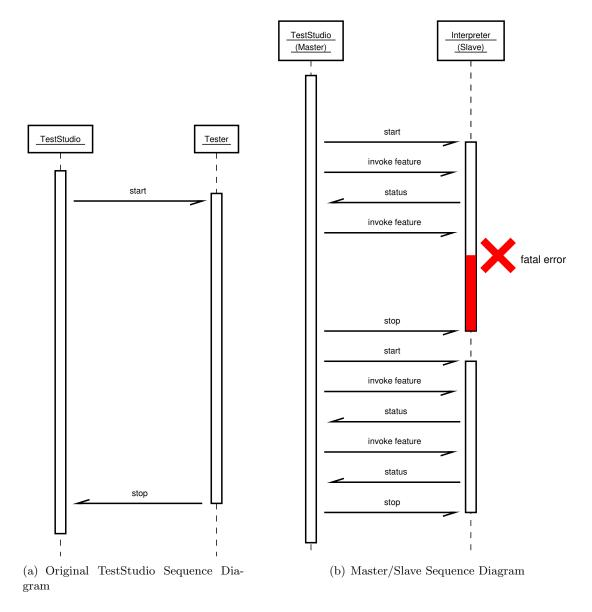


Figure 4.1: Sequence Diagrams of old and new TestStudio implementation

evaluate preconditions (*pre_create* and *pre_invoke*) are needed by the planner based strategy described in Chapter 5.

If an execution was requested the interpreter responds with the messages *pass* or *fail*. The first message means that the execution was completed successfully. After a *pass* message, it prints the return value (if any) of the execution. If the type of the return value is primitive (e.g.: *INTEGER*, *CHARACTER*, *BOOLEAN*), the value is returned directly. Reference types are stored in an object-repository where they are assigned an slot id. If the return value is of a reference type, its slot id is returned. If an execution was interrupted by an exception, the message *failed* is returned followed by a description of the exception and the stack trace. Note that the object repository is initialized with one object already present: slot 1 contains the object referenced by *Void*. To invoke a

Request	Arguments	Result
create (Create new object)	 type creation procedure target slot arguments 	No result
invoke (Invoke feature on object)	 type routine target slot arguments 	Reference or manifest object (depending on feature return type)
<i>pre_create</i> (Evaluate precondition of creation procedure)	typecreation procedurearguments	Boolean
pre_invoke (Evaluate precon- dition of routine)	 type creation procedure target slot arguments 	Boolean
quit (Quit the interpreter)		No result

Table 4.1: Interpreter Commands

feature, the target object and any actual arguments needed to call a routine need to be provided depending on their type, just like values are returned:

- Primitive types are provided as constants. For example, the integer 6 is passed as *INTEGER*"6".
- Reference types are provided via their repository id. For example, the object in slot 10 is provided as *REFERENCE*"10".

Communication with the interpreter happens via the standard input and output streams. To avoid confusion when reading the output of the interpreter, it prints a mark before and after a feature invocation. This allows the reader of the output to skip over any potential output of the executed feature. Features like *ANY.print*, whose purpose is to print a message on the standard output channel, can thus be tested without confusing the master. If a feature was called that printed the message marking the end of the execution of that feature, the master would still be confused. However, chances for this event are much lower than the chances for a routine printing an arbitrary string. Using a pipe instead of the standard output would not cure the problem completely either, since the pipe could itself be used by features under test. The standard input and output streams are used because they offer portable non-blocking input, whereas pipes do not.

An example session of the interpreter is shown in Listing 4.2:

- An object of type *LINKED_LIST* [*ANY*] is created and stored in slot 2. The creation terminates successfully and the interpreter reports back that the result of the creation is an object of type *LINKED_LIST* [*ANY*] and that it is stored in slot 2.
- The feature force from type LINKED_LIST [ANY] is called on the object in slot 2. The first argument is the integer 55. The routine call terminates successfully.
- The feature *i_th* from type *LINKED_LIST* [ANY] is called on the object in slot 2. The first argument is the integer 12. This triggers a precondition exception. The exception is reported together with the stack trace.

Listing 4.3 shows the log file the interpreter wrote during the session shown in Listing 4.2.

Gobo Based Eiffel Reflection Library

As mentioned earlier the reflection library that comes with ISE Eiffel (as of version 5.5) is too limited to build an interpreter on top of it. The Eiffel Reflection Library (ERL) [Flu04], defines a complete reflection API for Eiffel. The library includes both a complete reflection API and a partial implementation based on the ISE Eiffel reflection facilities. The API is well suited to build a complete interpreter upon. Since the implementation is based on the reflection facilities from ISE Eiffel, it is lacking in the same regards. A complete implementation requires changes to the underlying compiler. Gobo based ERL (GERL) has been implemented as part of this thesis. While GERL is also an incomplete ERL implementation, it is more powerful than the ERL implementation and suffices to build the special purpose interpreter described above. GERL consists of a generator and a runtime library. The generator parses the Eiffel system that should be reflect-able. It generates source code that together with the runtime library provides an ERL implementation that makes the parsed library reflect-able. The generator needs to be provided with an Eiffel system and a list of types that should be reflect-able. Since the generated library needs to be consistent, all types that are recursively needed by those that have been marked to be reflect-able need to be reflect-able too. This is why the generator generates source code not only for the types from the user's list, but also from the type closure of this list.

	LISUING 4.2. LA	cample interpreter Session			
multi-line-value multi-line-value 4 status:"pass" result:REFERENCE"2": done: 7 invoke:"LINKED_LIST multi-line-value 10 status:"pass" done: invoke:"LINKED_LIST 13multi-line-value multi-line-value status:"fail""3":if 16	-end "LINKED_LIST [ANY]" [ANY]"." force" (REFERE -start end [ANY]"." i_th" (REFEREN -start end th""CHAIN"" valid_key" -start	NCE" 2" INTEGER" 55") CE" 2" INTEGER" 12")			
Class / Object 19	Routine	Nature of exception	Effect		
LINKED_LIST <000000040025278> 22	$i_t h @2$ (From CHAIN)	valid_key: Precondition violated.	Fail		
GERL_TYPE_IMP_2 <00000004001B848> 25	feature_i_th @1	Routine failure.	Fail		
23 FUNCTION <000000004006BAB8> 28	rout_obj_call_function	Routine failure.	Fail		
28 FUNCTION <00000004006BAB8> 31	apply @3	Routine failure.	Fail		
ERL_FUNCTION_IMP <000000004006BA18>	call @3 (From ERL_ROUTINE)	Routine failure.	Fail		
234 ERL_FUNCTION_IMP <000000004006BA18> 37	call @2 (From ERL_FUNCTION)	Routine failure.	Fail		
TS_RT_INTERPRETER <0000000040019030>	call_routine @6	Routine failure.	Rescue		
	43 quit:				

Listing 4.2: Example Interpreter Session

Figure 4.2 shows the main GERL classes and their relations. The classes *ERL_UNIVERSE*, *ERL_TYPE* and *ERL_FEATURE* are part of the ERL interface classes and represent Eiffel universes, types and features respectively. An Eiffel universe is the sum of all types and classes from a given Eiffel system (application or library). The class *GERL_UNIVERSE* is an implementation of *ERL_UNIVERSE*. It can be used to retrieve objects that implement *ERL_TYPE* for all types that are reflect-able. For every reflect-able type the generator creates an implementation of *ERL_TYPE*. In this example the implementations of *ERL_TYPE* are: *GERL_STRING_TYPE*, *GERL_FOO_TYPE*, and *GERL_INTEGER_TYPE*.

4.3.3 Oracle

In a testing system, the oracle decides whether a certain test case passed or failed. A test case that passed means that the execution of the implementation under test behaved as expected. If a test case fails, the implementation did not behave as expected and a bug has been found. The oracle in TestStudio makes its decision based on the contracts of the feature under test. Since every feature has a contract (even if it is implicitly *True*), every feature call can be seen as a test case:

pass – A feature call passes if the execution of the feature triggered no exception.

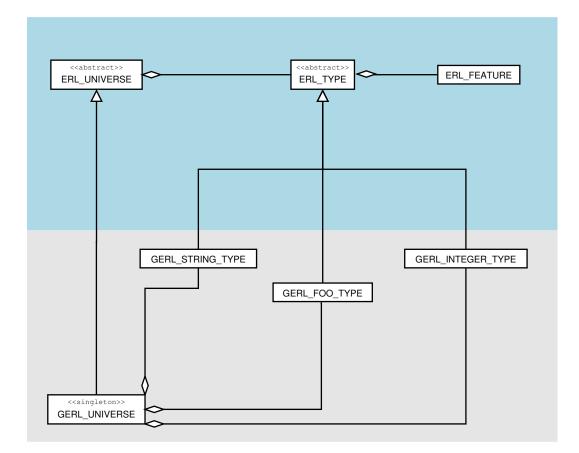


Figure 4.2: GERL UML class diagram

- **invalid** A feature call is invalid if the precondition of the feature under test was violated or the class invariant was violated prior to the feature execution.
- fail A feature call fails if the execution of the feature call triggers a:
 - 1. Postcondition violation of any feature.
 - 2. Class invariant violation of any feature during or after the execution of the feature under test. Due to aliasing a class invariant violation can go unnoticed. If later an object with a violated invariant is used for testing, the feature under test must not be blamed.
 - 3. Precondition violation occurring in a feature other than the feature under test. A routine that calls another routine without satisfying the called routine's precondition has a bug.
 - 4. Check instruction violation.
 - 5. Bad response, i.e., the slave is not able to respond correctly to the master. This can happen if a feature call damages the process of the interpreter. The interpreter cannot respond properly anymore. In this case the master waits for a timeout and declares the feature call a *bad response*.

A bad response results from one of the below cases:

- A CAT-call happened either directly or indirectly and as a consequence the interpreter crashed. If the CAT-call was directly caused by the test case no proper bug has been found. If the CAT-call was caused by a feature called from the test case a proper bug has been found.
- A feature caused a runtime panic. If the panic happened directly after or during the feature call, the feature contains a bug. If the panic happened some time after the feature call, a bug has been found but not in the feature that was currently tested.
- A feature like *EXCEPTION.die*, whose purpose is to terminate the process it was called from, terminated the interpreter. No bug has been found.

The decision whether a thrown exception signifies a failed or invalid test case cannot be made by only looking at the type and origin of the exception. A precondition violation only signifies a bug if it happens more than one step in the stack trace over the feature that executes the feature under test. Listing 4.4 shows a feature that when called with a positive integer, yields a precondition violation. The violation happens in the feature under test, but only in a recursive sub-call. Here the precondition violation signifies a bug. A call to feature foo with a negative integer would trigger a precondition violation directly in the feature under test. This precondition violation signifies an invalid feature call.

4.3.4 Modification of the Random Strategy

If there are many features that cause fatal errors, the interpreter is restarted often. The original random testing strategy from TestStudio first created and modified all objects that were needed for testing. Only then the actual testing started. As described in Section 4.2.2 this may lead to a fatal error even before the actual testing phase starts. To reduce the chances of a fatal error before and during a test case, the random strategy has been modified in the master/slave implementation: only the objects needed for the next feature under test are created. Then, one object is modified and the feature under test is called. This has an important advantage: assume that only a few features may cause a fatal error. Furthermore assume that only a few features depend on types that provide those malicious features. With the original strategy no feature could ever be tested because all creation and modification happens before the actual tests. The problematic features would always be called before the actual testing phase. With the new algorithm the creations and modifications happen directly before each test. All feature tests happening before a fatal error are not affected from the error anymore. When a feature which triggers a fatal error is called, the interpreter will terminate. After every termination the interpreter will be started anew. Eventually, the problematic test case will be skipped and all subsequent features that do not depend on a problematic feature call can be tested.

4.4 Results

This section provides the test results of the class *LINKED_LIST* from the EiffelBase library [Ise03] and the class *DS_LINKED_LIST* from the Gobo library [Bez03].

4.4.1 Explanation

TestStudio generates four files after testing completed:

Summary Table – A table with a line for each tested feature. An example summary table can be seen in Section A.2. The columns have the following meaning:

class – Name of class that was tested.

feature – Name of feature that was tested.

status – Test status: pass, fail, no calls (objects needed could not be created), or no valid calls (precondition of feature could not be satisfied)

#**pass** – Number of calls that passed.

#fail – Number of calls that failed.

- #inv. Number of times a feature could not be called because of a precondition violation.
- **#bad resp.** Number of times the interpreter sent back an invalid or no response at all.
- **Detailed Table** A table with a line for each feature call. An excerpt can be seen in Table 4.2.

The columns have the following meaning:

Type – Type name under test.

Feature – Feature under test.

Status – *passed* if no exception occured, *failed* if an exception occurred.

Exception – Exception type.

- **Exception Receiver** Name of the routine whose execution was interrupted by last exception.
- **Exception Class** Name of the class that includes the recipient of original form of last exception.

Exception Tag – Tag of last violated assertion clause.

The value corresponds to the queries from class *EXCEPTIONS*.

- **TestStudio Log** Log file written by the TestStudio process. It shows the communication between master and slave. An example excerpt is shown in Listing 4.6.
- **Interpreter Log** Log file written by the interpreter process. It contains information about every feature call. An example excerpt is shown in Listing 4.5.

4.4.2 Results for LINKED_LIST

The test result summary for class *LINKED_LIST* can be found in Section A.2. Additionally to *LINKED_LIST* also features of the classes *STRING*, *INTEGER_INTERVAL*, *CURSOR* and, *STD_FILES* have been tested automatically.

Figure 4.3 shows the test results of the features from class *LINKED_LIST* only. From *LINKED_LIST* 94 features have been tested, 10 features failed. Of those 10 features, 3 failed only because of a *bad response*. A bad response gets triggered by a bug in most cases, but not all. And finally, 35 features had no or no valid calls.

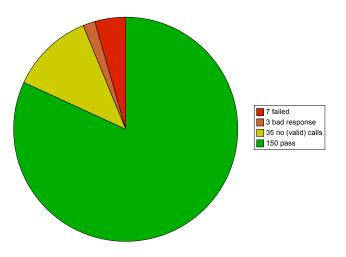


Figure 4.3: LINKED_LIST test results

If a feature failed because at least one test case failed, it is certain that a bug has been found. In most cases, using the detailed test results, the proxy log, and the interpreter log, the source of bug can be tracked down. For example, feature LINKED_LIST.make is marked as failed. The detailed test result contain the line shown in Table 4.2. The class invariant assertion with the tag not_both from class LINKED_LIST was violated. The assertion expression for that tag is not (after and before), meaning that the internal cursor of a list must not be both before and after the end of the list. The corresponding log entry from the interpreter log is shown in Listing 4.5. It reveals the attribute state of the linked list right before the call that triggered the bug. From the object state we can infer that the list was empty and the cursor was moved one position past the end of the list (after = True). Based on these facts the counter example shown in Listing 4.7 can be constructed. Compiling and executing this example indeed successfully reproduces the bug. The source code for *LINKED_LIST.make* is shown in Listing 4.8. The feature LINKED_LIST.make does not set after to False. The author probably assumed that the feature would only ever be used as creation procedure and not in regular feature calls. The feature is however exported to ANY both as a creation procedure and as a regular feature. If the feature was only exported as creation procedure and not as a regular feature there would be no bug. A creation procedure is always called on a newly instantiated object. Such an object never has after set to True.

The bug in *make* has two effects:

- Lists can end up in an inconsistent state where both *before* and *after* are true. Features like *index* and *put_left*, which depend on the correct value of *before* and *after* will not perform as expected anymore.
- From the feature comment of *make*, the programmer is likely to infer that the command empties the list. The implementation however does not do this.

type	feature	status	exception	exception receiver	exception class	exception tag
LINKED_LIST [ANY]	make	failed	Class_invariant	make	LINKED_LIST	not_both

Table 4.2: Detailed Test Result Entry For LINKED_LIST.make bug

4.4.3 Results for DS_LINKED_LIST

In addition to DS_LINKED_LIST, features of the classes STRING, INTEGER_INTERVAL, ARRAYED_LIST, DS_LINKED_LIST_CURSOR, OPERATING_ENVIRONMENT, AR-RAY, SPECIAL, and STD_FILES have been tested automatically. In total, 120 features from class DS_LINKED_LIST have been tested. As Figure 4.4 illustrates, 27 features had no or no valid calls. 4 Features failed properly and 4 features failed only because of a bad response.

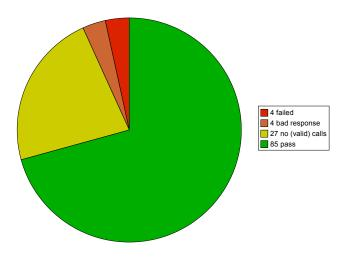



Figure 4.4: DS_LINKED_LIST test results

after: BODLEAN = False count: INTEGER = 0 ('renth') ('renth') ('try.create>		8	r r r r r	
4 <pre>c < creatil static type="LINKED.LIST [ANY]" dynamic.type="LINKED.LIST [ANY]"> c < closed constraints < c < [CONTACT] c < constraints < c <</pre>	<try_create '="" make="" type="LINE</td><td></td><td>"></try_create>			
LINKED.LIST [0:40025278] Active Void List-element Void List-element Void Active Void Active Void Active Void Common Void Active Notes Notes The False construction of the second of the secon	4 <result static_type="</td"><td>="LINKED_LIST [ANY]" dyn</td><td>amic_type="LINKED_LIST [AN</td><td>Y]"></td></result>	="LINKED_LIST [ANY]" dyn	amic_type="LINKED_LIST [AN	Y]">
<pre>object.comparison: EOOLEAN = False before: EOOLEAN = True after: EOOLEAN = False () () () () () () () () () () () () ()</pre>	LINKED_LIST [0x400			
0 before: BOOLEAN = True after: BOOLEAN = False 5 control (NTKURR = 0 5 control (NTKURR = 0 5 control (NTKURR = 0 5 control (NTKURR = 0 5 control (NTKURR = 1) 6 control (NTKURR = 1) 9 control (NTKURR = 1) 10 cont	first_element: Vo			
<pre>3</pre>	10 before: BOOLEAN = after: BOOLEAN =	True False		
<pre> </pre> <pre< td=""><td>13]]></td><td>0</td><td></td><td></td></pre<>	13]]>	0		
<pre>ctry.call type=LINKED.LIST [ANY]' feature='force'> Coperand>> Coperand><istate coperand=""><istate coperand=""></istate></istate></istate></istate></istate></istate></istate></istate></istate></istate></istate></istate></istate></istate><td></td><td></td><td></td><td></td></pre>				
LÍNKED_LIST [0.40025278] active: Void object_comparison first_element: Void object_comparison starts: BOOLEAN = Fine count: INTEGER = 0 []> starts: BOOLEAN = Fine count: INTEGER = 0 []> starts: BOOLEAN = Fine count: Itype=success'/> starts: Counce = 0 (]]> starts: Counce = 0 count: INTEGER = 1 []]> starts: BOOLEAN = False before: BOOLEAN = False councoundouousedents: False start: NTEGER = 1 (] start: NTEGER = 1 (] sta	<try_call feature="for</td><td>ce " type="LINKED_</td><td>LIST [ANY] "></try_call>			
<pre>22 first_element: Void object.comparison: BOOLEAN = False before: BOOLEAN = True after: BOOLEAN = False count: INTEGER = 0 >>>>>>>>>>>>>>>>>>>>>>>>>>>>>>>>>></pre>	LINKED_LIST [0x4002			
before: BOOLEAN = True after: BOOLEAN = False count: INTEGER = 0]] 38 39 30 30 31 tiem: INTEGER = 55]] 32 32 33 34 34 35 36 37 37 38 38 30 	22 first_element: Void			
<pre>count: INTEGER = 0) 8 (/operand>coperand>cinstance <1[CDATA[INTEGER.REF [0x40029AE0] 1 item: INTEGER = 55) 1 item: INTEGER = 55 () 1 item: INTEGER = 55 () 1 item: INTEGER = 1 0 LINKED.LIST [0x40029AE0] 1 diverse 3000284 1 diverse 300000040010284 2 diverse 30000004000584 2 diverse 30000004000584 2 diverse 30000004000584 2 diverse 3000000400584 2 diverse 300000040058 2 diverse 3000000040058 2 diverse 300000040058 2 diverse 3000000040058 2 diverse 300000040058 2 diverse 30000004058 2 diverse 300000040058 2 diverse 300000040058 2 diverse 30000004 2 diverse 3000000405 2 diverse 3000000405 2 diverse</pre>				
<pre>8 / i> 8 /(instance> 8 /(instance> 8 /(operand>coperand>c)instance <![CDATA[10 /(instance> 11 /(instance> 12 /(instance> 13 /(instance> 14 /(operand>c)operand> 15 /(instance> 16 /(instance> 17 /(instance> 18 /(instance> 19 /(instance> 10 /(</td><td></td><td>lse</td><td></td><td></td></tr><tr><td>NTECGER.REF [0x40029.AE0] item: NTEGER = 55 > </mstance> 4</mstance> 4</mstance> 4</mstance> </mstance> </mstance></td><td>]]></pre>				
<pre>11 tiem: INTECER = 55 11) </pre> <pre> 11 tiem: INTECER = 55 12 </pre> <pre> 2 (instance> 2 (instance> 2 (instance</pre> <pre> 2 (instance) 2 (instance) 3 (instance) 4 (instance) 5 (instance) 4 (instance) 5 (instance) 5 (instance) 5 (instance) 5 (instance) 5 (instance) 5 (instance) 6 (instance) 7 (</pre>				
<pre>M4 </pre> Valiable Constraints of the second s	31 item: INTEGER = 55]]>			
<pre><td>34 </td><td>ess'/></td><td></td><td></td></pre>	34	ess'/>		
coperand > slot > 2c/slot > instance [CDATA[LINKEDLJST [0x40025278] active: LINKABLE [ANY] [0x4011D7C8] first element: LINKABLE [ANY] [0x4011D7C8] object.comparison: BCOLEAN = False before: BCOLEAN = True after: BCOLEAN = True after: BCOLEAN = True after: BCOLEAN = True after: BCOLEAN = True (instance) (/instance) (/insta</td <td></td> <td></td> <td>1 '></td> <td></td>			1 '>	
$10 LINKED_LIST [0x40025278]active: LINKABLE [ANY] [0x4011D7C8]first.element: LINKABLE [ANY] [0x4011D7C8]before: BOOLEAN = Fulsebefore: BOOLEAN = Fulsebefore: BOOLEAN = Fulsecount: INTEGER = 1]]> //instance>//$		lot> <instance <!="" [cdata]<="" td=""><td></td><td></td></instance>		
<pre>33 object.comparison: BOOLEAN = False before: BOOLEAN = True after: BOOLEAN = True after: BOOLEAN = False 6 count: INTEGER = 1])> (/instance> coperand>cinstance <![CDATA[INTEGER_REF [0x40120BF0] item: INTEGER = 12]2])> (/instance> </operand>coperand>cinstance <![CDATA[INTEGER_REF [0x40120BF0] item: INTEGER = 12]2])> (/instance> </operand>coperand>cinstance <![CDATA[INTEGER_REF [0x40120BF0] item: INTEGER = 12]2])> (/instance> </operand>coperand>cinstance <![CDATA[INTEGER_ref [0x40120BF0] (/instance> </operand>coperand>cinstance <![CDATA[INTEGER_ref [0x40120BF0] colored] (/instance> </operand>coperand>cinstance //instance> </operand>coperand>cinstance <![CDATA[INTEGER_ref [0x40120BF0] (/instance> </operand>coperand>cinstance colored] (/instance> </operand>coperand>cinstance //instance> </operand>coperand>cinstance</operand>cinstance //instance> </operand>coperand>cinstance</operand>cinstance //instance> </operand>cinstance> //</td><td>40 LINKED_LIST [0x4002] active: LINKABLE [A</td><td>5278] NY] [0x4011D7C8]</td><td></td><td></td></tr><tr><td>after: BOOLEAN = False after: BOOLEAN = False b count: INTEGER = 1]> </ instance> </ operand>operand>instance <![CDATA[INTEGERIEF [0x40120BF0] item: INTEGER = 12]]> <math><!-- instance--> <!-- operand-->/operand> <math><!-- operand-->/operand> <!-- operand-->/operand> <math><!-- operand-->/operand> <math><!-- operand-->/operand> <!-- operand-->/operand> <math><!-- operand-->/operand> <!-- operand-->/operand> <math><!-- operand-->/operand> <!-- operand-->/operand> <math><!-- operand-->/operand> <!-- operand-->/operand> <!-- operand-->/operand> <!-- operand-->/operand> <!-- operand-->/operand> <!-- operand-->/operand>/operand> <!-- operand-->/operand>/operand> <!-- operand-->/operand>/</math></math></math></math></math></math></math></math></math></math></math></math></math></math></math></math></math></math></math></math></math></math></math></math></math></math></math></math></math></pre>	43 object_comparison: I	BOOLEAN = False		
<pre> </pre>	46 after: BOOLEAN = Fa count: INTEGER = 1			
99 1NTEGER.REF [0:40120BF0] item: INTEGER = 12 22]]> 21 > 22 > 23 > 24 > 25 <				
22]]> /instance> /instance> /instance> /instance> /instance> /instance> /instance> /instance> /instance> /instance>	49 49 INTEGER_REF 0 x40120BB			
<pre></pre>	52]]>			
<pre><meaning value="Precondition violated."></meaning> <tay '="" value="reliable"></tay> <tar '="" value="reliable"></tar> 37 Class / Object Routine failure . Fail 37 GERL_TYPE_IMP_2 feature_i-th @l 38 routine failure . Fail 39 Routine failure . Fail 31 FUNCTION_IMP call @2 call @2 32 From ERLFUNCTION) Routine failure . 34 From ERLFUNCTION) Routine failure . Fail 35 From ERLFUNCTION) 34 35 36 37 38 <</pre>				
$< class value='CHAIN'> < exception_trace> < ! [CDATA] Class / Object Routine Nature of exception Effect LINKED_LIST i_th @2 valid_key: < 000000040025278> (From CHAIN) Precondition violated. Fail GERL_TYPE_IMP_2 feature_i_th @1 < 000000004001B848> feature_i_th @1 < 000000004001B848> rout_obj_call_function < 000000004006BAB8> Routine failure. Fail FUNCTION apply @3 < 000000004006BAB8> Routine failure. Fail CO00000004006BAB8> Routine failure. Fail CO00000004006BAB8> Routine failure. Fail CO00000004006BAB8> (From ERLROUTINE) Routine failure. Fail CO00000004006BA18> (From ERLROUTINE) Routine failure. Fail CO00000004006BA18> (From ERLROUTINE) Routine failure. Fail CO00000004006BA18> (From ERLFUNCTION) Routine failure. Fail CO00000004006BA18> (From ERLFUNCTION) Routine failure. Fail CO000000040019030> Routine failure. Rescu CO000000040019030> Routine failure. Rescu Co000000040019030> Routine failure. Rescu$				
$ \begin{array}{c ccccccccccccccccccccccccccccccccccc$	<class value="CHAIN"></class>	, -		
$ \begin{array}{c} \begin{array}{c} \begin{array}{c} & \\ & \\ & \\ & \\ & \\ & \\ \hline \\ & \\ & \\ \hline \\ & \\ &$				
$\begin{array}{c} & \begin{array}{c} < 000000040025278 > \ (From CHAIN) & Precondition violated. & Fail \\ \hline \\ & \hline \\ \\ \\ & \hline \\ \\ & \hline \\ \\ \\ \\$	64			Effec
GERL_TYPE_IMP_2 feature_i_th @1 Routine failure. FUNCTION FUNCTION CO0000004006BAB8> rout_obj_call_function Routine failure. Fail Routine failure. FUNCTION FUNCTION CO0000004006BAB8> apply @3 Routine failure. Fail Fail Control Failure. FUNCTION FUNCTION_IMP Call @3 CO0000004006BA18> call @3 (From ERLROUTINE) Routine failure. Fail Fail Fail Control Failure. Function Fail Control Failure Call @2 (From ERLFUNCTION) Routine failure. Fail Fail Fail Control Failure. Fail Control Failure Call @2 (From ERLFUNCTION) Routine failure. Fail Fail Fail Control Failure. Fail Control Failure Call @2 (From ERLFUNCTION) Routine failure. Fail Fail Fail Fail Call_routine @6 Control Failure. Fail Control Failure Fail Fail Fail Fail Fail Fail Fail Fail				Fail
FUNCTION rout_obj_call_function Could of the second sec	GERL_TYPE_IMP_2 <000000004001B848>	feature_i_th @1	Routine failure.	Fail
FUNCTION apply @3 6 Routine failure. Fail 6 ERL_FUNCTION_IMP call @3 70 Call @3 Routine failure. 70 ERL_FUNCTION_IMP call @2 6 Call @2 Fail 70 TS_RT_INTERPRETER call_routine @6 71 Call_routine @6 Routine failure. 72 Fail Fail 73 Call_routine @6 74 Call_routine @6 75 Call_result> 76 Call_result>	FUNCTION <00000004006BAB8>	rout_obj_call_function	Routine failure.	Fail
PRLFUNCTIONIMP call @3 (From ERLROUTINE) Routine failure. Fail ERLFUNCTIONIMP call @2 (From ERLFUNCTION) Routine failure. Fail TS_RT_INTERPRETER call_routine @6 <pre></pre>		apply @3	Routine failure.	Fail
$ \begin{array}{c} \begin{array}{c} & \begin{array}{c} < 00000004006BA18 > (\mbox{From ERLROUTINE}) & \mbox{Routine failure.} & \mbox{Fail} \\ \hline \\ $	76	call @3		
S2 ERLFUNCTIONIMP call @2 <pre></pre>			Routine failure.	Fail
TS_RT_INTERPRETER call_routine @6 <pre></pre>	ERL_FUNCTION_IMP <000000004006BA18>		Routine failure.	Fail
]]> 88 	$\begin{array}{l} {\rm TS_RT_INTERPRETER} \\ < 0000000040019030 > \end{array}$	call_routine @6	Routine failure.	Rescu
 88 	85			

Listing 4.3: Log file of Example Interpreter Session

Listing 4.4: Bug in recursive feature



Listing 4.5: Interpreter Log Entry For LINKED_LIST.make bug

			0.00
<try_call feature<="" td="" type="LIN
<operands></td><td>[KED_LIST [ANY]"><td>e='make'></td><td></td></try_call>	e='make'>		
3 <operand><slot>145< LINKED_LIST [0x4070</slot></operand>	<pre><instance <![cdata<br="">06090]</instance></pre>	A[
active: Void 6 first_element: Vo object_comparison	oid 1: BOOLEAN = False		
9 after: BOOLEAN = count: INTEGER =	True		
]]> 12 <td>15></td> <td></td> <td></td>	15>		
<call_result type="</td"><td>'exception '></td><td></td><td></td></call_result>	'exception '>		
<pre>15 < meaning value = 'Cla</pre>	ass invariant violated.' h'/>	/>	
<recipient linki<="" td="" value="r
18<class value="><td></td><td></td><td></td></recipient>			
<pre>crass value = LINKI <exception_trace></exception_trace></pre>			
 21</td><td></td><td></td><td></td></tr><tr><td>Class / Object</td><td>Routine</td><td>Nature of exception</td><td>Effect</td></tr><tr><td>24 LINKED_LIST <000000040706090></td><td>make @2</td><td>not_both: Class invariant violated.</td><td>Fail</td></tr><tr><td>27 LINKED_LIST <000000040706090></td><td>make @2</td><td>Routine failure.</td><td>Fail</td></tr><tr><td>30 GERL_TYPE_IMP_1 <00000000408A3EC8></td><td>feature_make @1</td><td>Routine failure.</td><td>Fail</td></tr><tr><td>33 PROCEDURE <00000000408A7D08></td><td>rout_obj_call_procedur</td><td>e Routine failure.</td><td>Fail</td></tr><tr><td>36 PROCEDURE <00000000408A7D08></td><td>apply @3</td><td>Routine failure.</td><td>Fail</td></tr><tr><td>39 ERL_PROCEDURE_IMP <00000000408A7C70></td><td>call @3 (From ERL_ROUTINE)</td><td>Routine failure.</td><td>Fail</td></tr><tr><td>42 TS_RT_TEST_CLIENT <00000000408A34B8></td><td>call_routine @5</td><td>Routine failure.</td><td>Rescue</td></tr><tr><td>45 48			

Listing 4.6: TestStudio Log Entry For LINKED_LIST.make bug

	-			
driver->interpreter driver->interpreter 3 driver->interpreter driver->interpreter	: ["] : [LINKED_LIST [ANY]] : ["."]			
driver ->interpreter 6 driver ->interpreter driver ->interpreter driver ->interpreter 9]	: [" (] : [REFERENCE"145"]			
interpreter ->driver interpreter ->driver 12 interpreter ->driver	[multi-line-value- [multi-line-value- [status:"fail""6""mal [multi-line-value-	-end] ke""LINKED_LIST"" not_bot	h"]	
15 interpreter ->driver Effect] interpreter ->driver	[Class / Object	Routine	Nature of exception	
interpreter ->driver 18 interpreter ->driver Fail] interpreter ->driver		make @2	not_both: Class invariant violat] ed.
interpreter ->driver 21 interpreter ->driver Fail] interpreter ->driver		make @2	Routine failure.]
interpreter -> driver 24 interpreter -> driver Fail] interpreter -> driver		feature_make @1	Routine failure.]
interpreter -> driver 27 interpreter -> driver Fail] interpreter -> driver		rout_obj_call_procedure] Routine failure.	
interpreter -> driver 30 interpreter -> driver Fail] interpreter -> driver		apply @3	Routine failure.]
interpreter ->driver 33 interpreter ->driver Fail] interpreter ->driver		call @3 (From ERLROUTINE)	, Routine failure.]
interpreter -> driver 36 interpreter -> driver Rescue] interpreter -> driver	[TS_RT_TEST_CLIENT [<00000000408A34B8>	call_routine @5	Routine failure.]
interpreter ->driver 39 interpreter ->driver	[multi-line-value- [done:]	-end]		

Listing 4.7: Example to reproduce *LINKED_LIST.make* bug

```
local

ll: LINKED_LIST [ANY]

3 do

create ll.make

11.forth

6 ll.make

end
```

Listing 4.8:	Source code	for feature	LINKED_LIST.make
--------------	-------------	-------------	------------------

```
make is

2 -- Create an empty list.

do

before := True

5 ensure

is_before: before

end
```

Chapter 5

Planning Strategy

This chapter introduces a guided strategy to automatically satisfy non-trivial preconditions. The case is made that the random strategy is not suitable to satisfy non-trivial preconditions. A strategy using a planner is presented as a solution. First the strategy is demonstrated on a simple example by going through the steps manually. An object model is introduced which makes a general conversion mechanism possible. Finally, the implemented conversion mechanism is tested using an example and the results are discussed.

5.1 Motivation

While the implementation presented in Chapter 4 was very effective in that many bugs have been found in the tested classes, it also uncovered a limitation: features with non-trivial preconditions are hardly ever tested. Table 5.1 shows the call statistics of all features of class *LINKED_LIST* (taken from the EiffelBase library) that could not be tested all. The meaning of the columns is as follows:

- feature Name of feature that was tested.
- status Test status.
- #pass Number of calls that passed. Precondition and postcondition was satisfied.
- #fail Number of calls that failed. Precondition was satisfied, postcondition was violated.
- #inv. Number of times a feature was called but its body was not executed because of a precondition violation.
- **#bad resp.** Number of times the interpreter sent back a bad or no response at all.

The features from Table 5.1 could not be called because of various reasons:

• Feature default_pointer has not been tested because it is of type POINTER. POINTER is a class representing C pointers such as void*. Features dealing with such types are potentially much more harmful and thus excluded from testing. Since the introduction of the master/slave design this is less of an issue, because now a test case

feature	status	#pass	#fail	#inv.	#bad resp.
item	no valid calls	0	0	19	0
replace	no valid calls	0	0	26	0
remove	no valid calls	0	0	29	0
i_th	no valid calls	0	0	26	0
put_i_th	no valid calls	0	0	26	0
swap	no valid calls	0	0	39	0
duplicate	no valid calls	0	0	26	0
$default_pointer$	no calls	0	0	0	0
do_all	no valid calls	0	0	22	0
do_if	no valid calls	0	0	38	0
there_exists	no valid calls	0	0	32	0
for_all	no valid calls	0	0	27	0

Table 5.1: Features of LINKED_LIST that could not be tested

that causes its process to terminate can be recovered from. However, in order to call the features under test on "interesting" objects, a long life of the interpreter is still of benefit.

- The features do_all, do_if, there_exists, and for_all all take an agent as argument. Agents are objects representing partially or completely specified computations, a concept similar to *function pointers* and *closures*. TestStudio does not yet know how to create agents and is thus unable to call features which take agents as arguments.
- The other features *item*, *replace*, *remove*, *i_th*, *put_i_th*, *swap*, and *duplicate* have no property which would exclude them from testing, but they still were not called successfully. Listing 5.1 shows the interfaces of those features. The complete interface of class *LINKED_LIST* is shown in the Section A.3 of the appendix.

All untested features from the last group have preconditions stronger than True:

- item, replace, remove demand that the list's internal cursor is on a valid position, which implies that the list is not empty.
- *i_th*, *put_i_th* need an *INTEGER* called *i* which refers to a valid list index, which implies that the list is not empty.
- swap demands that the list's internal cursor is on a valid position, which implies that the list is not empty and need an INTEGER called i which refers to a valid list index.
- **duplicate** demands that the list's internal cursor is on a valid position, which implies that the list is not empty or that the cursor is positioned at the end of the list.

All but the last feature require a list that contains at least one element and a list-cursor positioned on one of the list's elements (i.e.: the query off returns False). Listing 5.2 shows how such a list can be constructed.

Listing 5.1: Interfaces of features from *LINKED_LIST* that have not been tested

```
item: G is
-- Current item
 2
         require
           not_off: not off
readable: readable
 \mathbf{5}
      replace (v: like item) is
-- Replace current item by 'v'.
 8
         require
           writable: writable
        ensure -- from ACTIVE
   item_replaced: item = v
11
14
     remove is
               Remove current item.
           -- Move current to right neighbor
-- (or 'after' if no right neighbor).
17
         require
           prunable: prunable
writable: writable
20
        ensure
           after_when_empty: is_empty implies after
23
      i_th (i: INTEGER): like item is
-- Item at 'i'-th position
           -- Was declared in CHAIN as synonym of '@'.
26
            --- (from CHAIN)
        require
29
            valid_key: valid_index (i)
      32
         require
35
           valid_key: valid_index (i)
        ensure
           insertion_done: i_th (i) = v
38
     swap (i: INTEGER) is
               Exchange item at 'i'-th position with item
           -- at cursor position.
41
                (from CHAIN)
         require
           not_off: not off
44
            valid_index: valid_index (i)
         ensure
47
           swapped_to_item: item = old i_th (i)
swapped_from_item: i_th (i) = old item
     duplicate (n: INTEGER): like Current
50

    Copy of sub-chain beginning at current position
    and having min ('n', 'from_here') items,
    where 'from_here' is the number of items

53
            -- at or to the right of current position
-- (from DYNAMIC_CHAIN)
56
         require
           not_off_unless_after: off implies after valid_subchain: n \ge 0
```

As trivial as it might seem for a human being, the random strategy was not able to satisfy the property not off. The contracts of a class help the reader to infer the semantics of that class. Unfortunately, in practice the contracts provided by the programmer are almost never sufficiently complete. To define sufficient completeness [Mey97] first defines what constitutes a correct ADT expression:

Definition: correct ADT expression

Let $f(x_1, \ldots, x_n)$ be a well-formed expression involving one or more functions on a certain ADT. This expression is correct if and only if all the x_i are (recursively) correct, and their values satisfy the precondition of f, if any.

Then [Mey97] defines sufficient completeness as:

```
Listing 5.2: Instructions to create a LINKED_LIST with the property not off
```

Definition: sufficient completeness

An ADT specification for a type T is sufficiently complete if and only if the axioms of the theory make it possible to solve the following problems for any well-formed expression e:

- **S1** Determine whether e is correct
- S2 If e is a query expression and has been shown to be correct under S1, express e's value under a form not involving any value of type T.

One problem why contracts are almost never sufficiently complete is the frame problem, which [BMR95] defines as follows:

Definition: frame problem

The inability to express that a procedure changes only those things it has to, leaving everything else unmodified.

It is common practice in Eiffel to assume that things that are not stated in the postcondition do not change. For example, feature *force* from class *LINKED_LIST* (see Listing 5.4), does specify that after the insertion the list contains one more element and that it now contains the inserted element. It does not state that all the other elements, which already were in the list previous to the insertion, remained the same and unchanged. At a first glance it might seem reasonable to let the planner make the same assumption.

However, as can again be seen in the class $LINKED_LIST$, the above assumption does not necessarily hold at all times. For example feature forth (see Listing 5.4) states index = old index + 1, but also has the effect that after the execution either not off or after holds. The property off holds if and only if at the end of the execution of forth if index > 0 and index <= count (see invariant of $LINKED_LIST$ in Listing A.2) holds. Since forth does not specify that count does not change, it could, with regards to the postcondition, reduce it, so that off would never hold. Since the name forth implies that the internal cursor moves forward one position, a human being implicitly assumes that the contained elements are not changed. An automatic reasoner however cannot infer this fact without an understanding of the English language. Thus a planner needs to assume that everything not mentioned in the postcondition can change. As discussed in Section 5.5.3, the planner does assume that an object can only change its direct attributes. While this is not true in general, it helps to reduce the amount of uncertainty.

Listing 5.3: Feature LINKED_LIST.force

Listing 5.4: Feature LINKED_LIST.forth

1	forth
	Move cursor to next position.
	require from LINEAR
4	not_after: not after
	ensure then from LIST
	$moved_forth: index = old index + 1$

Because of the uncertainty in postconditions, it is in general not possible to automatically infer a sequence of instructions that will deterministically fulfill a given precondition, even though such a sequence exists. However, the contracts still bear hints as to what routes can not be successful at all. For example, feature *wipe_out* (see Listing 5.5), which removes all elements from a list, states *is_empty* in its postcondition, which implies (through the classes invariant) count = 0. Thus, it can be inferred from the contract that to increase the number of elements in the container *wipe_out* is counter-productive.

Listing 5.5: Feature LINKED_LIST.wipe_out

5.2 Bifrost, A Planner

As described in Chapter 2, a universal planner extracts a universal plan from a planning problem. A problem consists of the planning domain, the initial states and the goal states. A planning domain consists of state variables and actions that change the variables. An action has a *precondition* clause which specifies from what states the action may be called, and an *effect* clause which specifies how the action changes the state. In the bifrost problem language (*extNADL*), an action, furthermore, has a *modifies* clause which states what variables can be changed by the action.

An extracted universal plan tells which action to call in what state in order to reach one of the goal states. The main concept behind the planning strategy is to create a planning problem from Eiffel source code. The planning domain is created from the classes involved, the goal state is the precondition to be reached, and the initial state is a state where no object has been created yet. Bifrost, the planner used in the implementation, is based on Binary Decision Diagrams and thus limited to finite state domains. Since Eiffel programs are Turing complete, the planning problem is only an abstraction of the original. The amount of precision used for references and integers can be selected at runtime. Negative numbers are currently not supported. The ideas from $[DHJ^+01]$ could be used to improve to current abstraction mechanism. The experiments for this thesis have been run with a precision of 2 bits for both integers and references. The loss of precision is acceptable because a tester does not prove the correctness of software but it proves the presence of defects instead. Due to the loss of precision, even if a strong solution can be found, for completely deterministic source code, the resulting test case is not necessarily valid. A valid test case here means a test case that executes the feature under test (without violating its precondition). To remedy this an Eiffel interpreter is used to execute the test case. Since the interpreter works with the original source (without any precision loss) it can decide whether a test case is valid or not.

5.3 Manual Problem Creation

The planner needs a planning problem to extract a plan, so the Eiffel source code has to be converted to a planning problem. The planning problem is formulated in the extNADL language. extNADL is significantly different from Eiffel. Table 5.2 shows the main differences. To highlight the problems present in converting Eiffel to extNADL, a hand-written plan for the problem of satisfying *not off* (the precondition that could not be satisfied by the random strategy) is presented first. To make things even more simple, instead of the class *LINKED_LIST*, the class *SIMPLE_LIST* (see Listing 5.6) is used. A general translation method is described in Section 5.5.

Planning Domain	Eiffel
 Static memory (finite number of variables) Actions with no arguments Only natural numbers and booleans (no composite types) Limited, side-effect free and non recursive expressions 	 Dynamic memory management (dynamic object creation) Routines with arbitrary many arguments Integers, floating point values, composite objects, references, Multiple inheritance (respectively multiple dispatch) non-functional, recursive expressions



The complete process from Eiffel source code to a universal plan is shown in Figure 5.1.

The Eiffel source code is converted into a planning problem, then the planner is asked to extract a plan from the problem. Note that for the *SIMPLE_LIST* example the conversion from Eiffel to extNADL was done by hand.

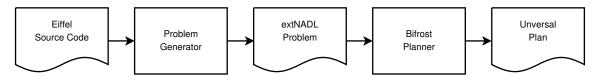


Figure 5.1: Plan Generation

5.3.1 Eiffel Source Code

1 class SIMPLE_LIST

Listing 5.6 shows a stripped down version of the class *LINKED_LIST* called *SIMPLE_LIST* where no manual frame information has been added. It is too simple to even handle to most important job of a list: to store objects. Nevertheless it is powerful enough to expose the obstacle that prevented the random strategy from testing several features of the class *LINKED_LIST*: it can represent the property off and features the two commands (force and finish) that are needed to create a list where off does not hold.

Listing 5.6: SIMPLE_LIST

```
feature -- Queries
 4
     index: INTEGER
        - Index of item at current cursor position
7
     count: INTEGER
        - Number of items in this list
10
     is_last: BOOLEAN
       -- Is internal cursor on the last item?
13
     off: BOOLEAN
        - Is internal cursor not at a valid position?
16
  feature -- Commands
19
    force
        - Add an element.
     ensure
22
      count = old count + 1
     finish
25
       -- Move internal cursor to last item.
     ensure
       count > 0 implies is_last
28
  invariant
31
    count \ge 0
     index >= 0
     index <= count + 1
     is_{last} = ((count > 0) and (index = count))
off = ((index = 0) or (index = count + 1))
34
37 end
```

5.3.2 ExtNADL Problem

Listing 5.7 shows a hand written planning problem for $SIMPLE_LIST$ with the goal state $\neg off$. See Chapter 2 for a brief description of the extNADL syntax. A problem consists of five clauses:

- **VARIABLES** The four Eiffel attributes of class $SIMPLE_LIST$ are translated to extNADL variables. The Eiffel type BOOLEAN has a direct equivalent in extNADL, the type bool, while the type INTEGER doesn't. The extNADL type nat(x), which represents natural numbers with the precision x, is used to represent INTEGER. A better solution would be to introduce a new type in extNADL representing signed numbers, but due to time constraints this has not been implemented.
- **SYSTEM** The two Eiffel commands *force* and *finish* have been translated to extNADL actions. Notice that the effect clause is a conjunction of the postcondition and the invariant, since extNADL does not feature the invariant concept. The modifies clause is present only in extNADL and has been set according to the commands implementation and not their contracts. Because the modifies clause has been set by hand the frame problem has been solved.
- **ENVIRONMENT** Bifrost is able to create plans for systems with multiple agents that can act concurrently. Currently only single threaded test cases are considered and this feature is not needed.
- **INITIALLY** The initial state is taken from the list's implementation, not from the contract.
- **GOAL** The goal consists of every state in which $\neg off$ holds. This is directly derived from the condition the random strategy had problems with.

5.3.3 Universal Plan

Table 5.3 shows the strong solution that bifrost extracted from this planning problem. The table tells what action can be called in what state to reach one of the goal states. The values represent bit patterns; a star (" \star ") represents both 0 and 1. Executing the solution leads to the following path:

- 1. The initial state is $count = 0 \land index = 0 \land \neg is_last \land off$. The solution suggests to execute force.
- 2. The state now changed to $count = 1 \land index = 0 \land \neg is_last \land off$. The solution suggests finish.
- 3. A goal state was reached: $count = 1 \land index = 1 \land is_last \land \neg off.$

Note that a strong solution can only be extracted because the problem was created by hand. It contains information that cannot be inferred form the source code automatically: Eiffel programmers usually only state, in the postcondition, those things that change and

```
VARIABLES
  2
          nat(2) count
          nat(2) index
bool is_last
 \mathbf{5}
          bool off
 8 SYSTEM
        agt: list
11
        force
            mod: count
            pre: true
14
            eff:
                       (count' = count + 1) / 
                f: (count '= count + 1) / (
(count '+ 1 > 0) / (
(index '+ 1 > 0) / (
(index ' < count '+ 2) / (
(is_last ' <=> ((count '> 0) / (index '= count '))) / (
(off ' <=> ((index '= 0) / (index '= count '+ 1)))
17
20
         finish
            mod: index, is_last, off
23
                     true
                re: true
ff: (count' > 0) => (is_last ' = 1) /\
(count' + 1 > 0) /\
(index' + 1 > 0) /\
(index' < count' + 2) /\
(is_last' <=> ((count' > 0) /\ (index' = count'))) /\
(eff' <=> (/index' = 0) /\ (index' = count'))) /\

             off ·
26
29
                 (off ' \ll ((index' = 0) / (index' = count' + 1)))
32 ENVIRONMENT
    INITIALLY
       count = 0 /\ index = 0 /\ off /\ ~is_last
35
    GOAL
38
        ~ off
```

Listing 5.7: Problem for SIMPLE_LIST

not those that don't. As discussed above, it needs to be assumed that a routine changes potentially anything, except if it states otherwise. An automatic problem generator would need to put all variables into the modifies clause. If the modifies clauses in the *SIM-PLE_LIST* problem would list all variables, no strong solution could have been extracted. Extracting a weak solution leads to further problems, because it assumes that everything uncertain will act in favor of the agent. Features inherited from the default ancestor ANY often have no postcondition (which is equivalent with a *True* postcondition), for example the feature *print*. In practice those features need to be included for planning since they are part of the interface of every class. A weak solution extracted from a problem that includes actions that have the postcondition *True* (such as *print*) will always suggest the execution of *print* regardless of the goal. The *True* postcondition restricts nothing and per weak solution definition it is assumed to act in the agents favor (i.e.: reach the goal immediately).

Furthermore, the current problem only represents the very simple class SIMPLE_LIST and it cannot be easily extended to represent the much more complex class LINKED_LIST. There is no notion of *object*, *object creation*, *reference* or *polymorphism*. A list contains references to objects of many types like CURSOR to store the internal cursor position. CURSOR is only an abstract class, LINKED_LIST uses the CURSOR descendant LINKED_LIST_CURSOR internally. A general approach must be able to represent this and is described in Section 5.5.

count	index	is_last	off	
00	*0	0	1	force
01	**	*	1	finish
$1\star$	**	*	1	finish

Table 5.3: Strong solution for SIMPLE_LIST

5.4 Dealing with Uncertainty

Before introducing a general object model, in the next section, uncertainty in postconditions is discussed. An object model (while necessary for a general conversion mechanism) is complex and would only distract from the problems stemming from uncertainty. As mentioned earlier, the problem shown in Listing 5.7 was manually tuned to contain a strong solution. Listing 5.8 shows the same problem, except that every action can modify every variable. This is the model obtained when frame information is not available. The extracted weak solution is shown in Listing 5.4. Note that a strong solution does not exist for this problem. Executing this solution is less straightforward:

- 1. The initial state is $count = 0 \land index = 0 \land \neg is_last \land off$. The solution suggests to execute add or finish. The solution has no preference for either. Executing finish does not change the object state, only force is effective in this state. When the test is run repeatedly and in case of multiple suggested actions one is chosen randomly eventually force will be executed in this state.
- 2. (After executing force) the state now changed to $count = 1 \land index = 0 \land \neg is_last \land off$. The solution suggests finish.
- 3. The goal state was reached: $count = 1 \land index = 1 \land is_last \land off$

count	index	is_last	off	
0*	**	*	1	force
10	**	*	1	force
**	**	*	1	finish

Table 5.4: Strong solution for second SIMPLE_LIST problem

If the goal is strengthened to $\neg off \land count = 2$ and the precision is increased to 3 bits an even bigger problem shows. Listing 5.9 shows the new problem; Table 5.5 the new weak solution.

In the start state $count = 0 \land index = 0 \land \neg is_last \land off$ only finish is suggested. Executing the solution the goal can never be reached. There are two problems here:

• The action *finish* is suggested in the start state. Executing it has no effect to the state of the list. Why does the solution suggest it then? The planner only knows the

```
VARIABLES
       nat(2) count
 3
       nat(2) index
bool is_last
 6
       bool off
   SYSTEM
 9
      agt: list
      force
12
        mod: count, index, is_last, off
        pre: true
eff: (cou
                (count' = count + 1) / 
           f: (count '= count + 1) / \
(count '+ 1 > 0) / \
(index ' + 1 > 0) / \
(index ' < count '+ 2) / \
(is.last ' <=> ((count '> 0) / \ (index '= count '))) / \
(off ' <=> ((index '= 0) \/ (index '= count '+ 1)))
15
18
21
      finish
        mod: count, index, is_last, off
         pre:
              true
           24
         eff:
27
           (off ' <=> ((index ' = 0) \/ (index ' = count ' + 1)))
30
   ENVIRONMENT
33 INITIALLY
     count = 0 /\ index = 0 /\ off /\ is_last
36 GOAL
      ~ off
```

Listing 5.8:	Second	SIMPLE	LIST	Problem
--------------	--------	--------	------	---------

count	index	is_last	off	
001	***	*	*	force
00*	***	*	*	finish
010	***	*	1	finish
011	***	*	*	finish
$1 \star \star$	***	*	*	finish

Table 5.5: Strong solution for third SIMPLE_LIST problem

planning problem and not the real list implementation. The postcondition of *finish* is too weak. An implementation that would add several elements to the list and then move the cursor to the last one would not violate the postcondition of *finish*. Per definition the weak solution assumes everything uncertain to be in favor of reaching the goal. Thus the planner suggests *finish*.

• Even though *force* is perfectly suited to be executed in the initial state, it is *not* suggested. The planner extracts the weak solution via a backwards breadth-first search. Starting with the goal states, it calculates pre-images and stops when either a fix point or one of the goal states has been reached. According to the domain, *finish* could be implemented in a way to reach the goal state in only one step. The planner only extracts the shortest optimistic path. Starting from the goal states, the planner find that *finish* can lead from a start state directly to a goal state in its first

```
VARIABLES
  2
          nat(3) count
          nat (3) index
bool is_last
 \mathbf{5}
          bool off
 8 SYSTEM
        agt: list
11
        force
            mod: count, index, is_last, off
            pre: true
                      (count' = count + 1) / 
14
            eff:
                f: (count = count = 1) / (
(count ' + 1 > 0) / (
(index ' + 1 > 0) / (
(index ' < count ' + 2) / (
(is_last ' <=> ((count ' > 0) / (index ' = count '))) / (
(off ' <=> ((index ' = 0) / (index ' = count ' + 1)))
17
20
         finish
            mod: count, index, is_last, off
23
                     true
                re: true
ff: (count' > 0) => (is_last ' = 1) /\
(count' + 1 > 0) /\
(index ' + 1 > 0) /\
(index ' < count' + 2) /\
(is_last ' <=> ((count' > 0) /\ (index ' = count'))) /\
(eff ' <=> ((index' = 0) /\ (index ' = count'))) /\

             eff:
26
                 \left( \text{off}' \ll \left( (\text{index}' = 0) \right) \right) 
29
32 ENVIRONMENT
    INITIALLY
       count = 0 /\ index = 0 /\ off /\ ~is_last
35
38
       ^{\circ} off /\ count = 2
```

Listing 5.9: Third SIMPLE_LIST Problem

backward step. Thus the planner stops after one iteration. Why is *force* contained in the table at all? Because, according to its postcondition, it could be implemented not only to add one element, but also to move the cursor to the last position. Note however that the postcondition explicitly states that exactly one element is added. Thus *force* cannot be implemented to reach the goal in one step. The action *force* is in the table because it can reach the goal when already one element is inserted.

5.4.1 Planning with Learning

The weak solution extraction algorithm is too optimistic. Many routines from ANY have True as their postcondition. The weaker the postcondition, the worse the effect of the planner's optimism. Every class implicitly or explicitly inherits from ANY. These inherited routines alone make the weak solution extraction algorithm ineffective for all practical purposes. Since the testing process has to be completely automatic, strengthening the postconditions in the Eiffel source code by hand is not possible. They can, however, be strengthened in the problem automatically: the interpreter, while executing a plan, can record the state transitions. When a given solution could not reach the goal, the recorded transitions can be feed back to the problem. The following steps describe the new planning with learning algorithm:

- 1. A planning problem is created from the Eiffel source code.
- 2. A weak solution is extracted from the problem.

- 3. The solution is executed and the state transitions are recorded: The object state of every feature execution is recorded before (state) and after the execution (state').
- 4. If, after a certain number of feature executions, the goal is reached, the process stops and the feature can now be tested. If the goal could not be reached the recorded state transitions are added to the problem: Let post_i be the postcondition of a feature of the current domain: the new postcondition is then defined as: $\text{post}_{i+1} := \text{post}_i \land (\text{state} \to \text{state'})$
- 5. Go to Step 2.

If, after a certain number of iterations, the goal is still not reached the process ends. Note that currently the domain only describes a single list object. When using the object model, which is described in Section 5.5, multiple objects can be represented. There, all objects of the same type and state are assumed to behave equal. Taking the list problem from Listing 5.9 and its solution from Table 5.5, only force would ever be suggested for execution. The recorded transition would be (count = $0 \land index = 0 \land off \land \neg is_last$) \rightarrow (count' = $0 \land index' = 0 \land off' \land \neg is_last'$). Augmenting the problem with this recording results in the problem shown in Listing 5.10. The corresponding solution is shown in Table 5.6. Note that, in general, routines are not required to be deterministic. The postcondition augmentation assumes deterministic behavior. In practice only very few routines are non-deterministic. Thus the augmentation will work in most situations.

Listing 5.10: Fourth SIMPLE_LIST Problem

```
1 VARIABLES
           nat(3) count
           nat(3) index
 4
                    ís_last
           bool
           bool off
    SYSTEM
10
         agt: list
         force
            mod: count, index, is_last, off
13
             pre: true
             pre: true
eff: (count' = count + 1) /\
  (count' + 1 > 0) /\
  (index' + 1 > 0) /\
  (index' < count' + 2) /\
  (is_last' <=> ((count' > 0) /\ (index' = count'))) /\
  (fis_last' <=> ((count' = 0)) /( (index' = count'))) /\
  (fis_last' <=> (fis_last')
16
19
                  (off ' <=> ((index ' = 0) \setminus/ (index ' = count '
         finish
22
             mod: count, index, is_last, off
             pre: true
                e: true
f: (count' > 0) => (1s-res.
(count' + 1 > 0) /\
(index' + 1 > 0) /\
(index' < count' + 2) /\
(is_last' <=> ((count' > 0) /\ (index' = count' + 1))) /\
(off' <=> ((index' = 0) /\ (index' = count' + 1))) /\
((count = 0 /\ index = 0 /\ off /\ 'is_last) =>
(count' = 0 /\ index' = 0 /\ off' /\ 'is_last'))

                           (count' > 0) \Rightarrow (is_last' = 1) / 
             eff:
25
28
31
    ENVIRONMENT
34
    INITIALLY
        count = 0 / index = 0 / off / ~is_last
37
    GOAL
          off / \subset count = 2
```

count	index	is_last	off	
000	000	0	1	force
001	***	*	*	force
00*	***	*	*	finish
010	***	*	1	finish
011	***	*	*	finish
$1 \star \star$	***	*	*	finish

Table 5.6: Strong solution for fourth SIMPLE_LIST problem

The new solution now suggests force both with an empty list and a list with one element. Although it still suggests paths that do not lead to the goal state, the correct path is now included. Selecting a random action in states where multiple actions are suggested will eventually reach the goal.

5.5 A General Object Model in the Planning Domain

The generated planning problems must have a notion of object. extNADL doesn't have such a concept. To solve this, an object model is placed on top of extNADL. This is similar to what a compiler for an object oriented language does when compiling to native code. The language a computer directly understands does not have a notion for objects either. Since the planning domain must be finite state, the maximal number of objects possible is limited as well. Object state is stored in *slots*. With a (selectable) reference precision of *n* there are 2^n slots available. Their indexes range from 0 to $2^n - 1$. A slot with the index *x* has the following variables:

- A boolean variable (named *is_alive_x*) that tells if the slot contains an object.
- A natural number called *type_id_x* that contains the (dynamic) type of the object stored in this slot.
- A variable for each argument-less query of every included Eiffel type.

5.5.1 Example

Listing 5.11 shows two simple classes. Class FOO has two integer attributes that can be incremented and decremented. Class BAR has a reference to an object of type FOO. The corresponding object model can been seen in Figure 5.2. Note that Figure 5.2 shows only the storage aspect of the model, not the behavioral. A complete example is discussed in Section 5.6.

Four things are worth noting:

1. The model does not use memory in most ergonomic way, but instead focuses on simplicity and readability. With the current model every type has storage for every (argument-less) query for every type. At one time only one object of a given type

```
class interface FOO
 3 feature
      i : INTEGER
     j : INTEGER
   feature
 0
      increase_i
         ensure
12
            i = old i + 1
      decrease_i
15
        \begin{array}{r} \text{ensure} \\ \text{i} = \text{old} \quad \text{i} - 1 \end{array}
      increase_j
18
         ensure
            j = old j + 1
21
      decrease_j
          ensure
             j = old j - 1
24
   end
27
   class interface BAR
30 feature
      ref: FOO
33
  end
```

Listing 5.11: Example classes for object model

can be stored in a slot. As soon as more than two types, each with more than 0 argument-less queries, are modeled there are unused variables.

- 2. The current model does not support queries with arguments. On first sight it seems easier to only store attributes in the model and retrieve the result of functions via actions. Functions are often used in Eiffel expressions. The planning language does not have a notion of functions and thus Eiffel expressions that contain calls to functions can not be translated. In this model, argument-less queries (i.e.: attributes and functions without arguments), are both treated as storage and can be used in expressions. Boolean expressions that contain functions with arguments are converted to *true* since they are not yet supported.
- 3. References are stored as natural numbers. The value of the number is the slot number of the object that is referenced.
- 4. The actual implementation does not use class and feature names to build an attribute variable. Instead, the identifier numbers assigned by the Eiffel parser are used. This is because type and feature names are not trivially convertible to extNADL identifiers. (For example a generic type contains square brackets, which are not allowed in extNADL identifiers.)

5.5.2 The Type **NONE**

In the extNADL object model, to represent that a reference is not attached to any object the variable is assigned the value 0. In Eiffel, unlike in many other object oriented

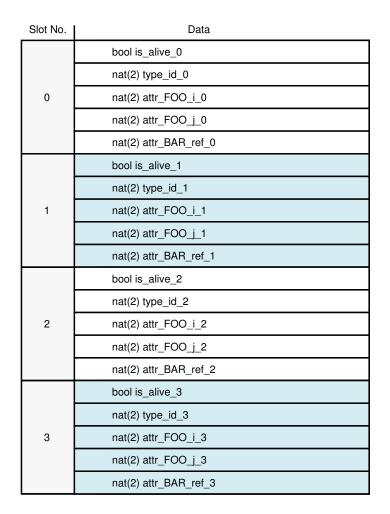


Figure 5.2: Object Model

languages, the type hierarchy is a lattice. As illustrated in Figure 5.3, every type inherits from *ANY*. Class *NONE* inherits from every type. Class *NONE* is of course not a real class, but rather a concept. In every system there is exactly one object of type *NONE* which can be accessed via the keyword *Void*. *Void* serves a similar purpose as *null* in Java, but it does not need a special rule in the type system. Since *NONE* conforms to every class in a given system, its sole instance referenced via *Void* can be assigned to any entity.

In the extNADL object model the object referenced by **Void** does not need special treatment either: The *INITIAL* clause simply states that no object is alive, except the one in slot 0 whose type is *NONE*. Assuming the id 0 for type *NONE* this can be written as alive_ $0 \wedge (type_0 = 0) \wedge \neg alive_1 \wedge \neg alive_2 \wedge \neg alive_3$.

5.5.3 Routines

Figure 5.2 only shows the variable declarations for the domain. Eiffel routines are converted to actions, but instead of one action per Eiffel routine, $2^n - 1$ actions per routine are

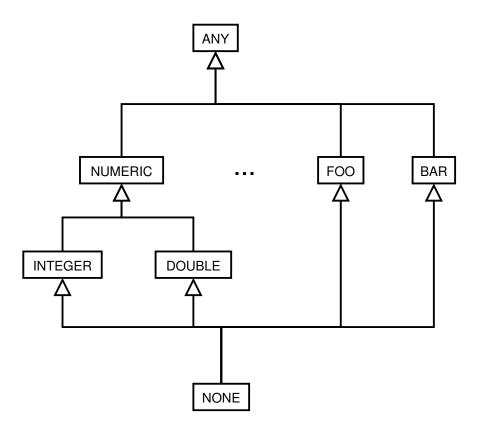


Figure 5.3: Eiffel Type Lattice

created (where n is precision for references). The subtraction by one is an optimization because the object referenced by **Void** has no public features. It might seem strange that every slot, except the first one, has its own set of actions. The frame problem forces such drastic measures. Every action needs a modifies clause which states what variables can be modified by its action. The more variables there are in a modifies clause, the more uncertain is the effect of its action. To keep the number of variables in the modifies clause limited, it is assumed that a routine can only modify the attributes from the object it has been called on (which is in general not true). This can only be expressed if there is an action per slot. Class *FOO* has four routines, with a reference type precision of two bits, hence 12 actions need to be generated.

Modifies Clause – lists all variables representing attributes. Note that this makes the planner assume that an object only modifies its own attributes. Of course in general an object can modify not only its direct attributes, but also the attributes of its attributes (recursively). However, we expect that in practice the above assumption will hold for many problems. The limitation was introduced to reduce uncertainty. Without this reduction of uncertainty, extracted plans get too optimistic. A routine would be assumed to possibly change all attributes of all instances not mentioned in the routines postcondition, even though those instances are completely decoupled.

Precondition Clause – an action representing a routine of object *target* must only be

called if the object in slot target is alive and its type includes the routine in question. Additionally the precondition of the routine must hold. The precondition of an action representing a routine is: alive_target \land type_target = type_id \land routine_precondition.

Effect Clause – an action representing a routine has the routine's postcondition as effect.

5.5.4 Creation Routines

Creation routines are handled similar to regular routines:

- Modifies Clause an action representing the creation procedure of object *target* lists all variables representing the objects attributes, *alive_target*, and *type_target*.
- Precondition Clause an action representing a routine of object target must only be called if the object in slot target is alive and its type includes the routine in question. Additionally the precondition of the routine must hold. The precondition of an action representing a routine is: alive _target ∧ type _target = type _id ∧ routine _precondition
- Effect Clause an action representing a routine has the routine's postcondition as effect and alive_target \land type_target = type_id.

5.5.5 Expressions

To generate a problem, expressions need to be converted from Eiffel to extNADL in various places:

- Precondition clauses
- Effect clauses
- Initial states clause
- Goal states clause

The lack of references also shows when converting expressions from Eiffel to extNADL. As a result, extNADL expressions are often much longer than their counterpart in Eiffel. Let's assume that the precondition of a routine from class FOO is i = const, where const is an arbitrary natural number. The first row in Table 5.7 shows its translation to extNADL. target is assumed to be the slot id of the action. In this conversion the extNADL expression is not any more complex than its Eiffel counterpart. As soon as references come into play the extNADL expressions start to grow. For example, assume a precondition of a routine in class BAR states ref.i = const. Again, const is assumed to be a constant, target the slot id of the action using a conjunction of implications is needed. Such quantifications significantly increases the size of the underlying BDD and affect the performance of the solution extraction.

Eiffel uses keyword **old** (in postcondition expressions) to identify the state of an entity before the execution of a routine. In extNADL primed variables (" \prime ") are used to identify the state of a variables after the execution of a feature. Additionally Eiffel allows the

Eiffel	extNADL
i = const	$i_target = const$
ref.i = const	$(ref_target = 0 \rightarrow (i_0 = const)) \land$ $(ref_target = 1 \rightarrow (i_1 = const)) \land$ $(ref_target = 2 \rightarrow (i_2 = const)) \land$ $(ref_target = 3 \rightarrow (i_3 = const))$

Table 5.7: Expression Conversion

old keyword as a prefix operation on an arbitrary expression, whereas in extNADL only variables (and not expressions) can be primed. An expression converter has been implemented that walks an Eiffel expression from its leaves to its root node and creates the corresponding extNADL expression. Because of time constraints not all Eiffel expressions are supported (e.g.: agent expressions, expressions containing primitive types other than *INTEGER* and *BOOLEAN*, expressions containing function calls that take arguments). Unsupported boolean expressions (in extNADL all top level expressions are boolean) are converted to *true*. Such a conversion makes the generated domain too optimistic. It adds infeasible paths to the solution, which have to be detected by the interpreter. Replacing unsupported expressions with *false* would yield in more pessimistic domains. Using *false*, many problems would not contain a solution at all, which is clearly the worse scenario.

5.6 The COUNTER Example

The implemented algorithm has been tested on the Eiffel class shown in Listing A.3. Class *COUNTER* has two integer attributes: *i* and *j*. Each integer attribute has two commands to increase and decrease the value. Note that the frame problem not only is present in the routines inherited from class *ANY* but also in the commands from class *COUNTER*. The feature to test is foo. Its precondition is $(i = j - 2) \land (i > 0)$.

The problem generated in the first iteration is shown in Listing A.4. To reach the goal, the initial problem has been augmented 5 times with transitions recorded during execution. The execution paths are shown in Section A.6.

Chapter 6

Conclusion and Outlook

Contract based testing promises to be an effective new testing method. Supplementing rather than replacing traditional unit testing, contract based testing provides a low entry barrier to testing. In this work we proposed two strategies for automatically testing Eiffel programs. Based on the work from Greber and Ciupa and the idea of contract based testing, we described a robust random strategy and a planning-based strategy. While the robust random strategy proves to be very effective, it falls short on routines with strong preconditions. Even though the planning-based strategy is not yet complete enough for practical usage, it promises to step in where the random strategy falls short.

6.1 Master/Slave Design

The master/slave design moved logic from the process that executes the tests, to the controlling GUI process. This change required the implementation of a special purpose interpreter and a reflection library generator. We showed that with the new design, the tester can recover from fatal errors. Our experiments prove that a slightly modified random strategy together with the master/slave design can reveal bugs in real world classes. Testing two classes and a total of 214 features the new implementation revealed bugs in 11 features. Both classes were taken unmodified from production quality libraries. The fact that we found several real bugs in this two classes is clear evidence of TestStudio's potential.

The interpreter and reflection library generator we implemented as part of this thesis and lack support for infix features, default creation procedures and agents. The reflection library generator is not dependent on other parts of the TestStudio code base. Further work on the generator would not only benefit TestStudio but might also interest other Eiffel projects that need a more complete reflection facility.

6.2 Planning Strategy

Features with strong preconditions present a problem to the random strategy. For such features a more guided approach is necessary. The proposed planning strategy borrows techniques from the planning and model checking domains. Because of the inherent complexity, automated reasoning about software system is infeasible without accepting a loss

of precession. The planning-based strategy abstracts the Eiffel source code to a (less precise) planning problem. The interpreter validates potential solutions by executing them. To overcome the uncertainty present in contracts, we combined planning with learning. The implementation is not yet complete enough for real world classes. Its main limitation is the lack of support for routines with arguments. However the strategy showed promising results on the *COUNTER* example. The contracts for the class *COUNTER* exposes the typical uncertainties present in Eiffel contracts. Conventional planning algorithms such as the weak and strong solution extraction algorithms failed at extracting a useful plan. However, the combination of the weak solution extraction algorithm in conjunction with learning solved the problem in only 6 planning/learning iterations.

6.3 Future Work

Using specification in the form of preconditions, postconditions and invariants to automatically generate test cases is an active research topic. Korat [BKM02] uses an interesting approach that emphasizes good input-data coverage, while the focus of TestStudio lies on good feature coverage. A combination of both approaches seems promising. Work by Christian Rilke at the ETH Zurich regarding coverage analysis is currently underway which can be seen as a first step in this direction.

Recently research has gone into program abstraction for the purpose of finite state verification. The abstraction algorithm used by the planner-based strategy could greatly benefit from the ideas proposed in [DHJ⁺01]. The transition recording, which is needed to augment plans could be generalized to automatically detect stronger contracts as described in [ECGN99].

To limit uncertainty the planning strategy currently assumes that an object can only assign to its own attributes. This assumption is true in many cases, but not all. A more sophisticated approach could weight transitions caused by actions. In practice routines change very little compared to the complete state. A possible weighting strategy is: the more attributes and the further away those attributes, the more a transition costs. A planner can then look for the cheapest instead for the shortest path to a goal state. Such an approach could remove the assumption that a routine only changes its own attributes, without increasing uncertainty too much. The planner we use currently, does not support actions with arguments. Eiffel routines with arguments could be supported by emulating arguments as global variables. Alternatively a different planner or model checker that more closely supports the Eiffel concepts could be used.

We expect contract based testing to supplement traditional unit testing. Good integration of contract based testing and unit testing would be very desirable. TestStudio could be extended to extracting minimal counter examples [Zel99] based on failed test cases. It could then ask the user if the counter example should be added to the existing unit test suite automatically.

We are certain that the idea of contract based testing will help programmers to detect bugs better and earlier. Even though TestStudio is relatively new and much remains to be done, the results already look very promising.

Appendix A

Listings

A.1 TestStudio Project File for Class *LINKED_LIST*

(<	?xml version="1.0" encoding="ISO8859-1" ?>
	2 <	<pre>cproject_settings></pre>
		<pre><pre>cproject_name> xxx </pre></pre>
		<pre><pre>project_dir> /tmp/ </pre></pre>
	5	<pre><ace_file> /home/aleitner/src/eclipse_workspace/test_studio/test_libraries/librarybase.ace </ace_file></pre>
		ace_file>
		<test_scope></test_scope>
		<cluster_selection></cluster_selection>
	8	<cluster> list </cluster>
		<class_selection></class_selection>
	11	<cluster></cluster>
		<name> list </name>
		<classes></classes>
	14	<class_name> LINKED_LIST </class_name>
		classes
	17	class_selection
		<feature_selection></feature_selection>
		<class></class>
	20	<name> LINKED_LIST </name>
		<features></features>
		<feature_name> item </feature_name>
	23	<feature_name> first </feature_name>
		<feature_name> valid_cursor </feature_name>
		<feature_name> go_to </feature_name>
	26	<feature_name> replace </feature_name>
		<feature_name> remove </feature_name>
		<feature_name> make (creation) </feature_name>
	29	<feature_name> last </feature_name>
		<feature_name> index </feature_name>
		<feature_name> cursor </feature_name>
	32	<feature_name> count </feature_name>
		<feature_name> readable </feature_name>
		<feature_name> after </feature_name>
	35	<feature_name> before </feature_name>
		<feature_name> off </feature_name>
		<feature_name> isfirst </feature_name>
	38	<feature_name> islast </feature_name>
		<feature_name> full </feature_name>
		<feature_name> is_inserted </feature_name>
	41	<feature_name> start </feature_name>
		<feature_name> finish </feature_name>
		<feature_name> forth </feature_name>
	44	<feature_name> back </feature_name>
		<feature_name> move </feature_name>
		<feature_name> go_i_th </feature_name>
	47	<feature_name> put_front </feature_name>
		<feature_name> extend </feature_name>
		<feature_name> put_left </feature_name>
	50	<feature_name> put_right </feature_name>
		<feature_name> merge_left </feature_name>
		<feature_name> merge_right </feature_name>
	53	<feature_name> remove_left </feature_name>
		<feature_name> remove_right </feature_name>

Listing A.1: TestStudio Project File For Class $LINKED_LIST$

APPENDIX A. LISTINGS

		wipe_out
56		copy
		is_equal
		has
59		index_of
	<feature_name></feature_name>	i_th
		infix "@"
62		occurrences
		index_set
		valid_index
65		valid_cursor_index
	<feature_name></feature_name>	put
	<feature_name></feature_name>	put_i_th
68	<feature_name></feature_name>	<pre>swap </pre>
	<feature_name></feature_name>	duplicate
	<feature_name></feature_name>	writable
71		extendible
	<feature name=""></feature>	prunable
	<feature_name></feature_name>	fill
74	<feature_name></feature_name>	prune
		prune_all
		is_empty
77		empty feature_name
		object_comparison
		changeable_comparison_criterion
80		compare_objects
00		compare_references
83		linear_representation
00		generator
		<pre>generating_type conforms_to </pre>
0.0		
86		same_type
	<feature_name></feature_name>	consistent
		standard_is_equal
89		equal
		standard_equal
		deep_equal
92		standard_copy
		clone
		standard_clone
95	<feature_name></feature_name>	standard_twin
	<feature_name></feature_name>	deep_clone
	$<$ feature_name $>$	deep_copy
98	<feature_name></feature_name>	setup
	<feature_name></feature_name>	io
		out
101	<feature_name></feature_name>	tagged_out
		print
		Operating_environment
104		default_rescue
		default_create
		do_nothing
107		default
		default_pointer
		Void
110	<feature name=""></feature>	force
	<feature name=""></feature>	append
		search
113		exhausted
110		do_all
		do_if
116		there_exists
110		for_all feature_name
110		sequential_occurrences
119		
100		
122		
	<test_data></test_data>	
	<user_defined_values></user_defined_values>	, ,
125	<basic_types></basic_types>	
	<integer>	
	$\langle value \rangle -1 \langle value \rangle$	alue>
128	$\langle value \rangle 0 \langle val$	
	$\langle value \rangle 1 \langle val$	
	$\langle value \rangle 2 \langle val$	
131	$\langle value \rangle -2 \langle value \rangle$	
	$\langle value \rangle = 10 \langle value \rangle$	
	$\langle value \rangle -10 \langle value \rangle$	
134		
134	$\langle value \rangle = 100 \langle value \rangle = 100 \langle value \rangle$	
134	<value $> -100 $	
	< value > -100 < / < value > 2147483	$3647 \ll value >$
134 137	<value> -100 <!--<br--><value> 2147483 <value> -214748</value></value></value>	$3647 \ll value >$
	<value> -100 <!--<br--><value> 2147483 <value> -214748 </value></value></value>	$3647 \ll value >$
137	<value> -100 <!--<br--><value> 2147483 <value> -2147484 <real></real></value></value></value>	6647 33648
	<pre></pre>	3647 33648 alue>
137	<pre></pre>	3647 33648 alue> ue>
137	<pre></pre>	3647 33648 alue> ue>

143	$\langle value \rangle 2 \langle value \rangle$
	$\langle value \rangle -2 \langle /value \rangle$
	<value> 10 </value>
146	$\langle value \rangle -10 \langle /value \rangle$
	<value> 100 </value>
149	<value> -100 </value> <value> 3.40282e+38 </value>
149	<value> 3.40282e+38 </value>
	<value> 1.19209e-07 </value>
152	
	(double>
	<value> -1 </value>
155	$\langle value \rangle 0 \langle value \rangle$
	$\langle value \rangle 1 \langle value \rangle$
150	<value> 2 </value>
158	$\langle value \rangle -2 \langle /value \rangle$
	<pre><value> 3.1415926535897931 </value> <value> -2.7182818284590451 </value></pre>
161	<value> -2.1162618264556451 </value> 1.7976931348623157e+308
101	<pre><value> 2.2250738585072014e-308 </value></pre>
	<value> 2.2204460492503131e-16 $<$ /value>
164	
	 boolean>
	<value> True </value>
167	<value> False </value>
170	<pre><character> 064, 9196, 123255, 'a', 'Z' </character> <string> "az", Void, "", "/01//255/", "x" </string></pre>
170	
	<pre></pre> < other_values>
173	
	<stress_level></stress_level>
176	<pre><global> 3 </global></pre>
	<cluster_level></cluster_level>
170	cluster_level
179	<class_level></class_level>
	<feature_level></feature_level>
182	
102	<pre><pre>cynaddalaid of comparent compa comparent comparent compa</pre></pre>
	<stress_level></stress_level>
185	<level> 1 </level>
	<pre><number_of_method_calls> 10 </number_of_method_calls></pre>
	<test_in_descendants> False </test_in_descendants>
188	
	<stress_level></stress_level>
191	<pre><level> 2 </level> <number_of_method_calls> 20 </number_of_method_calls></pre>
101	<test_in_descendants> False </test_in_descendants>
194	<pre>stress_level></pre>
	<level> 3 </level>
	<pre><number_of_method_calls> 30 </number_of_method_calls></pre>
197	<test_in_descendants> False </test_in_descendants>
000	<stress_level></stress_level>
200	<pre><level> 4 </level> <number_of_method_calls> 50 </number_of_method_calls></pre>
	<test_in_descendants> True </test_in_descendants>
203	
	<pre>stress_level></pre>
	<level> 5 </level>
206	<pre><number_of_method_calls> 100 </number_of_method_calls></pre>
	<test_in_descendants> True </test_in_descendants>
000	
209	
212	
212	<assertions></assertions>
	<pre><pre>conditions> True </pre></pre>
215	<pre><pre>cpostconditions> True </pre>conditions></pre>
	<class_invariants> True </class_invariants>
	<pre><loop_variants_and_invariants> True </loop_variants_and_invariants></pre>
218	<check_instructions> True </check_instructions>
201	<testing_order> 1 </testing_order>
221	<pre><genericity_support_level> 1 </genericity_support_level> </pre>
	<pre><output_directory> /tmp/ </output_directory> </pre>
224 <	<pre>//test_options/ //project_settings/</pre>
	····

A.2 Test Result Summary for Class *LINKED_LIST*

class	feature	status	#pass	#fail	#inv	#bad resp.
LINKED_LIST	make	failed	3696	1	0	0
LINKED_LIST	item	no valid calls	0	0	23	0
LINKED_LIST	first	passed	3	0	35	0
LINKED_LIST	last	no valid calls	0	0	29	0
LINKED_LIST	index	passed	51	0	0	0
LINKED_LIST	cursor	passed	57	0	0	0
LINKED_LIST	count	passed	48	0	0	0
LINKED_LIST	readable	passed	59	0	0	0
LINKED_LIST	after	passed	54	0	0	0
LINKED_LIST	before	passed	53	0	0	0
LINKED_LIST	off	passed	46	0	0	0
LINKED_LIST	isfirst	passed	49	0	0	0
LINKED_LIST	islast	passed	47	0	0	0
LINKED_LIST	valid_cursor	passed	50	0	0	0
LINKED_LIST	full	passed	56	0	0	0
LINKED_LIST	is_inserted	failed	0	39	0	0
LINKED_LIST	start	passed	50	0	0	0
LINKED_LIST	finish	passed	44	0	0	0
LINKED_LIST	forth	passed	42	0	11	0
LINKED_LIST	back	passed	2	0	29	0
LINKED_LIST	move	passed	40	0	0	0
LINKED_LIST	go_i_th	passed	7	0	29	0
LINKED_LIST	go_to	passed	27	0	19	0
LINKED_LIST	put_front	passed	61	0	0	0
LINKED_LIST	extend	passed	46	0	0	0
LINKED_LIST	put_left	passed	3	0	25	0
LINKED_LIST	put_right	passed	49	0	3	0
LINKED_LIST	replace	no valid calls	0	0	35	0
LINKED_LIST	merge_left	passed	3	0	28	0
LINKED_LIST	merge_right	passed	47	0	7	0
LINKED_LIST	remove	no valid calls	0	0	35	0
LINKED_LIST	remove_left	failed	0	2	28	0
LINKED_LIST	remove_right	no valid calls	0	0	34	0
LINKED_LIST	wipe_out	passed	47	0	0	0
LINKED_LIST	copy	passed	48	0	0	0
LINKED_LIST	is_equal	passed	40	0	0	0
LINKED_LIST	has	passed	47	0	0	0
LINKED_LIST	index_of	passed	29	0	31	0
LINKED_LIST	i_th	no valid calls	0	0	35	0
LINKED_LIST	infix @	no calls	0	0	0	0
LINKED_LIST	occurrences	passed	45	0	0	0
LINKED_LIST	index_set	passed	54	0	0	0
LINKED_LIST	valid_index	passed	47	0	0	0
LINKED_LIST	valid_cursor_index	passed	53	0	0	0
LINKED_LIST	put	failed	1	28	0	0
LINKED_LIST	put_i_th	no valid calls	0	0	29	0
LINKED_LIST	append	passed	57	0	1	0
LINKED_LIST	fill	failed	47	0	0	2
LINKED_LIST	swap	no valid calls	0	0	31	0
LINKED_LIST	duplicate	passed	2	0	31	0
LINKED_LIST	writable	passed	50	0	0	0

Table A.1: Test Result Summary for class $LINKED_LIST$

class	feature	status	#pass	#fail	#inv	#bad resp.
LINKED_LIST	extendible	passed	^{#pass} 57	0	0	0
LINKED_LIST	prunable	passed	48	0	0	0
LINKED_LIST	prune	passed	53	0	0	0
LINKED_LIST	prune_all	passed	51	0	0	0
LINKED_LIST	is_empty	passed	47	0	õ	0
LINKED_LIST	empty	passed	50	0	0	0
LINKED_LIST	object_comparison	passed	52	0	Ő	0
LINKED_LIST	changeable_comparison_criterion	passed	54	0	Ő	0
LINKED_LIST	compare_objects	passed	48	0	Ő	0
LINKED_LIST	compare_references	passed	57	0	0	0
LINKED_LIST	linear_representation	passed	50	0	0	0
LINKED_LIST	generator	passed	50	0	0	0
LINKED_LIST	generating_type	passed	40	0	0	0
LINKED_LIST	conforms_to	passed	55	0	0	0
LINKED_LIST	same_type	passed	49	0	2	0
LINKED_LIST	standard_is_equal	passed	41	0	0	0
LINKED_LIST	equal	failed	49	0	0	2
LINKED_LIST	standard_equal	passed	52	0	0	0
LINKED_LIST	deep_equal	passed	52	0	0	0
LINKED_LIST	standard_copy	passed	49	0	2	0
LINKED_LIST	clone	passed	46	0	0	0
LINKED_LIST	$standard_clone$	passed	50	0	0	0
LINKED_LIST	$standard_twin$	passed	49	0	0	0
LINKED_LIST	deep_clone	passed	45	0	0	0
LINKED_LIST	deep_copy	failed	48	2	0	0
LINKED_LIST	io	passed	57	0	0	0
LINKED_LIST	out	passed	47	0	0	0
LINKED_LIST	$tagged_out$	passed	50	0	0	0
LINKED_LIST	print	passed	45	0	0	0
LINKED_LIST	Operating_environment	passed	40	0	0	0
LINKED_LIST	default_rescue	passed	59	0	0	0
LINKED_LIST	do_nothing	passed	59	0	0	0
LINKED_LIST	default	passed	45	0	0	0
LINKED_LIST	default_pointer	no calls	0	0	0	0
LINKED_LIST	force	passed	50	0	0	0
LINKED_LIST	search	passed	49	0	0	0
LINKED_LIST	exhausted	passed	53	0	0	0
LINKED_LIST	do_all	no valid calls	0	0	25	0
LINKED_LIST	do_if	no valid calls	0	0	34	0
LINKED_LIST	there_exists	no valid calls	0	0	31	0
LINKED_LIST	for_all	no valid calls	0	0	35	0
LINKED_LIST	sequential_occurrences	passed	48	0	0	0
STRING	make_filled	failed	15	3	21	0
STRING	prune	passed	1	0	0	0
LINKED_LIST	twin	passed	22	0	0	0
STRING	make	failed	21	2	17	0
STRING	make_empty	passed	47	0	0	0
STRING	string	passed	2	0	0	0
LINKED_LIST	deep_twin	passed	19	0	0	0
CURSOR	is_equal	passed	1	0	0	0
CURSOR	standard_twin	passed	1	0	0	0
CURSOR	conforms_to	passed	2	0	0	0
CURSOR	generator	passed	1	0	0	0
CURSOR	deep_equal	passed	1	0	0	0

Table A.1: Test Result Summary for class $LINKED_LIST$

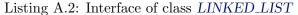
class	feature	status	#pass	#fail	#inv	#bad resp.
CURSOR	deep_copy	passed	#pass 1	0	$\begin{bmatrix} \pi^{\mu} \\ 0 \end{bmatrix}$	0
CURSOR	twin	passed	1	0	0	0
CURSOR	deep_twin	passed	2	0	0	0
CURSOR	deep_clone	passed	2	0	0	0
STRING	make_from_string	passed	39	0	$\begin{vmatrix} 0\\2 \end{vmatrix}$	0
STRING	append_double	passed	1	0	$\begin{bmatrix} 2\\0 \end{bmatrix}$	0
STRING	resize	no valid calls	0	0		0
CURSOR	equal	failed	0	0	0	1
STRING	out	passed	1	0	0	0
STRING	has	passed	2	0	0	0
STRING	fill	no valid calls	0	0	$\begin{vmatrix} 0\\2 \end{vmatrix}$	0
STRING	is_equal	passed	1	0	1	0
STRING	fill_blank	passed	1	0	0	0
STRING	remove_tail	passed	1	0	1	0
CURSOR	standard_clone	passed	1	0	0	0
STRING	equal	passed	1	0	0	0
STRING	prune_all	passed	1	0	0	0
INTEGER_INTERVAL	make	passed	13	0	0	0
INTEGER_INTERVAL	fill	no valid calls	0	0		0
STRING	standard_equal	passed	1	0	0	0
STRING	replace_substring	no valid calls	0	0	$\begin{vmatrix} 0\\2 \end{vmatrix}$	0
STRING	extend	passed	1	0		0
STRING	right_adjust	passed	1	0	0	0
CURSOR	standard_equal	passed	1	0	0	0
STRING	is_inserted	passed	1	0	0	0
CURSOR	default_rescue	passed	1	0	0	0
INTEGER_INTERVAL	is_inserted	passed	1	0	0	0
STD_FILES	same_type	passed	1	0	0	0
INTEGER_INTERVAL	full	passed	1			0
INTEGER_INTERVAL	twin	passed	1	0	0	0
STRING	item	no valid calls	0	0		0
STRING	capacity	passed	1	0		0
CURSOR	default	passed	1	0	0	0
STRING	prepend_boolean	passed	1	0	0	0
STRING	default	passed	2	0	0	0
STRING	True_constant	passed	1	0	0	0
STRING	subcopy	no valid calls	0	0	3	0
INTEGER_INTERVAL	additional_space	passed	$\frac{0}{2}$		0	0
STRING	adapt_size	passed	1			0
CURSOR	-	-	1			0
INTEGER_INTERVAL	standard_copy exists1	passed passed	1			0
INTEGER_INTERVAL	lower_defined	passed	1			0
STRING	left_adjust	*	1			0
STRING	remake	passed no valid calls	$\begin{bmatrix} 1\\ 0 \end{bmatrix}$		$\begin{vmatrix} 0\\ 1 \end{vmatrix}$	0
	object_comparison		1			0
INTEGER_INTERVAL	• •	passed	2			0
STRING	adapt	1		-	-	-
INTEGER_INTERVAL	clone doop twin	passed	1			0
INTEGER_INTERVAL	deep_twin index_set	passed	$\frac{1}{3}$			0
STRING	index_set valid_index	passed				0
STRING		passed	1			0
INTEGER_INTERVAL	lower False constant	passed	1	0	0	0
STRING	False_constant	passed	1	0	0	0
STRING	insert_string	passed	1		1	0
STRING	do_nothing	passed	1	0	0	0

Table A.1: Test Result Summary for class $LINKED_LIST$

class	feature	status	#pass	#fail	#inv	#bad resp.
STRING	deep_copy	passed	1	0	0	0
STRING	deep_equal	passed	2	0	0	0
STRING	is_empty	passed	1	0	0	0
STRING	linear_representation	passed	1	0	0	0
STRING	fuzzy_index	no valid calls	0	0	3	0
STRING	object_comparison	passed	3	0	0	0
STRING	mirror	passed	1	0	0	0
STRING	generating_type	passed	3	0	0	0
STRING	remove_substring	no valid calls	0	0	2	0
STRING	standard_twin	passed	2	0	0	0
STRING	append	passed	1	0	0	0
STD_FILES	lastchar	passed	1	0	0	0
STRING	default_rescue	passed	1	0	0	0
STRING	extendible	passed	1	0	0	0
STRING	Growth_percentage	passed	1	0	0	0
STRING	append_integer	passed	1	0	0	0
STRING	tail	no valid calls	0	0	1	0
STRING	$compare_objects$	no valid calls	0	0	2	0
STRING	prune_all_trailing	passed	2	0	0	0
STRING	to_boolean	no valid calls	0	0	1	0
STRING	standard_is_equal	passed	1	0	0	0
STRING	to_upper	passed	1	0	0	0
STRING	keep_head	passed	1	0	0	0
INTEGER_INTERVAL	adapt	passed	1	0	0	0
STRING	head	no valid calls	0	0	1	0
STRING	mirrored	passed	1	0	0	0
STRING	conforms_to	passed	1	0	0	0
STRING	to_lower	passed	1	0	0	0
STRING	twin	passed	1	0	0	0
STRING	grow	passed	1	0	0	0
STRING	to_integer_64	no valid calls	0	0	1	0
STRING	deep_twin	passed	1	0	0	0
STRING	clone	passed	1	0	0	0
STRING	replace_blank	passed	1	0	0	0
STD_FILES	error	passed	1	0	0	0
STRING	min	passed	1	0	0	0
STRING	fill_character	passed	1	0	0	0

Table A.1: Test Result Summary for class $LINKED_LIST$

A.3 Interface of *LINKED_LIST*



```
1 indexing
              description: "Sequential, one-way linked lists"
        status: "See notice at end of class"
names: linked_list, sequence
representation: linked
  4
             access: index, cursor, membership
contents: generic
date: "$Date: 2003/08/19 01:00:10 $"
  7
              revision: "$Revision: 1.24 $"
10
       class interface
LINKED_LIST [G]
13
       create
16
          make
                            -- Create an empty list.
                    ensure
19
                          is_before: before
        feature -- Initialization
22
              make
                               - Create an empty list.
25
                    ensure
                          is_before: before
28 feature -- Access
              cursor: CURSOR
31
                    -- Current cursor position
ensure -- from CURSOR_STRUCTURE
                          cursor_not_void: Result /= Void
34
               first: like item
                    -- Item at first position
require -- from CHAIN
37
                          not_empty: not is_empty
             generating_type: STRING
40
                          -- Name of current object's generating type
-- (type of which it is a direct instance)
-- (from ANY)
43
              generator: STRING

    Name of current object's generating class
    (base class of the type of which it is a direct instance)

46
                          -- (from ANY)
49
              has (v: like item): BOOLEAN
   -- Does chain include 'v'?
   -- (Reference or object equality,
   -- based on 'object_comparison'.)
   -- (from CHAIN)
52
                                                - from CONTAINER
55
                    ensure
                          not_found_in_empty: Result implies not is_empty
             58
                     -- (from CHAIN)
require -- from TABLE
valid_key: valid_index (k)
61
64
              index: INTEGER
                               - Index of current position
67
              index_of (v: like item; i: INTEGER): INTEGER
--- Index of 'i'-th occurrence of item identical to 'v'.
--- (Reference or object equality,
--- based on 'object_comparison'.)
0 if provide the set of the set 
70
                    --- 0 if none.
--- (from CHAIN)
require --- from LINEAR
73
                          positive_occurrences: i > 0
76
                    ensure -- from LINEAR
non_negative_result: Result >= 0
79 item: G
-- Current item
                    require -- from TRAVERSABLE
```

```
not_off: not off
require -- from ACTIVE
82
            readable: readable
 85
       last: like item
         -- Item at last pos
require -- from CHAIN
                                 position
 88
           not_empty: not is_empty
      91
94
         ensure -- from BAG
97
            non_negative_occurrences: Result >= 0
       infix "@" (i: INTEGER): like item
    -- Item at 'i'-th position
    -- Was declared in CHAIN as synonym of 'i_th'.
100
         -- (from CHAIN)
require -- from TABLE
103
            valid_key: valid_index (k)
106 feature -

    Measurement

       count: INTEGER
109
             - Number of items
       index_set: INTEGER_INTERVAL
          -- Range of acceptable indexes
-- (from CHAIN)
112
         ensure -- from INDEXABLE
         115
118
      occurrences (v: like item): INTEGER

-- Number of times 'v' appears.

-- (Reference or object equality

-- based on 'object_comparison'.
121
           -- based on 'ob
-- (from CHAIN)
124
         ensure -- from BAG
            non_negative_occurrences: Result >= 0
      occurrences (v: like item): INTEGER
127

    — Number of times 'v' appears.
    — (Reference or object equality,
— based on 'object_comparison'.)

130
            -- (from CHAIN)
         ensure -- from BAG
133
            non_negative_occurrences: Result \geq 0
    feature -- Comparison
136
       139
            -- (from ANY)
         ensure -- from ANY
shallow_implies_deep: standard_equal (some, other) implies Result
142
            source void: (some = Void) implies (Result = (other = Void))
same_type: (Result and (some /= Void)) implies some_same_type (other)
symmetric: Result implies deep_equal (other, some)
145
      148
           -- to objects considered equal?
-- (from ANY)
         ensure -- from ANY
definition: Result = (some = Void and other = Void) or else ((some /= Void and other /=
Void) and then some.is_equal (other))
151
      is_equal (other: like Current): BOOLEAN

-- Does 'other' contain the same ele

-- (from LIST)
154
                                contain the same elements?
157
         require -- from ANY
         ensure --- from ANY
symmetri-
         ensure -- from ANY
symmetric: Result implies other.is_equal (Current)
consistent: standard_is_equal (other) implies Result
ensure then -- from LIST
indices_unchanged: index = old index and other.index = old other.index
160
163
            true_implies_same_size: Result implies count = other.count
```

```
--- Always uses default object comparison criterion.
--- (from ANY)
169
          ensure -- from ANY
ensure -- from ANY
definition: Result = (some = Void and other = Void) or else ((some /= Void and other /=
Void) and then some.standard_is_equal (other))
172
       175
           -- (from ANY)
require -- from ANY
178
          other_not_void: other /= Void
ensure -- from ANY
same_type: Result implies same_type (other)
symmetric: Result implies other.standard_is_equal (Current)
181
184 feature -- Status report
       after: BOOLEAN
187
                - Is there no valid cursor position to the right of cursor?
        before: BOOLEAN
190
                - Is there no valid cursor position to the left of cursor?
        changeable_comparison_criterion: BOOLEAN
             -- May 'object_comparison' be changed?
-- (Answer: yes by default.)
193
              -- (from CONTAINER)
196
       conforms_to (other: ANY): BOOLEAN
   -- Does type of current object conform to type
   -- of 'other' (as per Eiffel: The Language, chapter 13)?
   -- (from ANY)
   require -- from ANY
   other_not_void: other /= Void
199
202
        exhausted: BOOLEAN
           --- Has structure been completely explored?
--- (from LINEAR)
205
           ensure --- from LINEAR
exhausted_when_off: off implies Result
208
       Extendible: BOOLEAN is True
--- May new items be added? (Answer: yes.)
--- (from DYNAMIC_CHAIN)
211
       Full: BOOLEAN is False
214
                - Is structured filled to capacity? (Answer: no.)
217
       is_empty: BOOLEAN
             -- Is structure empty?
-- (from FINITE)
220
        is_inserted (v: G): BOOLEAN 
-- Has 'v' been inserted at the end by the most recent 'put' or -- 'extend'?
223
        isfirst: BOOLEAN
           -- Is cursor at first position?
ensure -- from CHAIN
226
             valid_position: Result implies not is_empty
229
        islast: BOOLEAN
           -- Is cursor at last position?
ensure -- from CHAIN
valid_position: Result implies not is_empty
232
       object_comparison: BOOLEAN
    -- Must search operations use 'equal' rather than '='
    -- for comparing references? (Default: no, use '='.)
    -- (from CONTAINER)
235
238
        off: BOOLEAN
             -- Is there no current item?
241
       prunable: BOOLEAN
             -- May items be removed? (Answer: yes.)
-- (from DYNAMIC_CHAIN)
244
       readable: BOOLEAN
247
               - Is there a current item that may be read?
       same_type (other: ANY): BOOLEAN
250
          -- Is type of current object identical to type of 'other'?
-- (from ANY)
require -- from ANY
253
          other_not_void: other /= Void
ensure -- from ANY
```

```
256
             definition: Result = (conforms_to (other) and other.conforms_to (Current))
       valid_cursor (p: CURSOR): BOOLEAN
259
               - Can the cursor be moved to position 'p'?
       valid_cursor_index (i: INTEGER): BOOLEAN
262
             -- Is 'i' correctly bounded for cursor movement?
-- (from CHAIN)
          ensure -- from CHAIN
265
             valid_cursor_index_definition: Result = ((i \ge 0) \text{ and } (i \le \text{ count } + 1))
       valid_index (i: INTEGER): BOOLEAN
-- Is 'i' within allowable boo
268
            --- Is 'i' within allowable bounds?
--- (from CHAIN)
          ensure then -- from INDEXABLE
            only_if_in_index_set: Result implies ((i \ge index_set.lower) and (i \le index_set.upper))
271
          ensure then -- from CHAIN
             valid_index_definition: Result = ((i >= 1) and (i <= count))
274
       writable: BOOLEAN
            — Is there a current item that may be modified?
— (from SEQUENCE)
277
     feature -- Status setting
280
       compare_objects
          -- Ensure that future search operations will use 'equal'

-- rather than '=' for comparing references.

-- (from CONTAINER)

require -- from CONTAINER
283
286
             \hat{c}hangeable\_comparison\_criterion: \ changeable\_comparison\_criterion
          ensure -- from CONTAINER
            object_comparison
289
       compare_references

    mpare_references
    -- Ensure that future search operations will use '='
    -- rather than 'equal' for comparing references.
    -- (from CONTAINER)
    require -- from CONTAINER

292
          changeable_comparison_criterion: changeable_comparison_criterion
ensure -- from CONTAINER
295
             reference_comparison: not object_comparison
298
    feature -- Cursor movement
301
      back
              - Move to previous item.
          require -- from BILINEAR
             not_before: not before
304
       finish
          -- Move cursor to last position.
-- (Go before if empty)
ensure then -- from CHAIN
307
            at_last: not is_empty implies islast
310
          ensure then
             empty_convention: is_empty implies before
313
       forth
          -- Move cursor to next position.
require -- from LINEAR
316
             not_after: not after
          ensure then -- from LIST
moved_forth: index = old index + 1
319
       go_i_th (i: INTEGER)
          -- Move cursor to 'i'-th position.
require -- from CHAIN
valid_cursor_index: valid_cursor_index (i)
322
325
          ensure -- from CHAIN
             position\_expected: index = i
328
       go_to (p: CURSOR)
          -- Move cursor to position 'p'.
require -- from CURSOR_STRUCTURE
331
             cursor_position_valid: valid_cursor (p)
       move (i: INTEGER)
            -- Move cursor 'i' positions. The cursor

-- may end up 'off' if the offset is too big.

sure -- from CHAIN
334
          ensure -- from CHAIN
too_far_right: (old index + i > count) implies exhausted
too_far_left: (old index + i < 1) implies exhausted
expected_index: (not exhausted) implies (index = old index + i)</pre>
337
340
          ensure then
             moved_if_inbounds: ((old index + i) >= 0 and (old index + i) <= (count + 1)) implies index
             = (old index + i)
before_set: (old index + i) <= 0 implies before
```

```
343
                 after_set: (old index + i) >= (count + 1) implies after
          search (v: like item)

    Move to first position (at or after current
    position) where 'item' and 'v' are equal.
    If structure does not include 'v' ensure that

346

    -- 'exhausted' will be true.
    -- (Reference or object equality,
    -- based on 'object_comparison'.)
    -- (from BLINEAR)
    ensure --- from LINEAR

349
352
                 object_found: (not exhausted and object_comparison) implies equal (v, item)
355
                 item_found: (not exhausted and not object_comparison) implies v = item
         start
-- Move cursor to first position.
358
              ensure then -- from CHAIN
                at_first: not is_empty implies isfirst
361
              ensure then
                empty_convention: is_empty implies after
364 feature -- Element change
         append (s: SEQUENCE [G])

-- Append a copy of 's'.

-- (from CHAIN)

require -- from SEQUENCE
367
             argument_not_void: s /= Void
ensure -- from SEQUENCE
370
                new_count: count >= old count
373
         extend (v: like item)

-- Add 'v' to end.

-- Do not move cursor.

require -- from COLLECTION
376
                extendible: extendible
             ensure — from COLLECTION
item_inserted: is_inserted (v)
ensure then — from BAG
379
382
                 one_more_occurrence: occurrences (v) = old (occurrences (v)) + 1
          fill (other: CONTAINER [G])

    Fill with as many items of 'other' as possible.
    The representations of 'other' and current structure

385
             -- need not be the same.

-- (from CHAIN)

require -- from COLLECTION
388
                 other_not_void: other /= Void
extendible: extendible
391
          force (v: like item)
-- Add 'v' to end.
-- (from SEQUENCE)
394
             extendible: extendible
ensure then -- from SEQUENCE
397
                 new\_count: count = old count + 1
                 item_inserted: has (v)
400
         merge_left (other: like Current)
    --- Merge 'other' into current structure before cursor
    -- position. Do not move cursor. Empty 'other'.
    require --- from DYNAMIC_CHAIN
    extendible: extendible
    not_before: not before
    other exist: other /- Void
403
406
                 other_exists: other /= Void
not_current: other /= Current
409
             ensure -- from DYNAMIC.CHAIN
new_count: count = old count + old other.count
new_index: index = old index + old other.count
412
                 \verb+other_is\_empty: other.is\_empty
        merge_right (other: like Current)
    -- Merge 'other' into current structure after cursor
    -- position. Do not move cursor. Empty 'other'.
415
             -- position. Do not move curs
require -- from DYNAMIC_CHAIN
extendible: extendible
not_after: not after
other_exists: other /= Void
not_current: other /= Current
ensure -- from DYNAMIC_CHAIN
new count: count = old count of
418
421
                new_count: count = old count + old other.count
same_index: index = old index
424
                 other_is_empty: other.is_empty
427
         put (v: like item)
                    - Replace current item by 'v'.
                -- (Synonym for 'replace')
430
```

133	(from CHAIN) require from COLLECTION extendible: extendible ensure from COLLECTION item_inserted: is_inserted (v)
136	
139	put_front (v: like item) Add 'v' to beginning. Do not move cursor.
142	ensure from DYNAMIC_CHAIN new_count: count = old count + 1 item_inserted: first = v
145	
	put_i_th (v: like item; i: INTEGER)
148	Put 'v' at 'i'-th position. (from CHAIN) require from TABLE
451	valid_key: valid_index (k) ensure then from INDEXABLE insertion_done: i_th (k) = v
154	<pre>put_left (v: like item) Add 'v' to the left of cursor position. Do not more cursor</pre>
157	— Do not move cursor. require — from DYNAMIC_CHAIN extendible: extendible not_before: not before
160	
163	new_count: count = old count + 1 new_index: index = old index + 1
166	previous_exists: previous /= Void item_inserted: previous.item = v
	put_right (v: like item) Add 'v' to the right of cursor position.
169	Do not move cursor. require from DYNAMIC_CHAIN extendible: extendible
172	not_after: not after ensure from DYNAMIC_CHAIN new_count: count = old count + 1
175	
178	item_inserted: not old before implies next.item = v item_inserted_before: old before implies active.item = v
181	replace (v: like item) —— Replace current item by 'v'. require —— from ACTIVE
184	writable: writable ensure from ACTIVE item.replaced: item = v
187	feature Removal
190	prune (v: like item) Remove first occurrence of 'v', if any,
193	 after cursor position. If found, move cursor to right neighbor; if not, make structure 'exhausted'.
196	(from DYNAMIC_CHAIN) require from COLLECTION prunable: prunable
199	Remove all occurrences of 'v'.
502	 — (Reference or object equality, — based on 'object_comparison'.) — Leave structure 'exhausted'.
505	(from DYNAMIC_CHAIN) require from COLLECTION prunable: prunable
508	ensure — from COLLECTION no_more_occurrences: not has (v) ensure then — from DYNAMIC_CHAIN
511	is_exhausted: exhausted
	Remove current item.
514	
517	prunable: prunable writable: writable

```
ensure then -- from DYNAMIC_LIST
                            after_when_empty: is_empty implies after
520
                 remove_left
                      emove_left
    --- Remove item to the left of cursor position.
    --- Do not move cursor.
require --- from DYNAMIC_CHAIN
    left_exists: index > 1
require else --- from DYNAMIC_LIST
    not_before: not before
    ensure --- from DYNAMIC_CHAIN
    remove curster of the 
523
526
529
                             new_count: count = old count -1
new_index: index = old index -1
532
                 remove_right

    Remove item to the right of cursor position.
    Do not move cursor.

535
                       require -- from DYNAMIC_CHAIN
right_exists: index < count
538
                        ensure -- from DYNAMIC_CHAIN
                             new_count: count = old count - 1
same_index: index = old index
541
                 wipe_out
                                  - Remove all items
                      require -- from COLLECTION
prunable: prunable
544
                      ensure --- from COLLECTION
wiped_out: is_empty
ensure then --- from DYNAMIC_LIST
is_before: before
547
550
         feature -- Transformation
               swap (i: INTEGER)
553
                                  - Exchange item at 'i'-th position with item
                             -- at cursor position.
                      -- at cursor position.
-- (from CHAIN)
require -- from CHAIN
not_off: not off
valid_index: valid_index (i)
ensure -- from CHAIN
_______ item = old
556
559
                             swapped_to_item: item = old i_th (i) swapped_from_item: i_th (i) = old item
562
          feature -- Conversion
565
                linear_representation: LINEAR \left[ \mathrm{G}\right]
                             -- Representation as a linear structure
                             -- (from LINEAR)
568
          feature -- Duplication
571
                copy (other: like Current)
        -- Update current object using fields of object attached
        -- to 'other', so as to yield equal objects.
    require -- from ANY
574
                      require -- from ANY
   other_not_void: other /= Void
   type_identity: same_type (other)
ensure -- from ANY
   is_equal: is_equal (other)
577
580
                frozen deep.copy (other: like Current)
    --- Effect equivalent to that of:
    --- 'copy' ('other'. 'deep.twin')
    --- (from ANY)
    require --- from ANY

583
                       other_not_void: other /= Void
ensure -- from ANY
586
                             deep_equal: deep_equal (Current, other)
589
                 frozen deep_twin: like Current

    New object structure recursively duplicated from Current.
    -- (from ANY)
    ensure -- from ANY

592
                             deep_equal: deep_equal (Current, Result)
595
                 duplicate (n: INTEGER): like Current

— Copy of sub-chain beginning at current position
— and having min ('n', 'from_here') items,
— where 'from_here' is the number of items
— at or to the right of current position.
— (from DYNAMIC.CHAIN)

598
601
                      require — from CHAIN
not_off_unless_after: off implies after
valid_subchain: n >= 0
604
  frozen standard_copy (other: like Current)
```

```
--- Copy every field of 'other' onto corresponding field
--- of current object.
607
                    (from ANY)
           -- (from ANY)
require -- from ANY
other_not_void: other /= Void
type_identity: same_type (other)
ensure -- from ANY
is_standard_equal: standard_is_equal (other)
610
613
       frozen standard_twin: like Current
--- New object field-by-field identical to 'other'.
--- Always uses default copying semantics.
616
           -- (from ANY)
ensure -- from ANY
619
               standard_twin_not_void: Result /= Void
equal: standard_equal (Result, Current)
622
        frozen twin: like Current
-- New object equal to 'Current'
625
           628
               twin_not_void: Result /= Void
is_equal: Result.is_equal (Current)
631
     feature -- Basic operations
634
       frozen default: like Current
               -- Default value of object's type
-- (from ANY)
637
        frozen default_pointer: POINTER

Default-pointer: POINTER
Default value of type 'POINTER'
(Avoid the need to write 'p'. 'default' for
some 'p' of type 'POINTER'.)
(from ANY)

640
643
        default_rescue
              --- Process exception for routines with no Rescue clause.
-- (Default: do nothing.)
--- (from ANY)
646
649
        frozen \ do\_nothing
              -- Execute a null action.
-- (from ANY)
652
     feature -- Iteration
       do_all (action: PROCEDURE [ANY, TUPLE [G]])
    --- Apply 'action' to every item.
    --- Semantics not guaranteed if 'action' changes the structure;
655
              -- in such a case, apply iterator to clone of structure instead.
658
               -- (from LINEAR)
           require -- from TRAVERSABLE
661
               action_exists: action /= Void
        do_if (action: PROCEDURE [ANY, TUPLE [G]]; test: FUNCTION [ANY, TUPLE [G], BOOLEAN])
    -- Apply 'action' to every item that satisfies 'test'.
    -- Semantics not guaranteed if 'action' or 'test' changes the structure;
    -- in such a case, apply iterator to clone of structure instead.
    -- (from LINEAR)
    requires a final TERMEDIANES.
664
667
            require -- from TRAVERSABLE
action_exists: action /= Void
test_exits: test /= Void
670
        673
676
               empty: is_empty implies Result
679
        there_exists (test: FUNCTION [ANY, TUPLE [G], BOOLEAN]): BOOLEAN
    -- Is 'test' true for at least one item?
    -- (from LINEAR)
682
           require -- from TRAVERSABLE
test_exits: test /= Void
685
     feature -- Output
       io: STD_FILES
688
               -- Handle to standard file setup
              -- (from ANY)
691
        out: STRING
             -- New string containing terse printable representation
-- of current object
694
```

```
-- Was declared in ANY as synonym of 'tagged_out'.
              -- (from ANY)
697
       print (some: ANY)
-- Write terse external representation of 'some'
700
              -- on standard output.
              --- (from ANY)
703
       frozen tagged_out: STRING

    New string containing terse printable representation
    of current object

              -- Was declared in ANY as synonym of 'out'.
706
              -- (from ANY)
709 feature -- Platform
       operating\_environment: OPERATING\_ENVIRONMENT
              -- Objects available from the operating system
-- (from ANY)
712
715 invariant
       prunable: prunable
empty_constraint: is_empty implies ((first_element = Void) and (active = Void))
not_void_unless_empty: (active = Void) implies is_empty
before_constraint: before implies (active = first_element)
after_constraint: after implies (active = last_element)
for = aNV:
718
721
               from ANY
        reflexive_equality: standard_is_equal (Current)
724
       reflexive_conformance: conforms_to (Current)
               from ANY
        reflexive_equality: standard_is_equal (Current)
727
       reflexive_conformance: conforms_to (Current)
              from LIST
       before_definition: before = (index = 0)
after_definition: after = (index = count + 1)
730
          -- from CHAIN
       non_negative_index: index >= 0
index_small_enough: index <= count + 1
733
       index_smallenough: index <= count + 1
off_definition: off = ((index = 0) or (index = count + 1))
isfirst_definition: isfirst = ((not is_empty) and (index = 1))
islast_definition: islast = ((not is_empty) and (index = count))
item_corresponds_to_index: (not off) implies (item = i_th (index))
index_set_has_same_count: index_set.count = count</pre>
736
             - from ACTIVE
739
        writable_constraint: writable implies readable
       empty_constraint: is_empty implies (not readable) and (not writable)
--- from INDEXABLE
742
        index_set_not_void: index_set /= Void
              - from BILINEAR
       not_both: not (after and before)
before_constraint: before implies off
745
              - from LINEAR
748
       after_constraint: after implies off
--- from TRAVERSABLE
        empty_constraint: is_empty implies off
751
              from FINITE
       -- from FINITE
empty_definition: is_empty = (count = 0)
non_negative_count: count >= 0
-- from DYNAMIC_CHAIN
extendible: extendible
754
757 indexing
       library: "
              EiffelBase: Library of reusable components for Eiffel.
       ]"
760
        status: "[
              Copyright 1986-2001 Interactive Software Engineering (ISE).
For ISE customers the original versions are an ISE product
763
              covered by the ISE Eiffel license and support agreements.
       license: "[
766
              EiffelBase may now be used by anyone as FREE SOFTWARE to
              develop any product, public-domain or commercial, without
payment to ISE, under the terms of the ISE Free Eiffel Library
License (IFELL) at http://eiffel.com/products/base/license.html.
769
       ]"
772
       source: "[
              Interactive Software Engineering Inc.
              ISE Building
              360 Storke Road, Goleta, CA 93117 USA
775
              Telephone 805-685-1006, Fax 805-685-6869
Electronic mail <info@eiffel.com>
778
              Customer support http://support.eiffel.com
        1 22
       info: "[
781
             For latest info see award-winning pages: http://eiffel.com
```

784 end -- class LINKED_LIST

A.4 Source Code of Class COUNTER

		Elisening 11.9.	bource	couc	01 0100	0001
ĺ	class 2 COUNTER					
	create 5					
	make					
	8 feature					
	make is 11 do i := 0 i := 0					
	j := 0 14 ensure i = 0					
	j = 0 17 end					
	feature Attributes 20					
	i : INTEGER j : INTEGER 23					
	feature Commands					
	26 increase_i is do i := i + 1					
	29 ensure i = old i + 1					
	end 32					
	decrease_i is do 35 i := i - 1 ensure					
	i = old i - 1 38 end					
	increase_j is 41 do j := j + 1 ensure					
	44 $j = old j + 1$ end					
	47 decrease_j is do					
	j := j - 1 50 ensure j = old j - 1					
	end 53 feature Feature unde	er test				
	56 foo is require					
	$ \begin{array}{rcl} i &= j - 2 \\ 59 & i > 0 \\ do \\ \end{array} $					
	62 end print ("Hoorayy!!!	!%N")				
	end					

Listing A.3: Source code of class COUNTER

A.5 Initial Problem for COUNTER.foo

Listing A.4: Initial problem for COUNTER.foo

	Listing A.4. Initial problem for COUNTER.100
	/ARIABLES
2	nat(2) arg_todo
-	bool alive.0
5	bool alive_1 bool alive_2
	bool alive.3
8	nat(2) type_0 nat(2) type_1
	nat(2) type_2
11	nat(2)
	nat(2) attr_1_2927_0
14	nat(2) attr_1_2927_1 nat(2) attr_1_2927_2
	nat(2) attr_1_2927_3
17	% variables for attribute or function without arguments: COUNTER.j nat(2) attr_1_2928_0
	nat(2) attr_1_2928_1
20	nat(2) attr_1_2928_2 nat(2) attr_1_2928_3
	% variables for attribute or function without arguments: COUNTER.generator
23	nat(2) attr_1_1_0 nat(2) attr_1_1_1
	nat(2) attr_1_1_2
26	nat(2) attr_1_1_3 % variables for attribute or function without arguments: COUNTER.generating_type
	nat(2) attr_1_2_0
29	nat(2) attr_1_2_1 nat(2) attr_1_2_2
	$\operatorname{nat}(2) \operatorname{atr}_{1} 2.2$
32	% variables for attribute or function without arguments: COUNTER.twin nat(2) attr_1_10_0
	nat(2) attr_1_10_1
35	nat(2) attr. 1.10.2
	nat(2) attr_1_10_3 % variables for attribute or function without arguments: COUNTER.standard_twin
38	nat(2) attr.1.15.0
	nat(2) attr_1_15_1 nat(2) attr_1_15_2
41	$nat(2)$ attr_1_15_3
	% variables for attribute or function without arguments: COUNTER.deep_twin nat(2) attr_1_16_0
44	nat(2) attr_1_16_1
	nat(2) attr_1_16_2 nat(2) attr_1_16_3
47	% variables for attribute or function without arguments: COUNTER.io
	nat(2) attr_1_20_0 nat(2) attr_1_20_1
50	nat(2) attr_1_20_2
	nat(2) attr_1_20_3 % variables for attribute or function without arguments: COUNTER.out
53	nat(2) attr_1_22_0
	nat(2) attr_1_22_1 nat(2) attr_1_22_2
56	nat(2) attr_1_22_3
	% variables for attribute or function without arguments: COUNTER.tagged_out nat(2) attr_1_21_0
59	nat(2) attr_1_21_1
	nat(2) attr_1_21_2 nat(2) attr_1_21_3
62	% variables for attribute or function without arguments: COUNTER. Operating_environment
	nat(2) attr_1_24_0 nat(2) attr_1_24_1
65	nat(2) attr_1_24_2
	nat (2) attr.1.24.3 $\%$ versibles for attribute or function without asymptote COUNTER default
68	% variables for attribute or function without arguments: COUNTER.default nat(2) attr_1_28_0
	nat(2) attr.1.28.1
71	nat(2) attr_1_28_2 nat(2) attr_1_28_3
74 S	YSTEM
	ngt: interpreter
77	% actions for creation procedure: COUNTER.make creat_1_2926_1
	mod :
	alive_1, type_1, attr_1_2927_1, attr_1_2928_1, attr_1_1, attr_1_2_1, attr_1_0_1, attr_1_15_1, attr_1_16_1, attr_1_20_1, attr_1_22_1, attr_1_21_1, attr_1_24_1,
	attr_1_28_1

80

```
pre:
~alive_1 /\ alive_0
          eff:
             alive_1 ' /\ (type_1 ' = 1) /\
 83
    % postcondition
             (attr_1_2927_1' = 0) / (attr_1_2928_1' = 0) / (
 86
             true
 89
        creat_1_2926_2
          mod:
            alive_2, type_2, attr.1.2927.2, attr.1.2928.2, attr.1.1.2, attr.1.2.2, attr.1.2.2, attr.1.10.2, attr.1.15.2, attr.1.16.2, attr.1.20.2, attr.1.22.2, attr.1.21.2, attr.1.24.2,
 92
                    attr_1_28_2
          pre:
              alive_2 / \ alive_1
          eff:
 95
             alive_2 ' /\ (type_2 ' = 1) /\
    % postcondition

8 (attr_1_2927_2 ' = 0) /\

(attr_1_2928_2 ' = 0) /\
 98
             true
101
        creat_1_2926_3
104
         mod:
             alive_3 , type_3 , attr_1_2927_3 , attr_1_2928_3 , attr_1_1_3 , attr_1_2_3 , attr_1_10_3 , attr_1_15_3 , attr_1_16_3 , attr_1_20_3 , attr_1_22_3 , attr_1_21_3 , attr_1_24_3 , attr_1_28_3
          107
          eff:
             alive_3 ' /\ (type_3 ' = 1) /\
110% postcondition
             (attr_1_2927_3' = 0) / (attr_1_2928_3' = 0) / (
113
             true
116
      % actions for routine: COUNTER.make
       rout_1_2926_1
         mod:
             attr_1_2927_1 , attr_1_2928_1 , attr_1_1 , attr_1_2_1 , attr_1_10_1 , attr_1_15_1 , attr_1_16_1 , attr_1_20_1 , attr_1_22_1 , attr_1_21_1 , attr_1_24_1 , attr_1_28_1
119
           pre:
             alive_1 /\ (type_1 = 1)
122
           eff:
             % postcondition
                (attr_1_2927_1' = 0) / (attr_1_2928_1' = 0) / (
125
             true
/\
128% transitions
             true
131
       % actions for routine: COUNTER.make
        rout_1_2926_2
134
         mod :
             attr_1_2927_2 , attr_1_2928_2 , attr_1_12 , attr_1_2_2 , attr_1_10_2 , attr_1_15_2 , attr_1_16_2 , attr_1_20_2 , attr_1_22_2 , attr_1_21_2 , attr_1_24_2 , attr_1_28_2
          pre:
137
             alive_2 /\ (type_2 = 1)
          eff:
             % postcondition
                (attr_1_2927_2' = 0) / (attr_1_2928_2' = 0) / (
140
             true
143 /\
% transitions
             true
146
       \% actions for routine: COUNTER.make
149
       rout_1_2926_3
          mod :
                  r_1_2927_3, attr_1_2928_3, attr_1_1_3, attr_1_2_3, attr_1_10_3, attr_1_15_3, attr_1_16_3, attr_1_20_3, attr_1_22_3, attr_1_21_3, attr_1_24_3, attr_1_28_3
             attr_1_2927_3 ,
152
          pre:
              alive_3 /\ (type_3 = 1)
           eff:
155
             % postcondition
                (attr_1_2927_3' = 0) / (attr_1_2928_3' = 0) / (
158
             true
 % transitions
```

```
161 true
     % actions for routine: COUNTER.increase_i
164
       rout_1_2929_1
         mod:
             attr_1_2927_1 , attr_1_2928_1 , attr_1_1 , attr_1_2_1 , attr_1_10_1 , attr_1_15_1 ,
attr_1_16_1 , attr_1_20_1 , attr_1_22_1 , attr_1_21_1 , attr_1_24_1 , attr_1_28_1
167
          pre:
             alive_1 /\ (type_1 = 1)
170
          eff:
             % postcondition
             (attr_1_2927_1 ' = attr_1_2927_1 + 1) /\true
173
    % transitions
176
           true
179
      % actions for routine: COUNTER.increase_i rout_1_2929_2
         \operatorname{mod}:
            attr.1.2927.2 , attr.1.2928.2 , attr.1.1.2 , attr.1.2.2 , attr.1.10.2 , attr.1.15.2 , attr.1.16.2 , attr.1.20.2 , attr.1.22.2 , attr.1.21.2 , attr.1.24.2 , attr.1.28.2
182
          pre:
             alive_2 /\ (type_2 = 1)
185
          eff:
            \% postcondition
                (attr_1_2927_2' = attr_1_2927_2 + 1) / 
188
             true
   % transitions
191
           true
     % actions for routine: COUNTER.increase_i
194
       rout_1_2929_3
         mod:
             attr_1_2927_3 , attr_1_2928_3 , attr_1_1_3 , attr_1_2_3 , attr_1_10_3 , attr_1_15_3 ,
attr_1_16_3 , attr_1_20_3 , attr_1_22_3 , attr_1_21_3 , attr_1_24_3 , attr_1_28_3
197
          pre:
             alive_3 /\ (type_3 = 1)
200
          eff:
            % postcondition
                (attr_1_2927_3' = attr_1_2927_3 + 1) / 
203
             true
    % transitions
206
            true
      % actions for routine: COUNTER.decrease_i
209
       rout_1_2930_1
          mod:
            attr_1_2927_1 , attr_1_2928_1 , attr_1_1 , attr_1_2_1 , attr_1_10_1 , attr_1_15_1 ,
attr_1_16_1 , attr_1_20_1 , attr_1_22_1 , attr_1_21_1 , attr_1_24_1 , attr_1_28_1
212
          pre:
             alive_1 /\ (type_1 = 1)
215
          eff:
            % postcondition
(attr_1_2927_1 ' = attr_1_2927_1 - 1) /\
218
             true
   % transitions
221
             true
224 % actions for routine: COUNTER.decrease_i
rout_1_2930_2
         \operatorname{mod}:
             attr_1_2927_2 , attr_1_2928_2 , attr_1_12 , attr_1_22 , attr_1_10_2 , attr_1_15_2 ,
attr_1_16_2 , attr_1_20_2 , attr_1_22_2 , attr_1_21_2 , attr_1_24_2 , attr_1_28_2
227
          pre:
             alive_2 /\ (type_2 = 1)
230
          eff:
             % postcondition
                (attr_1_2927_2' = attr_1_2927_2 - 1) / 
233
             true
    % transitions
236
             true
239
      % actions for routine: COUNTER.decrease_i
       rout_1_2930_3
         mod:
                  -1.2927.3 , attr.1.2928.3 , attr.1.1.3 , attr.1.2.3 , attr.1.10.3 , attr.1.15.3 , attr.1.16.3 , attr.1.20.3 , attr.1.22.3 , attr.1.21.3 , attr.1.24.3 , attr.1.28.3
242
             attr_1_2927_3 ,
```

```
pre:
alive_3 /\ (type_3 = 1)
245
          eff:
            % postcondition
               (attr_{1}_{2}927_{3}' = attr_{1}_{2}927_{3} - 1) / 
248
            true
   % transitions
251
            true
254 % actions for routine: COUNTER.increase_j
       rout_1_2931_1
        mod:
            attr_1_2927_1 , attr_1_2928_1 , attr_1_1 , attr_1_2_1 , attr_1_10_1 , attr_1_15_1 ,
attr_1_16_1 , attr_1_20_1 , attr_1_22_1 , attr_1_21_1 , attr_1_24_1 , attr_1_28_1
257
         pre:
            alive_1 /\ (type_1 = 1)
260
         eff:
           \% postcondition
              (attr_1_2928_1' = attr_1_2928_1 + 1) / 
            true
263
   % transitions
266
            true
269
     % actions for routine: COUNTER.increase_j
       rout_1_2931_2
        mod:
            attr_1_2927_2 , attr_1_2928_2 , attr_1_1_2 , attr_1_2_2 , attr_1_10_2 , attr_1_15_2 ,
attr_1_16_2 , attr_1_20_2 , attr_1_22_2 , attr_1_21_2 , attr_1_24_2 , attr_1_28_2
272
         pre:
            alive_2 /\ (type_2 = 1)
275
         eff:
           % postcondition
               (attr_1_2928_2' = attr_1_2928_2 + 1) / 
278
            true
   % transitions
281
            true
      % actions for routine: COUNTER.increase_j
284
       rout_1_2931_3
        mod :
287
           attr_1_2927_3 , attr_1_2928_3 , attr_1_1_3 , attr_1_2_3 , attr_1_10_3 , attr_1_15_3 ,
attr_1_16_3 , attr_1_20_3 , attr_1_22_3 , attr_1_21_3 , attr_1_24_3 , attr_1_28_3
         pre:
            alive_3 /\ (type_3 = 1)
290
          eff:
           % postcondition
               (attr_1_2928_3' = attr_1_2928_3 + 1) / 
293
            true
   % transitions
296
            true
     % actions for routine: COUNTER.decrease_j
299
       rout_1_2932_1
         \operatorname{mod}:
           attr.1.2927.1, attr.1.2928.1, attr.1.1.1, attr.1.2.1, attr.1.10.1, attr.1.15.1, attr.1.16.1, attr.1.20.1, attr.1.22.1, attr.1.21.1, attr.1.24.1, attr.1.28.1
302
         pre:
            alive_1 /\ (type_1 = 1)
305
          eff:
           % postcondition
(attr_1_2928_1 ' = attr_1_2928_1 - 1) /\
308
            true
   % transitions
311
          true
314 % actions for routine: COUNTER.decrease_j
       rout_1_2932_2
         mod:
            attr_1_2927_2 , attr_1_2928_2 , attr_1_1_2 , attr_1_2_2 , attr_1_10_2 , attr_1_15_2 ,
attr_1_16_2 , attr_1_20_2 , attr_1_22_2 , attr_1_21_2 , attr_1_24_2 , attr_1_28_2
317
         pre:
            alive_2 /\ (type_2 = 1)
320
          eff:
           % postcondition
            (attr_1_2928_2^{2}) = attr_1_2928_2^{2} - 1) / true
323
 /\
% transitions
```

```
326
     true
       % actions for routine: COUNTER.decrease_j
329
        rout_1_2932_3
          mod:
              attr_1_2927_3 , attr_1_2928_3 , attr_1_13 , attr_1_23 , attr_1_10_3 , attr_1_15_3 , attr_1_16_3 , attr_1_20_3 , attr_1_22_3 , attr_1_21_3 , attr_1_24_3 , attr_1_28_3
332
           pre:
              alive_3 /\ (type_3 = 1)
335
           eff:
              % postcondition
              (attr_1_2928_3 ' = attr_1_2928_3 - 1) /\
true
338
    % transitions
341
            true
344
       % actions for routine: COUNTER.foo
        rout_1_2933_1
          \operatorname{mod}:
              attr.1.2927.1, attr.1.2928.1, attr.1.1.1, attr.1.2.1, attr.1.10.1, attr.1.15.1, attr.1.16.1, attr.1.20.1, attr.1.22.1, attr.1.21.1, attr.1.24.1, attr.1.28.1
347
           pre:
              alive_1 /\ (type_1 = 1) /\
(attr_1_2927_1 = attr_1_2928_1 - 2) /\
(attr_1_2927_1 > 0) /\
350
              true
353
           eff:
                       true
356
       \% actions for routine: COUNTER.foo
       rout_1_2933_2
359
           \operatorname{mod} :
              attr.1.2927.2 , attr.1.2928.2 , attr.1.1.2 , attr.1.2.2 , attr.1.10.2 , attr.1.15.2 ,
attr.1.16.2 , attr.1.20.2 , attr.1.22.2 , attr.1.21.2 , attr.1.24.2 , attr.1.28.2
362
           pre:
              alive_2 /\ (type_2 = 1) /\
(attr_1_2927_2 = attr_1_2928_2 - 2) /\
(attr_1_2927_2 > 0) /\
365
              true
368
           eff:
                       true
371
       % actions for routine: COUNTER.foo
        rout_1_2933_3
374
          mod:
              attr.1.2927.3 , attr.1.2928.3 , attr.1.1.3 , attr.1.2.3 , attr.1.10.3 , attr.1.15.3 ,
attr.1.16.3 , attr.1.20.3 , attr.1.22.3 , attr.1.21.3 , attr.1.24.3 , attr.1.28.3
           pre:
              alive_3 /\ (type_3 = 1) /\
(attr_1_2927_3 = attr_1_2928_3 - 2) /\
(attr_1_2927_3 > 0) /\
377
380
              true
           eff:
383
                      true
       % actions for routine: COUNTER.copy rout_1_11_1
386
          \operatorname{mod}:
              attr.1.2927.1, attr.1.2928.1, attr.1.1.1, attr.1.2.1, attr.1.10.1, attr.1.15.1, attr.1.16.1, attr.1.20.1, attr.1.22.1, attr.1.21.1, attr.1.24.1, attr.1.28.1
389
           pre:
              alive_1 /\ (type_1 = 1) /\ (arg_todo <> 0) /\ true /\% unsupported expression
392
              true
395
           eff:
              % postcondition
398
              true /\% unsupported expression
              true
401% transitions
              true
404
       % actions for routine: COUNTER.copy
       rout_1_11_2
407 mod :
```

```
attr.1.2927.2, attr.1.2928.2, attr.1.1.2, attr.1.2.2, attr.1.10.2, attr.1.15.2, attr.1.16.2, attr.1.20.2, attr.1.22.2, attr.1.21.2, attr.1.24.2, attr.1.28.2
           pre:
              alive_2 /\ (type_2 = 1) /\ (arg_todo <> 0) /\ true /\% unsupported expression
410
413
              true
           eff:
             % postcondition
true /\% unsupported expression
416
              true
419
    /\
% transitions
              true
422
       % actions for routine: COUNTER.copy
425
        rout_1_11_3
          mod:
              attr_1_2927_3 , attr_1_2928_3 , attr_1_13 , attr_1_23 , attr_1_10_3 , attr_1_15_3 , 
attr_1_16_3 , attr_1_20_3 , attr_1_22_3 , attr_1_21_3 , attr_1_24_3 , attr_1_28_3
428
           pre:
             alive_3 /\ (type_3 = 1) /\ (arg_todo <> 0) /\ true /\% unsupported expression
431
              true
           eff•
434
             % postcondition
              true /\% unsupported expression
437
              true
    %
        transitions
440
              true
       % actions for routine: COUNTER.standard_copy
443
        rout_1_12_1
          \operatorname{mod}:
              attr_1_2927_1 , attr_1_2928_1 , attr_1_1 , attr_1_2_1 , attr_1_10_1 , attr_1_15_1 ,
attr_1_16_1 , attr_1_20_1 , attr_1_22_1 , attr_1_21_1 , attr_1_24_1 , attr_1_28_1
446
           pre
             alive_1 /\ (type_1 = 1) /\ (arg_todo <> 0) /\ true /\% unsupported expression
449
              true
452
           eff:
              % postcondition
455
              true /\% unsupported expression
              true
458% transitions
              true
461
       % actions for routine: COUNTER.standard_copy
        rout_1_12_2
464
          mod :
              attr_1_2927_2 , attr_1_2928_2 , attr_1_12 , attr_1_2_2 , attr_1_10_2 , attr_1_15_2 ,
attr_1_16_2 , attr_1_20_2 , attr_1_22_2 , attr_1_21_2 , attr_1_24_2 , attr_1_28_2
           pre:
467
             alive_2 /\ (type_2 = 1) /\
              (arg_todo <> 0) / (true / \% unsupported expression)
470
              true
           eff:
473
             % postcondition
              true /\% unsupported expression
              true
476 /\
% transitions
479
       \% actions for routine: COUNTER.standard_copy
482
       rout_1_12_3
          mod :
              attr_1_2927_3 , attr_1_2928_3 , attr_1_1_3 , attr_1_2_3 , attr_1_10_3 , attr_1_15_3 ,
attr_1_16_3 , attr_1_20_3 , attr_1_22_3 , attr_1_21_3 , attr_1_24_3 , attr_1_28_3
485
           pre:
              alive_3 /\ (type_3 = 1) /\
              (\text{arg_todo } <> 0) / (
true / \% unsupported expression
488
              true
```

491

eff:

```
% postcondition
             true /\% unsupported expression
494
             true
    % transitions
497
             true
500 % actions for routine: COUNTER.deep_copy
rout_1_18_1
          mod:
503
             attr.1.2927.1, attr.1.2928.1, attr.1.1.1, attr.1.2.1, attr.1.10.1, attr.1.15.1, attr.1.16.1, attr.1.20.1, attr.1.22.1, attr.1.21.1, attr.1.24.1, attr.1.28.1
          pre:
             alive_1 /\ (type_1 = 1) /\ (arg_todo <> 0) /\
506
             true
509
           eff:
             % postcondition
             true /\% unsupported expression
512
             true
    % transitions
515
             true
      % actions for routine: COUNTER. deep_copy
518
       \operatorname{rout\_1\_18\_2}
          mod:
             attr.1.2927.2 , attr.1.2928.2 , attr.1.1.2 , attr.1.2.2 , attr.1.10.2 , attr.1.15.2 ,
attr.1.16.2 , attr.1.20.2 , attr.1.22.2 , attr.1.21.2 , attr.1.24.2 , attr.1.28.2
521
          pre:
            alive_2 /\ (type_2 = 1) /\ (arg_todo \ll 0) /\
524
             true
527
           eff:
             % postcondition
true /\% unsupported expression
530
             true
   /\
% transitions
533
            true
536
      % actions for routine: COUNTER.deep_copy
       rout_1_18_3
         mod:
             attr_1_2927_3 , attr_1_2928_3 , attr_1_1_3 , attr_1_2_3 , attr_1_10_3 , attr_1_15_3 ,
attr_1_16_3 , attr_1_20_3 , attr_1_22_3 , attr_1_21_3 , attr_1_24_3 , attr_1_28_3
539
          pre:
             alive_3 /\ (type_3 = 1) /\ (arg_todo \ll 0) /\
542
             true
545
          eff:
             % postcondition
             true /\% unsupported expression
548
             true
    % transitions
551
             true
      % actions for routine: COUNTER.print
554
        rout_1_23_1
          mod:
            attr_1_2927_1 , attr_1_2928_1 , attr_1_1_ , attr_1_2_1 , attr_1_10_1 , attr_1_15_1 ,
attr_1_16_1 , attr_1_20_1 , attr_1_22_1 , attr_1_21_1 , attr_1_24_1 , attr_1_28_1
557
          pre:
          alive_1 /\ (type_1 = 1) eff:
560
                     true
563
       \% actions for routine: COUNTER.print
       rout_1_23_2
566
          mod :
                   -1_2927_2 , attr_1_2928_2 , attr_1_1_2 , attr_1_2_2 , attr_1_10_2 , attr_1_15_2 , attr_1_16_2 , attr_1_20_2 , attr_1_22_2 , attr_1_21_2 , attr_1_24_2 , attr_1_28_2
             attr_1_2927_2 ,
          pre:
569
          alive_2 /\ (type_2 = 1) eff:
                      true
572
```

```
% actions for routine: COUNTER.print
rout_1_23_3
575
                    \operatorname{mod}:
                          attr_1_2927_3, attr_1_2928_3, attr_1_1_3, attr_1_2_3, attr_1_10_3, attr_1_15_3,
attr_1_16_3, attr_1_20_3, attr_1_22_3, attr_1_21_3, attr_1_24_3, attr_1_28_3
578
                    pre:
                           alive_3 /\ (type_3 = 1)
                     eff:
581
                                          true
584
            % actions for routine: COUNTER.default_rescue
               rout_1_26_1
                   mod:
                            \begin{array}{c} attr.1.2927.1 \;,\;\; attr.1.2928.1 \;,\;\; attr.1.1.1 \;,\;\; attr.1.2.1 \;,\;\; attr.1.10.1 \;,\;\; attr.1.15.1 \;,\;\; attr.1.16.1 \;,\;\; attr.1.20.1 \;,\;\; attr.1.22.1 \;,\;\; attr.1.21.1 \;,\;\; attr.1.24.1 \;,\;\; attr.1.28.1 \;,\;\; attr.1.24.1 \;,\;\; attr.1.28.1 \;,\;\; attr.1.24.1 \;
587
                     pre:
                           alive_1 /\ (type_1 = 1)
590
                     eff:
                                           true
593
              \% actions for routine: COUNTER.default_rescue
               rout_1_26_2
596
                   \operatorname{mod}:
                          attr_1_2927_2 , attr_1_2928_2 , attr_1_1_2 , attr_1_2_2 , attr_1_10_2 , attr_1_15_2 , 
attr_1_16_2 , attr_1_20_2 , attr_1_22_2 , attr_1_21_2 , attr_1_24_2 , attr_1_28_2
                     pre:
599
                           alive_2 /\ (type_2 = 1)
                     eff:
                                           true
602
              \% actions for routine: COUNTER.default_rescue
605
              rout_1_26_3
                   mod:
                                        .1.2927.3 , attr.1.2928.3 , attr.1.1.3 , attr.1.2.3 , attr.1.10.3 , attr.1.15.3 , attr.1.16.3 , attr.1.20.3 , attr.1.22.3 , attr.1.21.3 , attr.1.24.3 , attr.1.28.3
                           attr_1_2927_3 ,
608
                     pre:
                    alive_3 /\ (type_3 = 1) eff:
611
                                          true
614 % actions for routine: COUNTER.do_nothing
rout_1_27_1
                   mod:
617
                           attr.1.2927.1, attr.1.2928.1, attr.1.1.1, attr.1.2.1, attr.1.10.1, attr.1.15.1,
attr.1.16.1, attr.1.20.1, attr.1.22.1, attr.1.21.1, attr.1.24.1, attr.1.28.1
                     pre:
                            alive_1 /\ (type_1 = 1)
                     eff:
620
                                            true
623
              \% actions for routine: COUNTER.do_nothing
               rout_1_27_2
626
                   mod:
                           attr_1_2927_2 , attr_1_2928_2 , attr_1_1_2 , attr_1_2_2 , attr_1_10_2 , attr_1_15_2 ,
attr_1_16_2 , attr_1_20_2 , attr_1_22_2 , attr_1_21_2 , attr_1_24_2 , attr_1_28_2
                     pre:
629
                           alive_2 /\ (type_2 = 1)
                     eff:
                                            true
632
              \% actions for routine: COUNTER.do_nothing
635
              rout_1_27_3
                    mod:
                          attr_1_2927_3 , attr_1_2928_3 , attr_1_1_3 , attr_1_2_3 , attr_1_10_3 , attr_1_15_3 ,
attr_1_16_3 , attr_1_20_3 , attr_1_22_3 , attr_1_21_3 , attr_1_24_3 , attr_1_28_3
                    alive_3 /\ (type_3 = 1) eff:
638
641
                                            true
644
        ENVIRONMENT
647 INITIALLY
      alive_0 /\ (type_0 = 0) /\ ~alive_1 /\ ~alive_2 /\ ~alive_3 GOAL
650 (alive_1 /\ (type_1 = 1) /\
attr_1_2927_1 > 0))) \/
(alive_2 /\ (type_2 = 1) /\
attr_1_2927_2 > 0))) \/
                                                                                                                          ((true / (attr_1_2927_1 = attr_1_2928_1 - 2)) / (
                                                                                                                          ((true / (attr_1_2927_2 = attr_1_2928_2 - 2)) / (
```

(alive_3 /\ (type_3 = 1) /\ ((true /\ (attr_1_2927_3 = attr_1_2928_3 - 2)) /\ (attr_1_2927_3 > 0)))

A.6 Execution Paths of COUNTER.foo

- Problem 1
 - Step 1: create COUNTER.make (1)
 - Step 2: COUNTER.increase_i (1)
 - Step 3: COUNTER.print (1)
 - Step 4: COUNTER.default_rescue (1)
 - Step 5: COUNTER.print (1)
 - Step 6: COUNTER.print (1)
 - Step 7: COUNTER.default_rescue (1)
 - Step 8: COUNTER.print (1)
 - Step 9: COUNTER.default_rescue (1)
 - Step 10: COUNTER.do_nothing (1)
 - Step 11: COUNTER.print (1)
- Problem 2
 - Step 1: create COUNTER.make (1)
 - Step 2: COUNTER.print (1)
 - Step 3: COUNTER.default_rescue (1)
 - Step 4: COUNTER.do_nothing (1)
 - Step 5: COUNTER.default_rescue (1)
 - Step 6: COUNTER.print (1)
 - Step 7: COUNTER.do_nothing (1)
 - Step 8: COUNTER.do_nothing (1)
 - Step 9: COUNTER.increase_i (1)
 - Step 10: COUNTER.make (1)
 - Step 11: COUNTER.do_nothing (1)
- Problem 3
 - Step 1: create COUNTER.make (1)
 - Step 2: COUNTER.do_nothing (1)
 - Step 3: COUNTER.increase_j (1)
 - Step 4: COUNTER.default_rescue (1)
 - Step 5: COUNTER.increase_i (1)
 - Step 6: COUNTER.print (1)
 - Step 7: COUNTER.default_rescue (1)
 - Step 8: COUNTER.print (1)

- Step 9: COUNTER.do_nothing (1)
- Step 10: COUNTER.do_nothing (1)
- Step 11: COUNTER.default_rescue (1)
- Problem 4
 - Step 1: create COUNTER.make (1)
 - Step 2: COUNTER.default_rescue (1)
 - Step 3: COUNTER.increase_j (1)
 - Step 4: COUNTER.print (1)
 - Step 5: COUNTER.do_nothing (1)
 - Step 6: COUNTER.do_nothing (1)
 - Step 7: COUNTER.print (1)
 - Step 8: COUNTER.do_nothing (1)
 - Step 9: COUNTER.print (1)
 - Step 10: COUNTER.print (1)
 - Step 11: COUNTER.do_nothing (1)
- Problem 5
 - Step 1: create COUNTER.make (1)
 - Step 2: COUNTER.make (1)
 - Step 3: COUNTER.make (1)
 - Step 4: COUNTER.make (1)
 - Step 5: COUNTER.make (1)
 - Step 6: COUNTER.make (1)
 - Step 7: COUNTER.make (1)
 - Step 8: COUNTER.make (1)
 - Step 9: COUNTER.make (1)
 - Step 10: COUNTER.make (1)
 - Step 11: COUNTER.make (1)
- Problem 6
 - Step 1: create COUNTER.make (1)
 - Step 2: COUNTER.increase_j (1)
 - Step 3: COUNTER.increase_j (1)
 - Step 4: COUNTER.do_nothing (1)
 - Step 5: COUNTER.print (1)
 - Step 6: COUNTER.do_nothing (1)
 - Step 7: COUNTER.increase_i (1)
 - Step 8: COUNTER.increase_j (1)

Bibliography

- [Aic01] B. Aichernig. Systematic Black-Box Testing of Computer-Based Systems through Formal Abstraction Techniques. PhD thesis, Institute for Software Technology, TU Graz, Austria, January 2001.
- [ARM03] K. Arnout, X. Rousselot, and B. Meyer. Test wizard: Automatic test case generation based on *Design by Contract*TM, draft report. Retrieved July 2003 from http://se.inf.ethz.ch/people/arnout/arnout_rousselot_meyer_ test_wizard.pdf, 2003.
- [Bec00] K. Beck. Extreme Programming, Das Manifest. Addison-Wesley, 2000.
- [Bez03] E. Bezault. Gobo Eiffel project. http://www.gobosoft.com/, 2003.
- [BKM02] C. Boyapati, S. Khurshid, and D. Marinov. Korat: automated testing based on Java predicates. *SIGSOFT Softw. Eng. Notes*, 27(4):123–133, 2002.
- [BMR95] A. Borgida, J. Mylopoulos, and R. Reiter. On the frame problem in procedure specifications. *Software Engineering*, 21(10):785–798, 1995.
- [Bry86] Randal E. Bryant. Graph-based algorithms for Boolean function manipulation. *IEEE Transactions on Computers*, C-35(8):677–691, August 1986.
- [CGGT97] A. Cimatti, F. Giunchiglia, E. Giunchiglia, and P. Traverso. Planning via model checking: A decision procedure for AR. In ECP, pages 130–142, 1997.
- [CGP99] E. M. Clarke, O. Grumberg, and D. A. Peled. Model Checking. MIT Press, Cambridge, MA, 1999.
- [Ciu04] I. Ciupa. Test Studio: An environment for automatic test generation based on *Design by Contract*TM. Master's thesis, Chair of Software Engineering, Eidgenössische Technische Hochschule Zürich, 2004.
- [Cla04] M. Clark. Pragmatic Project Automation, How to Build, Deploy, and Monitor Java Applications. The Pragmatic Programmers, 2004.
- [CPRT03] A. Cimatti, M. Pistore, M. Roveri, and P. Traverso. Weak, strong, and strong cyclic planning via symbolic model checking. Artificial Intelligence, 147(1-2):35–84, 2003.
- [DDH74] O.-J. Dahl, E. W. Dijkstra, and C. A. R. Hoare. Structured Programming. Number 8 in A.P.I.C. Studies in Data Processing. Academic Press, London, New York, sixth edition, 1974.
- [DHJ⁺01] M. B. Dwyer, J. Hatcliff, R. Joehanes, S. Laubach, C. S. Pasareanu, Robby, H. Zheng, and W. Visser. Tool-supported program abstraction for finite-state verification. In *International Conference on Software Engineering*, pages 177–187, 2001.

- [ECGN99] M. D. Ernst, J. Cockrell, W. G. Griswold, and D. Notkin. Dynamically discovering likely program invariants to support program evolution. In *International Conference* on Software Engineering, pages 213–224, 1999.
- [Flu04] B. Fluri. Reflection for Eiffel. Master's thesis, Chair of Software Engineering, Eidgenössische Technische Hochschule Zürich, 2004.
- [FN71] R. E. Fikes and N. J. Nilsson. Strips: A new approach to the application of theorem proving to problem solving. In *Proc. of the 2nd IJCAI*, pages 608–620, London, UK, 1971.
- [Gre04] N. Greber. Test Wizard: Automatic test generation based on *Design by Contract*TM. Master's thesis, Chair of Software Engineering, Eidgenössische Technische Hochschule Zürich, 2004.
- [Hol92] J. H. Holland. Adaptation in Natural and Artificial Systems: An Introductory Analysis with Applications to Biology, Control and Artificial Intelligence. MIT Press, 1992.
- [HT03] A. Hunt and D. Thomas. *Pragmatic Unit Testing in Java with JUnit*. The Pragmatic Programmers, 2003.
- [Ikr03] I. M. Ikram. Genetic Algorithm classes. http://eiffelzone.com/esd/gac/index. html, 2003.
- [Ise03] ISE Eiffel. http://www.eiffel.com, 2003.
- [Jac02] D. Jackson. Alloy: a lightweight object modelling notation. ACM Trans. Softw. Eng. Methodol., 11(2):256–290, 2002.
- [Jen03] R. M. Jensen. Efficient BDD-Based Planning for Non-Deterministic, Fault-Tolerant, and Adversarial Domains. PhD thesis, Carnegie Mellon University, June 2003.
- [Jen04] Eiffel to C++ terminology mapping. http://www.berenddeboer.net/eiffel/ archive/eiffel-cpp-map.html, 2004.
- [LBR00] G. T. Leavens, A. L. Baker, and C. Ruby. Preliminary design of JML: A behavioral interface specification language for Java. Technical Report 98-06i, 2000.
- [Mey92] Bertrand Meyer. *Eiffel: The Language*. Prentice Hall Object-Oriented Series. Prentice Hall, New York, London, Toronto, Sydney, Tokyo, Singapore, 1992.
- [Mey94] B. Meyer. Reusable Software: The Base Object-Oriented Component Libraries. Prentice Hall, 1994.
- [Mey97] B. Meyer. Object-Oriented Software Construction. Prentice Hall PTR, 2nd edition, 1997.
- [MK01] D. Marinov and S. Khurshid. TestEra: A novel framework for automated testing of Java programs. In Proc. 16th IEEE International Conference on Automated Software Engineering (ASE), pages 22–34, 2001.
- [Zel99] A. Zeller. Yesterday, my program worked. Today, It does not. Why? In ESEC / SIGSOFT FSE, pages 253–267, 1999.